

Located at the corners of West Charleston and Jones Blvd

6114 W. Charleston Blvd

Las Vegas, Nevada 89146

Store Front Phone 702 840-6693

We do Harm Reduction

• Harm reduction, or harm minimization, refers to a range of intentional practices and <u>public health</u> policies designed to lessen the negative social and/or physical consequences associated with various human behaviors, both legal and illegal. Harm reduction is used to decrease negative consequences of <u>recreational drug use</u> and <u>sexual activity</u> without requiring abstinence, recognizing that those unable or unwilling to stop can still make positive change to protect themselves and others

How?

- Taking Impact Exchange services to persons where they are at!
 - Physically
 - Emotionally
 - Drug(s) of choice
 - Needs
- Regardless of Gender, Age, Race, Orientation, Language, Appearance, Country of Origin, Smell, Housed or Out-n-About
- Five basic approaches to service(s) delivery

HOW - continued

- 1. Store front daily hours five days a week currently
- 2. Vending Machines seven in Clark Co; five in Reno; one in rural
 - Six more machines coming online in Washoe northern NV within 12 months
 - Six to eight machines coming online in Clark Co including rural areas
- 3. Outreach Static sites using same location place, time, day of week or month offering same types of products and services
- 4. Outreach Fluid site visitation dependent on movement of participants within community for delivery of same service as static (if possible testing?)
- 5. Mail delivery though out Nevada including Clark Co., Rural, Washoe Co., and Carson City

WHY?

- To interact with participants in a consistent manner that
 - Builds trust
 - Builds relationships
 - Builds support systems
 - Acts as a conduit to services
 - Allows for narrowcasting of messages and news
 - New services within community
 - News about drugs within the community bad, good, whatever
 - Allows awareness of hosting agencies: the type of agency, services offered, and staff that provide when utilizing vending

Why-continued

- Distribution of products that bring the participant back into contact with services of Impact Exchange approximately every week
 - 40 syringes might hold a participant for eight days maybe more or less
 - Vending offering the support if less or lack of mobility to reach store front or outreach
 - Outreach offers the third leg for participants requiring services sooner
- Distribution has an added component gives participant exposure to services and staff of <u>"hosting agency"</u> basic free advertising

Why - vending

- Vending machines
- don't -- Discriminate or Judge
- Allow ---
 - participant freedom of choice
 - participants to not engage in discussions about what they are seeking
 - "could I have the extra large, non lubricated, ribbed, black, single pack condoms and five extra packages of lubricant"?
 - "could I get two of the pregnancy test and condom kits"?
- offer privacy and access
 - without the cost of staff to engage with a person not seeking human contact

Structure - storefronts

- Three store fronts at Charleston and Jones
 - 6114 W. Charleston Blvd -- Storefront for participants to obtain
 - Supplies and SSP syringe disposal drop off
 - HIV testing/referral/information
 - Hepatitis testing/referral/information
 - Wound care referral to Trac-B Exchange Care and Education unit
 - Syringe and sharps processing and disposal
 - Test strips for individual participant drug testing
 - Drug testing of used syringes and actual products/containers
 - Narcan and Naloxone

Structure - storefronts

- Three store fronts at Charleston and Jones
 - 6108 W. Charleston Blvd -- Care n Education Unit
 - Hygiene education
 - Wound care Impact Exchange Nurse Practitioner
 - Access to care and pharmacy partners onsite
 - Additional drug testing site
 - 6106 W. Charleston Blvd Community Room
 - Participant meeting area
 - Group project / education area
 - Supplies of food, clothing, and other need items

Structure-warehouse

- Four warehouse units for supplies, product production, and vending program
 - SSP Syringe and sharps container supply for entire State of Nevada
 - Inventory of items to contain supplies for distribution plastic/paper bags; boxes; pouches; mailers; etc.
 - Vending machine repair and storage prior to location placement
 - Mailing and shipping service site/office
 - Transport services (Shipping and Delivery)
 - Staffing, meeting and space for Board as needed

Structure warehouse - continued

- Production of various kits to include but not limited to:
- Syringe kits (40 count);
- Firstaid (various types);
- Hygiene kits (from bare minimum to weekly item quantities);
- Drug testing kits
 - Simple single strip packets
 - Multi drug test strip packets
 - Total kit type multi drug test strip kits (strips, sterile water, testing caps (plastic), disposal packaging
- Narcan and Naloxone-(injection) kits for store front, outreach, vending
- Hormone injection kits
- Condom packaging for distribution through storefront, vending, outreach
- Other products pregnancy test kits, hydration and nutrition, services info

Who am I

- Rick R Reich
- Executive Director
- rick@tracbexchange.com
- 702 960 2909

Thank you for your time today



Opioid Misuse Prevention

in Clark County, NV

www.drugfreelasvegas.org

Presented by Ayla Babakitis, PACT Coalition Manager



PACT Coalition for Safe and Drug Free Communities

Mission: Empower Southern Nevada with the resources to prevent substance misuse for all ages and promote recovery through culturally competent advocacy, education, stigma reduction, support, and outreach.

01.

Neutral Convening Table

PACT Coalition works to strengthen communities by acting as a neutral convening table and bringing together key stakeholders and decision -makers to address emergent issues and bring about systemic change

02.

Education and Training

As a community agency, PACT provides education and outreach opportunities for the betterment of Clark County.

03

Pass-Through Agency

PACT also acts as a pass -through agency for large state and federal grants, administering sub-awards to local agencies to provide direct, evidence -based prevention programming.

The <u>more</u> effective the primary prevention strategies, the less need there are for secondary and tertiary prevention.

Primary Prevention

FIRST USE

The aim of primary prevention is to prevent use and abuse of alcohol, tobacco and other drugs before the behavior occurs.

- Establish resiliency in Youth through Protective Factors
- Reduce exposures to risk factors
- Changing the environment to reduce access

Secondary Prevention

MISUSE

The aim of secondary prevention is to reduce the impact of a problem that has already occurred.

- Diversion programs
- Supportive workplace recovery
- Trauma Informed Care

Tertiary Prevention

OVERDOSE/HARMS

The aim of tertiary prevention is to soften the impact of ongoing problems.

- Naloxone or Fentanyl Test Strips
- Good Samaritan Law
- Education on safer use practices

Source: https://nam.edu/primary-secondary-and-tertiary-prevention-of-substance-use-disorders-through-socioecological-strategies/

Opioid Misuse Prevention

Pain Management

Over utilizing opioids for pain management and no education/resources on alternatives.

Recommendation:

- Increase education on pain management alternatives
- Reduce prescribing rates

Medication Management

Ease of access to prescriptions from individuals in the households (not locked away and keeping unused medication for future use)

Recommendation:

- Promote Pill Take Back
 Day and educate on safe medication management practices
- Medication adherence monitoring

Self Medicating

Individual lack of education and coping skills that results in misuse.

Recommendation:

- Increase education on healthy coping mechanisms
- Reduce prescribing amounts

100 Cups of Coffee Project

What do you believe are barriers to people receiving or carrying Narcan?

- Lack of knowledge: On what the products are, where to obtain it (and for free), its importance, how to use it.
- Availability Issues: Hard to find it, lack of up to date resource lists, not easily accessible in each zipcode, not knowing where to obtain, hard to carry, not enough supplies.
- Stigma: Seen as enabling, afraid to interact with someone experiencing an overdose, not wanting to carry out of association with drug use, fear of judgement, fear of being tracked.

"People don't know enough about Good Samaritan Law and knowledge of distribution sites, people aren't aware of the level of the problem and believe "not in their community"."

"They are scared that they will get in trouble with law enforcement. Some may also be intimidated about carrying and administering the Narcan to someone."

100 Cups of Coffee Project

Now that more people are aware of and have access to harm reduction supplies such as Narcan and Fentanyl Test Strips, what are some factors contributing to overdose deaths not being dramatically reduced?

"Some don't care about using the HR supplies and also some don't care what is in their substances. They don't believe an overdose would happen to them."

- Lack of Concern: Not in a state of mind to use it, not thinking their drugs are laced, dont think it Il happen to them, more focused on the high than preventing overdose, using more drugs since they feels afe to get pulled out of an overdose
- 28 Lack of Knowledge: Not knowing supplies exist or where to get it, marketing isnt widespread, not aware of fentanyldanger
- Potency: Substances nowadays are stronger, "casual" users unaware of potency/dangers, there's no standard dose of Narcan, some people are seeking it intentionally or will still use since they bought the drug
- Accessibility: Users are not with sober people, people dont want to carry it on them (bulky), not easily accessible, people wont go out of their way to get it

100 Cups of Coffee Project

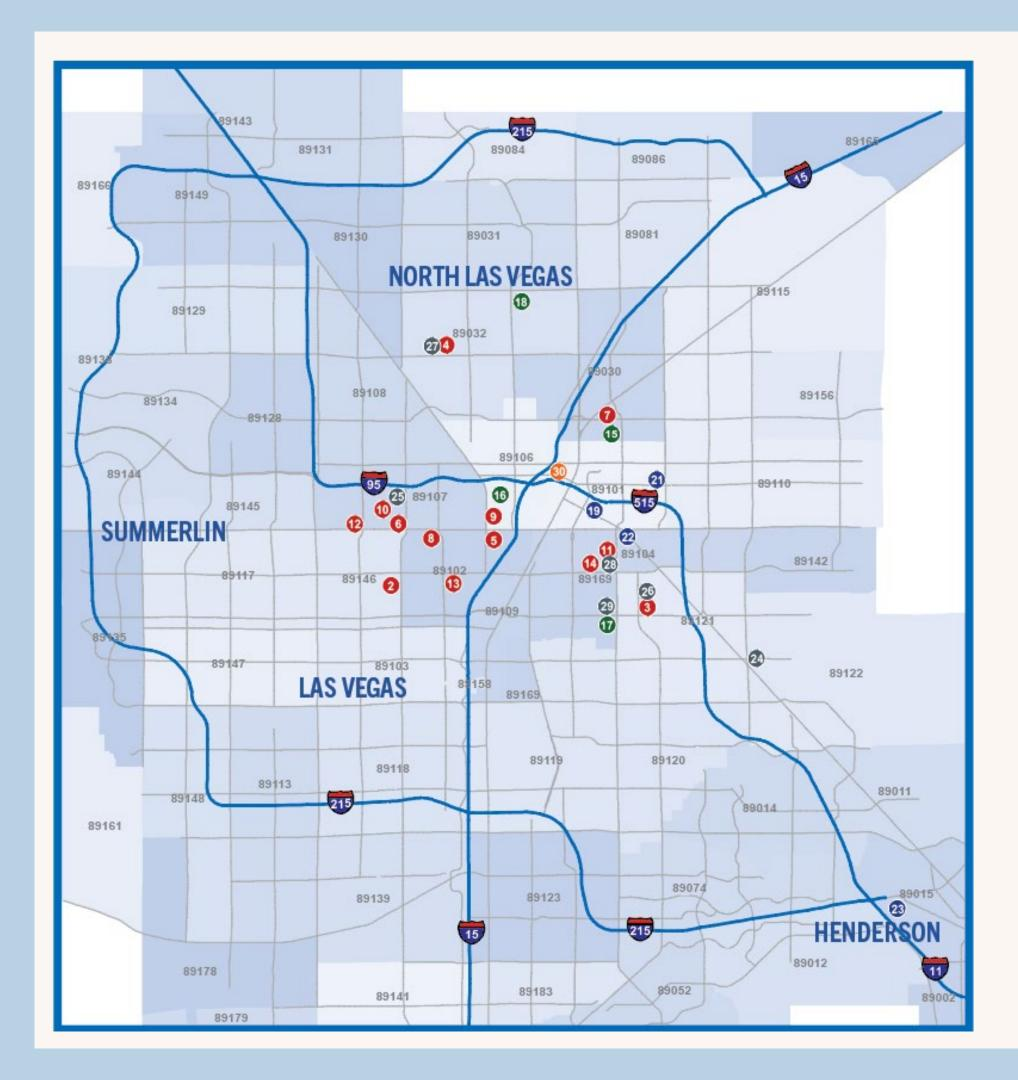
On a scale of 1 to 10, how important do you believe it is for communities to address and respond to the impact of Adverse Childhood Experiences (ACEs)?

people rated ACEs as the most important thing for communities to address.

92

Rated ACE's 8 or higher in importance for community to address

"Trauma plays a significant role in coping and can lead to using substances to ease pain and stress."



Harm Reduction Distribution Sites

*** Data collected as of March 2024 as part of the 2024 Comprehensive Community Prevention Plan

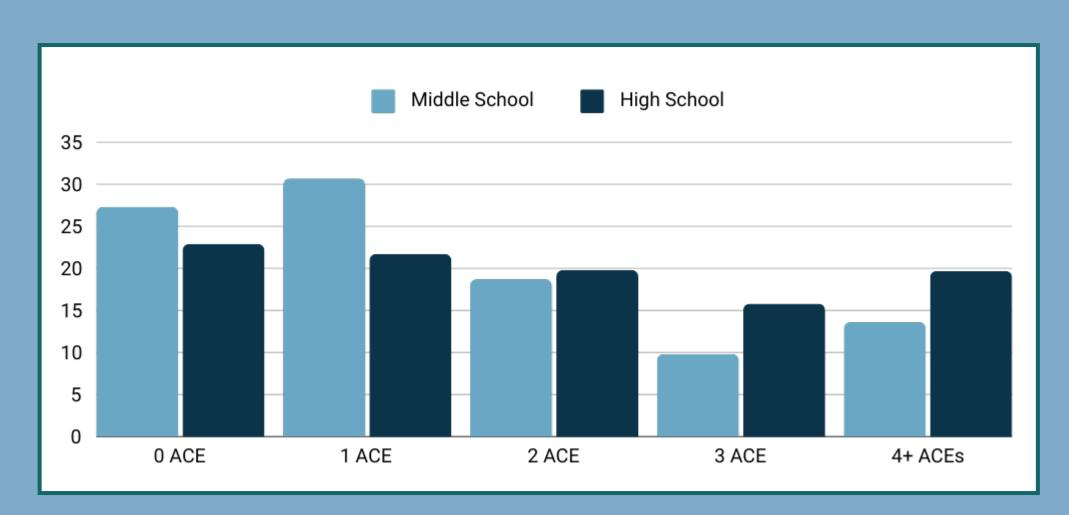






Adverse Childhood Experiences

Potentially traumatic events that can happen to children between the ages of 0 and 17. ACEs can have long-term effects on a person's health, well -being, and opportunities



*2023 Data

People with 1 or 2 ACEs are:

- 2x more likely to have serious financial problems
- 2.5xmore likely to smoke
- 2.6xmore likely to develop pulmonary disease
- 3x more likely to have serious job problems
- 3x more likely to use antidepressants
- 4x more likely to develop STDs

People with 4 or more ACEs are:

- 12xmore at risk for suicide
- 7x more likely to develop alcoholism
- 4x more likely to develop depression
- 2-4x higher risk of using alcoholor other drugs
- 2-4x more likely to begin substance use at a young age
- 2x higher rate of heart disease or lung cancer

Traumanformed Care

Adopting trauma - informed practices can potentially improve patient engagement, treatment adherence, and health outcomes, as well as provider and staff wellness.

Safety

Trustworthiness + Transparency

Peer Support

Collaboration

Empowerment

Humility+Responsiveness



Recommendations

01.

Increase distribution sites and community knowledge of supplies and how to use them.

02.

Increase prescription
education (alternatives,
disposal methods,
medication
mangement).

03.

Increase resiliency and coping mechanisms for mental and physical wellness to deter reliance on substances for pain relief.



Thank you very much!

Ayla Babakitis, PACT Coalition Manager ababakitis@drugfreelasvegas.org







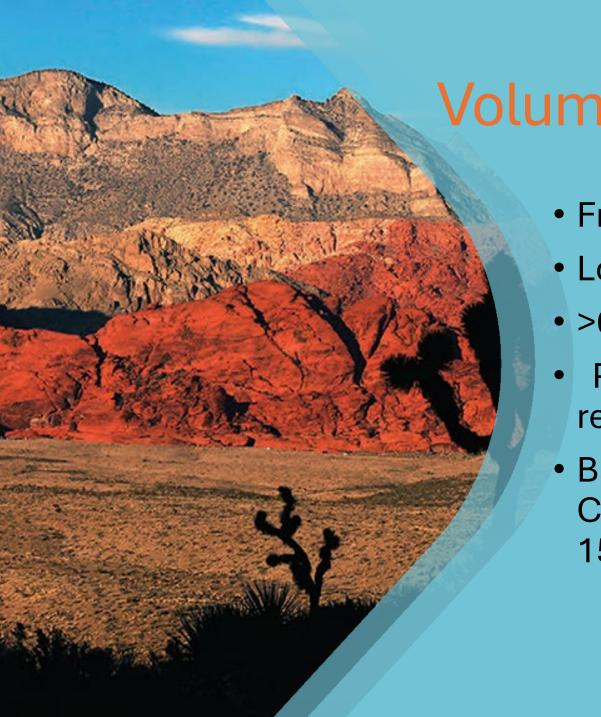
togetherforbetter

OPIOID DEATH REVIEW 09.19.2024

Melanie Rouse, Clark County Office of the Coroner / Medical Examiner
Brandon Delise, Southern Nevada Health District

Assembly Bill 132

- After reviewing data pursuant to subsection 2, the Task Force may elect to conduct:
- (a)A systemic review of opioid overdose fatalities occurring on or after October 1, 2023, as necessary to determine the responsiveness of community services; or
- (b)A review of opioid overdose fatalities in the zip codes of Clark County with the highest numbers of opioid overdose fatalities.



Volume of Cases Summary

• From October 1, 2023 to August 1, 2024

Looking at closed cases only

>600 opiate related fatalities

 Performance of an in-depth review requires us to narrow the scope

 Based on the categories agreed upon by CCOCME and SNHD a thorough review of 15 cases was completed

Review

Category #1: ZIP
Codes With
Highest Crude
Opioid Overdose
Death Rates

Top Resident ZIP Codes with the Highest Crude Opioid Overdose Death Rate per 100,000 Clark County Residents, 10/2023-08/2024

ZIP	Count of Deaths	Population	Rate per 100,000
89101	32	41479	77.147
89104	21	36516	57.509
89106	12	30811	38.947
89119	15	47594	31.517
89121	19	67609	28.103
89103	12	45170	26.566
89011	11	41693	26.383
89123	13	58026	22.404
89115	13	73305	17.734

Category #2: Groups with a 50% or Greater Increase in Deaths: Oct 2023 - Aug 2024 vs. Oct 2022 - Aug 2023.

Drug Overdose Death Comparisons

				Fentanyl		Meth + Fentanyl			
Date 10	0/2023-08/2024	All Opioid 10/2022-08/2023	% Change	10/2023-08/2024	10/2022-08/2023	% Change	10/2023-08/2024	10/2022-08/2023	% Change
Age	.0/2023-00/2024	10/2022-00/2023	70 Change	10/2025-00/2024	10/2022-00/2023	70 Change	10/2023-00/2024	10/2022-00/2023	70 Change
Under 1 year	0	-	-	0	_	_	0	0	0
1 to 4 years	_	_	_	-	_	_	0	0	0
5 to 9 years	_	0	_	_	0	_	0	0	0
10 to 14 years	0	0	0	0	0	0	0	0	0
15 to 19 years	-	6	-	-	-	-	-	-	-
20 to 24 years	11	19	-42.11	9	18	-50	_	5	_
25 to 29 years	45	33	36.36	41	33	24.24	21	12	75
30 to 34 years	74	50	48	71	40	77.5	38	16	137.50
35 to 39 years	49	62	-20.97	47	48	-2.08	32	27	18.52
40 to 44 years	43	39	10.26	37	32	15.63	21	11	90.91
45 to 49 years	36	36	0	33	22	50	16	14	14.29
50 to 54 years	36	30	20	28	23	21.74	16	17	-5.88
55 to 59 years	25	23	8.70	20	16	25	8	6	33.33
60 to 64 years	25	25	0	15	14	7.14	10	9	11.11
65 to 69 years	19	24	-20.83	14	14	0	-	6	-
70 to 74 years	5	5	0	-	-	-	-	-	-
75 to 79 years	-	-	-	-	-	-	0	0	0
80 to 84 years	-	-	-	0	-	-	0	0	0
85 years and over	0	0	0	0	0	0	0	0	0
Race									
Hispanic	90	78	15.38	84	67	25.37	38	30	26.67
Black	67	51	31.37	62	42	47.62	30	18	66.67
AI/AN	<u>-</u>	-	-	-	-	-	-	-	-
Asian/PI	7	-	-	6	-	-	-	-	-
White/Caucasian	192	214	-10.28	151	148	2.03	90	69	30.43
Other Multi-racial	5 11	- 7	- 57.14	- 10	- 6	- 66.67	-	-	-
Gender	11	/	57.14	10	O	00.07	-	-	-
Female	101	100	1.00	81	62	30.65	44	26	69.23
Male	275	260	5.77	240	210	14.29	127	99	28.28

Legend	
	>=50% Decrease
	50-100% Increase
	>=100% Increase

Category #3: Emerging Drug-Related Fatalities

Smoking Fentanyl:

Drug and Alcohol Dependence: Transition from injecting opioids to smoking fentanyl in San Francisco, California

Human Organization: Fentanyl smoking in San Francisco: Early signs of a new connoisseurship

National Library of Medicine: Changes in injecting versus smoking heroin, fentanyl, and methamphetamine among people who inject drugs in San Diego, California, 2020 to 2023

MMWR: Routes of Drug Use Among Drug Overdose Deaths — United States, 2020–2022

Novel Substances:

- Drug overdose deaths involving xylazine among Clark County residents have <u>risen from 1 death in</u> 2020 to 5 deaths in 2024.
- Drug overdose deaths involving carfentanil among Clark County residents have <u>risen from 0 deaths</u> in 2020 to 10 deaths in 2024.

Categories Of Cases Reviewed

Category #1: ZIP
Codes with the
Highest Crude
Opioid Overdose
Death Rates

ZIP Codes

- •89101
- •89104
- •89106
- •89119
- •89121
- •89103
- •89011
- •89123
- •89115

Category #2:
Groups with
Marked Increase in
Deaths

- Fentanyl Deaths
- 30-34-Year-olds
- 45-49-Year-olds
- Meth & Fentanyl Deaths
- 30-34-Year-olds
- 40-44-Year-olds

Category #3: Emerging Drug-Related Fatalities

- Smoking Fentanyl
- Novel Substances

CDC: Social Determinant of Health



Categories for Data Calculation

- Hx recurrent hospitalizations
- Hospitalizations with c/o pain
- Hospitalizations w/o UDS
- Issuance of Narcotics w/o drug screen
- Hx past OD
- Hx of Receiving Narcan
- Hx Mental Illness
- L2K hold
- Hx of arrests, jail, incarceration

- Hx of outpatient treatment
- Hx of inpatient treatment
- Hx of admission to substance abuse
- Hx ETOH use
- Hx of smoking/vape
- Hx job loss
- Hx unemployment
- Hx of being unhoused
- Hx of lacking permanent housing
- PMP

	Percentage with Risk				
	Factor		Percentage with Risk	Percentage with Risk	
	Methamphetamine	Percentage with Risk	Factor Smoking	Factor Novel	Total Percentages
	and Fentanyl	Factor Fentanyl	Fentanyl	Substances	Across all Groups
Hx recurrent hospitalizations	50.0%	100.0%	66.7%	66.7%	66.7%
Hospitalizations with c/o pain	83.3%	100.0%	66.7%	33.3%	73.3%
Hospitalizations w/o UDS	66.7%	66.7%	66.7%	33.3%	60.0%
Issuance of Narcotics w/o drug screen	66.7%	33.3%	33.3%	33.3%	46.7%
Hx past OD	50.0%	33.3%	66.7%	33.3%	46.7%
Hx of Receiving Narcan	50.0%	33.3%	66.7%	33.3%	46.7%
Hx Mental Illness	83.3%	100.0%	66.7%	0.0%	66.7%
L2K hold	33.3%	33.3%	66.7%	0.0%	33.3%
Hx of outpatient treatment	50.0%	33.3%	66.7%	33.3%	46.7%
Hx of inpatient treatment	16.7%	33.3%	66.7%	0.0%	26.7%
Hx of arrests, jail, incarceration	50.0%	66.7%	33.3%	0.0%	40.0%
Hx of admission to substance abuse	83.3%	100.0%	100.0%	100.0%	93.3%
Hx ETOH use	16.7%	33.3%	66.7%	66.7%	40.0%
Hx of smoking/vape	50.0%	33.3%	66.7%	33.3%	46.7%
Hx job loss	16.7%	33.3%	33.3%	0.0%	20.0%
Hx unemployment	83.3%	66.7%	100.0%	66.7%	80.0%
Hx of being unhoused	50.0%	33.3%	66.7%	66.7%	53.3%
Hx of lacking permanent housing	66.7%	33.3%	66.7%	66.7%	60.0%
PMP	83.3%	66.7%	100.0%	66.7%	80.0%



- "Smoking the French Oil"
 - Average and Above Average PMP reports
 - Noted 2 year limitation on PMP
 - Positive UDS screens
 - Lack of UDS screens
 - Admission to Drug Abuse
 - Unemployment
 - Hospitalizations with c/o pain



Additional Factors for Consideration

- Heat Related Fatalities and Drug Deaths
- Study by PHD candidates and ME
 - Liam J. Johnson, Katherine Gaddis, Lisa Gavin

Why is this Relevant?

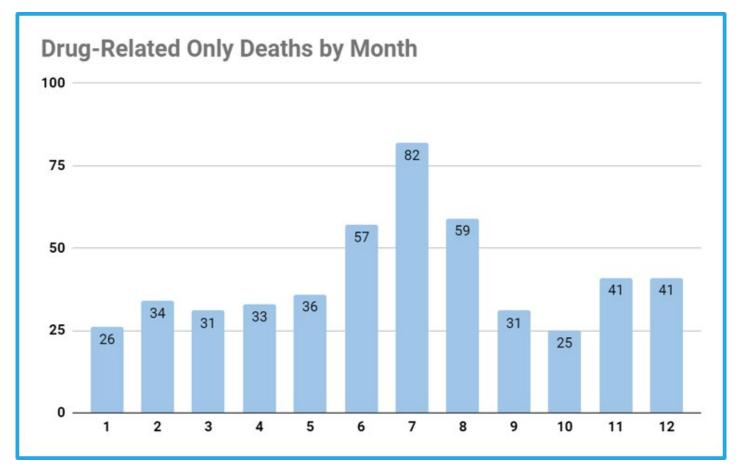
- Thermoregulation
 - Stimulants impact the ability to thermoregulate
 - Causes hyperthermia

Environmental Exposures and Drug-Related Deaths



Drug Category	Heat	Cold	Unknown
Cocaine	7	0	0
Fentanyl	1	0	0
Methamphetamine	204	7	1
Methamphetamine and Cocaine	3	0	0
Methamphetamine and Fentanyl	1	0	0
Fentanyl and Cocaine	0	0	0
Methamphetamine, Fenta nyl, and Cocaine	1	0	0
Other Drugs	0	0	0
Total		225	

Drug Related Deaths by Month



Drug Category	Totals
Methamphetamine Only	335
Fentanyl Only	9
Cocaine Only	41
Methamphetamine and Fentanyl	38
Methamphetamine and Cocaine	12
Fentanyl and Cocaine	1
All Drugs	1
Other Drugs Only	59
Total	496

References

Clark County Office of the Coroner/Medical Examiner. (n.d.).
 Moon client. Moon Client. https://clark.vertiq.us/

• Johnson, L. Gaddis, K. Gavin, L. (2024). Heatwaves and Health: Exploring thermoregulation and mortality risks among the unhoused.



Clark County Regional Opioid Task Force

Overview of Presentations Received

Overview of AB132 Requirements

- > Review data relating to opioid overdose fatalities and near fatalities in the county to identify gaps in community services relating to opioids and opioid overdose fatalities.
- ➤ Conduct a review of opioid overdose fatalities on or after October 1, 2023 to determine responsiveness of community services or review of opioid overdose fatalities in the zip codes of Clark County with the highest numbers of opioid overdose fatalities.
- ➤ Identify trends in social determinants of health relating to opioid overdose and opportunities for collaboration to leverage existing resources to prevent opioid overdose fatalities, prevent substance misuse and promote recovery for persons with addictive disorders.



Gaps

- Lack of funding
- > Limited services and resources
- > Lack of available data
- Workforce challenges



Social Determinants of Health

- Unequal access to treatment
- > Transportation
- > Lower income, housing vouchers and housing assistance for at risk population
- > Stigma



Opportunities for Collaboration

- Data collection
- Data sharing
- Agency partnerships





Recommendations

- Increase funding
- More real time data gathering and sharing
- ➤ Increase preventative measures
- ➤ Increase services and service areas
- Community education on Narcan training and harm reduction
- Overdose fatality review teams



Presentations

3/14/2024

- Office of Analytics
- Substance Use Response Group (SURG)

4/18/2024

- Clark County Coroner's Office
- Southern Nevada Health District
- Southern Nevada Opioid Advisory Council (SNOAC)
- Fentanyl Awareness Campaign (City of Henderson)

7/18/2024

- Tina
- Nevada Opioid Treatment Association (NOTA)
- Crossroads of Nevada
- Bridge Counseling
- Clark County Fire Department
- Las Vegas Metropolitan Police Department Overdose Response Team
- The Southern Nevada Post Response Team (SPORT)



Resources

- > Handout with follow up questions, answers and referenced documents.
 - Substance Use Response Working Group (SURG)
 - o RxStat
 - Office of Analytics
 - o Nevada Opioid Needs Assessment and Statewide Plan 2022
- Clark County Regional Opioid Task Force Webpage at https://www.clarkcountynv.gov/government/departments/opioid_task_force/index.php
 - AB132
 - Presentations and recorded meetings
- Please reach out to Sue or Ariana if you have any questions.



Clark County Regional Opioid Task Force, March 14, 2024 Follow up Questions

1. What gaps have you identified in community services related to opioids and opioids overdose fatalities?

Gaps in Primary Prevention

- · Community-based prevention programs across all counties, especially for families and youth
- Full implementation of the Zero Suicide Initiative
- School-based prevention programs with measured outcomes that are implemented statewide and are culturally sensitive
- Prescription drug disposal programs
- Patient education on the addictive potential of opioids, and alternative therapies for chronic pain and chronic illness
- Education among high school students around SUDs, awareness of the opioid epidemic, and naloxone use, and attitudes about discussing these topics with health care providers
- Anxiety over seeking help, especially among veterans and tribal members
- Homeless encampment outreach
- Collaborative practice agreements and communication between prescribing providers
- Culturally competent and culturally centered prevention efforts targeted at underserved populations

Gaps in Provider Education

- Education and monitoring with additional metrics and demographic information
- Participation in Project ECHO
- Education of patients on pain management expectations
- Utilization of/referrals to other pain management options
- Pre-treatment screening and care plans that include alternative pain management
- Insufficient screening for SUDs, especially in Medicaid managed care and in rural areas

Gaps in Secondary Prevention

- Broad adoption and implementation of SBIRT models, including in primary care and other community-based health care settings
- School-based secondary prevention
- Trainings for people and their family members who use or misuse opioids and/or have experienced a nonfatal overdose, including overdose prevention and reversal strategies
- Programs to decrease stigma among medical providers
- Programs to decrease stigma among community members likely to interact with people in recovery
- Statewide programs to address stigma in the public
- Education on treatment options for OUDs
- Education for family members on treatment of OUDs

Gaps in Tertiary Prevention and Harm Reduction

- Limited hours of operation for harm reduction services
- Community education for the use of Naloxone
- Education on harm reduction resources and methods in rural areas
- Privacy from the public and from law enforcement when using harm reduction resources, especially in rural areas

- Education in encampment communities
- Needle exchange capacity is low relative to need in all regions of the state
- Prohibitive prior authorization requirements for peer recovery support services

Gaps in Outpatient Treatment

- Data on equity and disparities in treatment outcomes for racial and ethnic minorities
 Provider availability for pregnant women with OUD
- Treatment/provider availability for individuals with co-occurring disorders, especially youth, and serving youth in inpatient and residential facilities
- Access to mental health care as compared with disease prevalence and demand for treatment
- Residential and outpatient MAT programs in rural and frontier areas
- Transportation to treatment and recovery supports, especially in rural and frontier areas and for non-Medicaid populations
- Withdrawal management services with seamless transfer to treatment after detoxification
- Utilization of existing OTPs to capacity
- Availability of OTPs in most counties
- OBOT in rural and frontier areas
- Counseling for individuals receiving OBOT
- Psychiatrists and psychologists specializing in SUD psychotherapy
- Outpatient detoxification and licensed drug and alcohol counselors in rural regions
- MAT and other treatment interventions in justice facilities
- Evidence-based treatment protocols for those using multiple substances and for those with co-occurring mental health and physical health disorders

Gaps in Inpatient, Residential, and Detoxification/Withdrawal

- Short- and long-term rehabilitation in all regions of the state
- Funding for withdrawal and residential treatment beds for Medicaid beneficiaries (ages 22 years–64 years) and the uninsured
- Supports for people who have completed detoxification but are awaiting treatment
- Short-term rehabilitation (< 30 days) and long-term rehabilitation (30+ days) statewide
- Access to inpatient, residential, and withdrawal management services in rural areas
- Funding for infrastructure to expand withdrawal and other levels of care

Gaps in Crisis Services

- Statewide, consistent and coordinated, in-person, 24/7 mobile crisis response system
- Single point of contact for behavioral health crises
- Dispatch independent mobile crisis teams through central crisis call center
- Mobile crisis teams that are trained in harm reduction and carry naloxone
- CSUs, especially accessible to rural and frontier areas
- Staffing for crisis system

Gaps in Treatment in the Criminal Justice System

- Post-release bridging services to offer engagement during incarceration and transitional support into the community
- Knowledge base of probation/parole offices on the needs of individuals on release/community reentry regarding treatment support options and harm reduction
- Statewide availability of drug courts and transitional/reentry services and supports ranging from treatment to housing
- Public support for treatment and prevention services for individuals re-integrating into the community post-incarceration
- Access to MAT and other treatment interventions within the jails and prisons

Gaps in Recovery Support

- Access to desired peer supports for pregnant and postpartum women
- Statewide availability of peer supports throughout the treatment and recovery system

Gaps in SDOH

- Lower income and higher unemployment and poverty for those living on tribal lands
- Housing vouchers and housing assistance for at-risk populations (especially Northern and Southern regions and Clark and Washoe Counties)
- Transportation for both treatment and recovery support activities
- · Employment for those receiving treatment
- Volunteer and vocational opportunities for those in recovery
- Internet access for people engaging in treatment
- Financial resources for people in treatment and recovery
- 2. What recommendations do you have to address the gaps you've identified?

Recommendations can be found on page 83, Section 6 of the <u>Opioid Needs Assessment and Statewide Plan</u>. These are further broken down in the Statewide Opioid Plan (Section 7, page 115) into goals, strategies, objectives and activities.

3. If you were tasked with this responsibility, what would your first initiatives be?

Some of our first initiatives have been to build capacity focusing on evidence based practices, MOUD treatment in carceral facilities, youth prevention/treatment, transitional housing, and harm reduction.

4. How can we improve data collection and reporting systems to better monitor and track opioid overdose deaths?

Recommendations for improving data collection and reporting systems can be found on page 85, Section 6 of the <u>Opioid Needs Assessment and Statewide Plan</u>. The recommendations are summarized below:

Establish Nevada all-payer claims database (APCD). The State is currently making progress on
this recommendation. The database is intended to and should include claims for all medical,
dental, and pharmacy benefits. The advisory committee that will make recommendations on the
analysis and reporting of the data should ensure that key data elements are maintained through

the de-identification process to ensure the data remain meaningful. Critical needs include the ability to stratify by special population characteristics (race/ethnicity, geography, LGBTQ+ status, pregnancy, etc.), and enough detail to identify physical and behavioral health comorbidities.

- Develop an overdose fatality review committee(s).
- Support the Automated Program Interface (API) connection to EMS/Image Trend for data collection and reporting through the overdose mapping and application program (ODMAP).
- Support Poison Control hotline and data collection/reporting to track and trend; establish a communications system and dashboard.
- Expand reporting to the prescription drug-monitoring program to include methadone to increase patient safety and reduce prescribing risk.
- Share standardized data between public safety agencies and those monitoring local overdose spike response plans. This will support local partners so they may act quickly when needed.
- Evaluate the outcomes from the Association of State and Territorial Health Officials Opioid Use,
 Maternal Outcomes, and Neonatal Abstinence Syndrome Initiative and State Opioid Response
 grant projects for pregnant and postpartum women and their infants, and implement lessons
 learned. Ensure that outcome data is detailed and stratified by important demographic
 characteristics in order to detect and address health disparities. Review of the outcomes from
 these projects will allow Nevada to analyze lessons learned and apply successes for future
 initiatives addressing SUD in additional identified special populations.
- Establish a minimum data set for suspected opioid use and overdose death data collection to standardize data across the state and better prevent overdoses. The NV -OD2A program has identified a minimum data set from law enforcement and other first responder agencies. The minimum data set relates to indicators that law enforcement agencies can collect and report on, although at the time the report was written, none were using the full minimum data points.
- Improve and standardize forensic toxicology testing and data. There are additional ways the
 State could get toxicology information to inform public health and public safety agencies about
 what is in the drug supply and what the potential risk for an overdose may be. These Data
 methods include testing of seized drugs through a lab or by field test, testing of syringes,
 wastewater testing, and urinalysis of people who have experienced a nonfatal overdose.
- Develop data tools to collect and report racial, ethnic, housing status, sexual orientation, and gender identity across datasets.
- Develop a statewide forensic toxicology lab that can support surveillance sample testing and other types of toxicology testing that Data may increase the amount of information used to inform community awareness of overdose risk, including substances involved in suicides.
- Increase data sharing using the HIE. Promote the use of HealtHIE Nevada chart provider portal at no cost to providers. Funding should be provided to providers in need of system updates or changes to Data allow for participation. This will increase the ability to share data across behavioral and physical health providers.
- Develop and maintain consistent query code and query logic for reporting on standard metrics
 across agencies to facilitate consistent reporting and monitoring of priority indicators related to
 the opioid Data epidemic. Develop and maintain a consistent timeline for when metrics should
 be run and reported. Develop a standard process for quality control and consistencies, as well as
 reporting caveats.
- Increase reporting of Treatment Episode Data Set (TEDS) for all Data certified providers.

- Increase availability and access to real-time substance use disorder (SUD) and opioid use
 disorder (OUD) reports. The State of Nevada has multiple sources that could provide real-time
 data. The health Data information exchange (HIE), electronic health record (EHR) systems, birth
 registries, the Prescription Drug Monitoring Program (PDMP), and OpenBeds should be
 evaluated for interoperability-based use cases that will provide the needed data for analysis.
 Non-claims-based data sources should also be utilized to ensure the capture of all necessary
 data.
- Partner with local coroner/medical examiner, medical schools, and other relevant stakeholders to develop an accredited forensic pathology program.
- Expand surveillance testing. This will require a new funding formula for forensic toxicology, as well as better leveraging of federal funds.

5. What are the key risk factors (e.g., social determinants of health) associated with an increased risk of opioid overdose fatalities?

Key risk factors associated with an increased risk of opioid overdose fatalities include:

- **Economic Instability:** Unemployment, poverty, and housing instability are significant risk factors. Economic hardship can lead to increased stress, reduced access to healthcare services, including substance use treatment, and greater engagement in risky drug-use behaviors (Galea, S., et al., 2021).
- Access to Healthcare Services: Limited access to healthcare services, including mental health and substance use treatment programs, is a critical risk factor. Individuals without adequate healthcare coverage may not receive necessary treatment for substance use disorders or chronic pain, increasing the risk of overdose (Tsai, J., et al., 2020).
- **Social Environment and Support Networks:** Social isolation, lack of social support, and community-level drug availability are important determinants. Areas with high rates of drug trafficking and availability often see higher overdose rates. Additionally, individuals who lack supportive networks are at greater risk (Hadland, S. E., et al., 2018).
- **Mental Health:** Co-occurring mental health disorders, such as depression and anxiety, significantly increase the risk of substance use and, consequently, overdose fatalities. The self-medication of these conditions with opioids can lead to addiction and increased overdose risk (Volkow, N.D., et al., 2019).
- **Educational Opportunities:** Lower levels of education are associated with increased risk of substance use disorders and overdose fatalities. Education often affects employment opportunities, income levels, and access to information about the risks of drug use (Lopez, W. D., et al., 2017).
- **Stigma and Discrimination:** Stigma associated with drug use can prevent individuals from seeking help for substance use disorders. Discrimination in healthcare settings can further limit access to effective treatment options (Earnshaw, V., et al., 2019).
- **Criminal Justice Involvement:** Incarceration and criminal justice involvement have been linked to higher risks of opioid overdose upon release. The lack of continuity of care for those with substance use disorders exacerbates the risk (Binswanger, I. A., et al., 2018).

- Prescription Practices: Over prescription of opioids and inadequate monitoring of patients have been identified as significant factors contributing to opioid misuse and overdose fatalities (Guy, G. P. Jr., et al., 2017).
- 6. What are the most effective strategies for preventing opioid overdose fatalities, such as naloxone distribution, safe consumption sites, and medication-assisted treatment?

Prevention Recommendations can be found on page 88, Section 6 of the <u>Opioid Needs Assessment and Statewide Plan</u>. The recommendations on ranked by impact, urgency, and feasibility. The top 3 recommendations most effective strategies are summarized below:

- Establish a "bad batch" communications program to alert communities to prevent mass casualty events.
- Establish a disease investigation model for non-fatal overdoses to identify and mitigate risk.
- Utilize an education and awareness campaign focused on identification of the need for treatment and treatment options, targeted to people using opioids and their families. The campaign should be tailored for different populations in order to promote health equity.
 Populations targeted should include those without housing.
- 7. How can we improve access to and utilization of promising and evidence-based harm reduction interventions, particularly among high-risk populations?

One of the DHHS's responsibilities is the development of a Statewide Needs Assessment and a Statewide Plan to identify implementation priorities related to addressing opioid-related harms using a data-driven and evidence-based approach, it's recommended the committee review the document. See page 132 regarding implementing evidence-based practices.

8. How can healthcare systems and community-based organizations better collaborate and coordinate their efforts to address the opioid crisis?

This may be a area to consider MOU's for a more holistic patient care model to include ED induction, crisis care response for opioid poisoning/OD, wrap around services and referrals, etc. Potentially EHR API connections for data sharing and patient care. For example, the creation of the All Payor Claims Database for medical, dental and pharmacy including BH. Continuation of ECHO clinics, Stigma reduction and education for providers. This should also include tribal connections.

9. What recommendations would you like to see in the Regional Opioid Task Force final report made to the Governor's Office and the Director of the Legislative Counsel Bureau?

Recommendations I would like to see in the Regional Opioid Task Force final report can be found in Section 6. Recommendations of the <u>Opioid Needs Assessment and Statewide Plan</u>. These recommendations include data, prevention, treatment, SDOH and Recovery Support recommendations. The DHHS would like to see more of a focus towards youth services, treatment for carceral populations and workforce development.



Nevada Opioid Needs Assessment and Statewide Plan 2022

State of Nevada Department of Health and Human Services

December 1, 2022

Contents

1.	Executive Summary	1
2.	Introduction	5
3.	Methodology	7
	Structure of the Report	7
	Scoring Methodology	8
4.	Opioid Impact in Nevada	12
	Opioid Prescribing in Nevada	12
	Other Opioid Use Indicators	14
	Opioid Use in Special Populations	16
	Emergency Service Utilization	18
	Fatal Opioid Overdoses	21
	Population Characteristics of Overdose Cases	25
	Geography of Overdose Fatalities	28
	Availability of Opioids and Other Drugs	30
	SUD and Co-Occurring Behavioral Health and Comorbid Physical Health Conditions	32
	COVID-19 PHE Impact	38
	In Summary: Opioid Impact in Nevada	40
5.	Current System Addressing Opioids in Nevada	42
	Prevention	42
	Primary Prevention: Preventing Misuse and New Cases of OUD	42
	Secondary Prevention: Identify Opioid Misuse and Potential OUDs Early and Prevent Overdose	53
	Tertiary Prevention: Reducing Harm and Restoring Health	58

	•	Treatme	nt in Criminal Justice Settings	76
	•	Recover	y Supports	78
	•	Social D	eterminants of Health	81
6.	Re	commen	dations	83
	•	Data Red	commendations	85
	•	Prevention	on Recommendations	88
	•	Treatme	nt Recommendations	98
	•	SDOH a	nd Recovery Support Recommendations	112
7.	Sta	atewide C	Opioid Plan	115
	•		Ensure Local Programs Have the Capacity to Implement Recommendations ely and Sustainably	115
	•		Prevent the Misuse of Opioids	
	•	Goal 3: F	Reduce Harm Related to Opioid Use	120
	•	Goal 4: F	Provide Behavioral Health Treatment	121
	•	Goal 5: I	mplement Recovery Communities across Nevada	126
	•		Provide Opioid Prevention and Treatment Consistently across the Criminal Jus	
	•		Provide High Quality and Robust Data and Accessible, Timely Reporting	
8.	Ne	xt Steps.		131
	•	Develop	ment of Detailed Work Plans	131
	•	Ensuring	Accountability and Sustainability	133
	•	Allocatio	n Plan for the Fund for a Resilient Nevada	133
9.	Ac	knowledg	gments	136
А р	pen	dix A:	Data Sources	137
А р	pen	dix B:	Reference Documents	140
Аp	pen	dix C:	Prior Work Toward Johns Hopkins Best Practice Recommendations	151

Stakeholder Priorities for Johns Hopkins Recommendations		159
Appendix D:	Additional Data	160
• ACEs [Data	160
Appendix E:	Approved Uses for Opioid Remediation	163
Appendix F:	Policies and Procedures	166

Mercer iii

Section 1

Executive Summary

In 2021, it is estimated that more than 107,000 people died of drug overdose in the United States, marking the highest ever recorded annual number of overdose deaths in the nation. The country's unprecedented overdose crisis, largely driven by opioids, has left no community untouched, including across the State of Nevada (State or Nevada). In response to the alarming rates of opioid misuse, opioid use disorder (OUD), and overdose, Nevada passed Senate Bill (SB) 390 in March 2021, establishing the Fund for a Resilient Nevada (referred to in this document as "the Fund") within the Nevada Department of Health and Human Services (DHHS). This measure was codified at *Nevada Revised Statutes (NRS)* 433.712 through 433.744. One of the DHHS's responsibilities is the development of a Statewide Needs Assessment and a Statewide Plan to identify implementation priorities related to addressing opioid-related harms using a data-driven and evidence-based approach.

Mercer Government Human Services Consulting (Mercer), part of Mercer Health & Benefits LLC, was contracted by the State to develop the Needs Assessment in partnership with DHHS, the Advisory Committee for a Resilient Nevada (ACRN), and the Attorney General's Office Substance Use Response Working Group (SURG). The Needs Assessment was informed by quantitative and qualitative data, including input from people with lived experience. Between December 2021 and May 2022, Mercer staff collected and analyzed data and information from local and State agencies and organizations, including more than 50 reports provided by DHHS. Mercer staff also conducted stakeholder conversations with key informants and members of ACRN and SURG to gain a more in-depth understanding of the needs across the state.

Data and information were analyzed to better understand the impact of opioid misuse on Nevadans, including:

- The available quantitative and qualitative data related to substance use and rates of OUD, other substance use disorders (SUDs), and co-occurring disorders
- Health equity and the identification of disparities across racial and ethnic populations, geographic regions, and special populations
- The risk factors that contribute to opioid misuse and OUD
- The current state of prevention, treatment, and recovery services for OUD and related issues, such as mental health and other SUDs

Findings from the Needs Assessment demonstrate the impacts the opioid crisis has had on Nevadans, which include 788 overdose deaths occurring in 2020, an increase of 55%

¹ Ahmad, F. B., Cisewski, J. A., Rossen, L. M., & Sutton, P. (2022, June 15). "Provisional drug overdose death counts." National Center for Health Statistics. https://www.cdc.gov/nchs/nvss/vsrr/drug-overdose-data.htm

compared to 2019. Most overdose deaths involved opioids; however, stimulant use and stimulant-involved overdoses have also increased significantly in recent years. Needs Assessment data show that certain racial and ethnic communities, geographic locations, and other groups have been disproportionately impacted by opioid-related harms. For example, overdose rates among youth have risen 550% between 2019 and 2020, and Hispanic people faced significantly higher increases in overdose death rates compared to other races and ethnicities. Although a large amount of state and local data is available for some populations, trends among certain groups are unknown. For example, little data is available for youth in the juvenile justice system; people experiencing homelessness; and people who identify as lesbian, gay, bisexual, transgender, intersex, queer/questioning, or asexual.

Needs Assessment findings also show that Nevada has built a strong foundation of evidence-based treatment, services, and supports across its current system of care, including prevention, treatment, and recovery supports. However, opportunities for strengthening the current system also exist across all components of care.

Primary, secondary, and tertiary prevention needs that were identified include, but are not limited to:

- School-based prevention programs with measured outcomes that are culturally sensitive
- Prescription drug disposal programs
- Collaborative practice agreements
- Increased adoption of and implementation of Screening, Brief Intervention, and Referral to Treatment (SBIRT) models in primary care and other community-based settings
- Harm reduction and treatment access trainings for people who use or misuse opioids and/or have experienced a nonfatal overdose
- Programs to decrease stigma among providers and community members
- Increased access to harm reduction services, including syringe services programs
- Community education on the use of naloxone

Treatment needs that were identified include, but are not limited to:

- Increased provider availability for pregnant women with OUD and people with co-occurring SUDs and other conditions
- Increased residential and outpatient medication-assisted treatment programs in rural and frontier areas and justice facilities
- Transportation to treatment and recovery supports
- Increased access to and utilization of opioid treatment programs
- Increased access to office-based treatment for OUD

Increased access to crisis services

Recovery needs that were identified include, but are not limited to:

- The elimination of prior authorization requirements for peer recovery support services
- Increased access to peer support services for pregnant and postpartum women
- Statewide availability of peer support services throughout the treatment and recovery system

Data gathered through the Needs Assessment were used to identify recommendations that were prioritized based on their impact, urgency, and feasibility, as well as whether they addressed a legislative target area. The Needs Assessment recommendations were categorized based on Johns Hopkins School of Public Health Principles for the Use of Funds from Opioid Litigation²:

- Broaden access to naloxone
- Increase use of medications to treat OUD
- 3. Provide treatment and supports during pregnancy and the postpartum period
- 4. Expand services for neonatal opioid withdrawal syndrome
- 5. Fund warm handoff programs and recovery services
- 6. Improve treatment in jails and prisons
- 7. Enrich prevention strategies
- 8. Expand harm reduction programs
- 9. Support data collection and research

Per NRS 433.738 paragraphs (a) through (c), the Statewide Plan recommends funding priorities, which include infrastructure and framework for planning and implementing programs based on broad recommendations resultant from the Needs Assessment. The State will engage stakeholders and other subject matter experts in a more detailed planning process, which will include local subject matter experts to contribute to the planning of activities to fulfill the goals and objectives in the plan. Attention to health equity through Choice Point Thinking and the use of best practices and evidence-based programs are essential to implementing programs that will be effective, sustainable, and equitable for all of Nevada. Appendices to the report provide the required policies and procedures for the distribution of funds as well as requirements for the use of the funds.

² Johns Hopkins School of Public Health. *Principles for the Use of Funds from the Opioid Litigation*, 2021. Available at: https://opioidprinciples.jhsph.edu/wp-content/uploads/2021/01/Litigation-Principles.pdf

Mercer worked with the Nevada DHHS, ACRN, SURG, and other stakeholder groups and communities to apply findings from the Needs Assessment to strategically plan how to best apply the Fund for a Resilient Nevada to improve outcomes for all Nevadans.

Section 2

Introduction

From 2011 to 2015, opioid overdoses and prescribing rates were rising across the United States. In 2015, the State of Nevada (State or Nevada) had the second highest prescribing rates of hydrocodone and oxycodone nationally. By late 2015, the Obama Administration declared the opioid epidemic a national emergency and began funding efforts to combat the crisis in early 2016. With the newly available federal funding, Nevada began working to address the crisis by holding a statewide Opioid Conference and developing legislation to curb prescribing. In 2017, Nevada implemented the Drug Enforcement Administration (DEA) High-Intensity Drug Trafficking Areas (HIDTA) program to determine the critical drug trafficking areas within the state. In 2018, methamphetamines and fentanyl use rates drastically increased; by 2019, Nevada saw opioid overdose deaths with stimulants as a contributing factor drastically increase.

Despite improvement, Nevada ranked twenty-eighth in opioid overdose deaths and twentieth in opioid prescribing in 2019.⁴ In 2020, while navigating the Coronavirus Disease 2019 (COVID-19) public health emergency (PHE), the United States saw an overall increase by 30% in opioid-related overdose deaths nationwide.⁵ Nevada was not spared from the sharp increase. From 2019 to 2020, opioid-related overdose deaths increased by 42% in Nevada. There was also a significant increase in fentanyl-involved overdose deaths by 227%, and opioid-related emergency department (ED) encounters increased by 23%.⁶ The percentage of drug-related overdose deaths in people of Hispanic origin increased by 120% from 2019 to 2020, and by 227% for fentanyl-related deaths. No other race/ethnicity categories have shown such a significant increase.⁷ Nevada also experienced a sharp rise in polysubstance overdoses and illicit pill consumption. Opioid use within subpopulations in Nevada also increased, such as the self-reported use of heroin and other opioids among pregnant women, which has quadrupled since 2012, while neonatal opioid exposure has doubled.

In March 2021, Nevada passed Senate Bill (SB) 390, codified in *Nevada Revised Statutes* (NRS) 433.712 through 433.744, establishing the Fund for a Resilient Nevada within the Nevada Department of Health and Human Services (DHHS).⁸ Per NRS 433.736 statewide Needs Assessment must be conducted to establish priorities for the use of the funds described in subsection 1 of <u>NRS 433.732</u>. Such priorities must include, without limitation, priorities related to the prevention of overdoses, addressing disparities in access to health care and the prevention of substance use among youth. Per NRS 433.736, the Needs Assessment must use qualitative and quantitative data and evidenced-based practices. In addition, NRS 433.726 required the creation of the Advisory Committee for a Resilient Nevada (ACRN) to ensure those with direct knowledge of opioid use disorders (OUDs),

³ Nevada Overdose to Action and University of Nevada School of Community Health Sciences. Nevada's Overdose Landscape Presentations, July 7, 2021.

⁴ State of Nevada Division of Health Care Financing and Policy. Substance Use Disorder & Opioid Use Disorder in Nevada: Policy Analysis and Infrastructure Assessment Report, 2020.

⁵ State of Nevada Department of Health and Human Services, Nevada State Unintentional Drug Overdose Reporting System: Report of Deaths 2019 to 2020 – Statewide, 2020. Available at: https://nvopioidresponse.org/wp-content/uploads/2019/05/sudors_report_2019_2020.pdf

⁶ Ibid.

⁷ Griswold, T., Packham, J., Warner, J., & Etchegoyhen, L. Nevada rural and frontier health data book – tenth edition. University of Nevada, Reno, 2021.

⁸ Senate Bill 390 Overview. (2021). Available at: https://www.leg.state.nv.us/App/NELIS/REL/81st2021/Bill/8095/Overview

including those with lived experience, were included in the decision-making process. In 2021, Assembly Bill (AB) 374, codified in NRS 458.450 through 458.490, established the Substance Use Response Working Group (SURG) under the Attorney General's Office. All of their duties can be found in NRS 458.480 and includes the study, evaluation and making recommendations regarding substance use prevention, intervention, harm reduction, treatment, recovery and expenditures to address substance use disorders (SUDs)⁹ throughout the state.

Mercer Government Human Services Consulting (Mercer), part of Mercer Health & Benefits LLC, was contracted by the State of Nevada (State) DHHS to objectively review and assess provided documents and materials to assemble a concise Needs Assessment summary with an accompanying presentation for the state's ACRN. The state's Advisory Committee will prioritize recommendations from the Needs Assessment to submit to the DHHS, including feedback from the public and other stakeholder groups.

Following the recommendations from SURG and ACRN, Mercer collaborated with State staff to prioritize funding pursuant to the Statewide Plan to address program areas and target populations focused on the state- level needs identified in the Needs Assessment. This may have involved recommendations on programs to implement or revise new services and other activities to address the identified needs. The Statewide Plan defines the funding priority for the implementation of programs and initiatives. The State will support a high-level budget and evaluate the expected cost of implementing any activities contemplated in developing the Statewide Plan.

⁹ Assembly Bill 374. (2021). Available at: https://www.leg.state.nv.us/Session/81st2021/Bills/AB/AB374.pdf

Section 3

Methodology

This document includes both the Nevada Needs Assessment and the Statewide Plan for implementation of mitigation programs and services to address opioid misuse and OUDs in Nevada. Per NRS 433.736, the Needs Assessment uses qualitative and quantitative data and evidence-based practices to determine the gaps and recommendations. The Statewide Plan, per NRS 433.738, establishes policies and procedures for the administration and distribution of money from the Fund; allocates the money in the Fund; and establish requirements governing the use of money allocated from the Fund. The Statewide Plan may allocate money to statewide projects, or grants to regional, county, local and tribal agencies and private-sector organizations whose work relates to opioid use disorder and other substance use disorders. Nevada DHHS is also responsible for ensuring a complete and accurate reporting of the use of all opioid settlement and bankruptcy recoveries for all funded programs.

Nevada DHHS provided key seminal reports to Mercer, with information about the opioid-related issues, needs, and conditions in Nevada. These documents provided vital information on the following:

- Quantitative and qualitative data on the use of substances and the rates of an OUD, other SUDs, and co-occurring disorders in Nevada
- Health equity and identification of disparities across racial and ethnic populations, geographic regions, and special populations in Nevada
- The risk factors that contribute to opioid use
- The current state of prevention, treatment, and recovery services for OUDs and related issues such as mental health and other substances

Over 50 reports were provided by DHHS and reviewed by Mercer. A complete list of data sources and resources reviewed can be found in Appendices A and B. Mercer reviewed all reports to pull critical information and data for analysis and synthesis to prepare this report. Mercer presented early concepts and draft outlines of the Needs Assessment to the ACRN and SURG subcommittees for feedback. Mercer also met with various stakeholders to further discuss available reports and data.

Structure of the Report

In accordance with NRS 433.736, the Needs Assessment is evidence-based and uses information from damages reports created by experts as part of the litigation. The Needs Assessment includes a focus on health equity and identifying disparities across all racial and ethnic populations, geographic areas, and special populations. This report identifies health disparities across all racial and ethnic populations, geographic regions, and special populations, where informative data is currently available. With the support of its Office of Minority Health and Equity, Nevada will employ a health equity lens to ensure the

development and implementation of strategies to combat the opioid crisis directly to address the needs of communities disproportionately impacted.

This document is divided into the following sections:

- Section 1: Executive Summary
- Section 2: Introduction
- Section 3: Methodology
- Section 4: Opioid Impact in Nevada
- Section 5: Current System Addressing Opioids in Nevada
- Section 6: Recommendations
- Section 7: Statewide Plan
- Section 8: Next Steps

Sections 3 through 6 comprise the Needs Assessment. Sections 4 and 5 present the opioid impact and currently available systems, as well as the corresponding gaps. The gaps were taken from documents provided by the State. Gaps have been identified through reviews of prior reports and feedback from State staff and the ACRN. Some gaps were implied by data, but absent in the available reports (e.g., there are many prevention efforts in schools, but the use of opioids in adolescents is still relatively high). The gaps identified in sections 4 and 5 informed each recommendation in Section 6. Many of the recommendations were taken from reports submitted by the State. Section 7 provides the Statewide Plan with goals, strategies, objectives, and activities developed from the recommendations and stakeholder feedback that may be funded through the Fund for Resilient Nevada and other funding sources. Section 8 offers details on the next steps for further detailing activities in the Statewide Plan and preliminary allocation proposals.

Scoring Methodology

Mercer used a Likert rating scale to assign a value to the recommendations included in this document. The priority rating reflects Mercer's evaluation of the potential impact of the request, as well as urgency and feasibility. Recommendation topics prioritized in legislation for this needs assessment are identified through a target rating.

Scoring Definitions

The impact, urgency, and feasibility scoring were facilitated by reviewing the factors listed under each area below. The ratings for the elements were averaged within each category to produce a composite rating for each of the impact, urgency, and feasibility categories. They were rated based on whether the recommendation met one of the three legislative priorities: a zero (not responsive to legislative priorities) or a three (responsive to at least one legislative priority). The ACRN was given a copy of all ratings, with a total score comprising the sum of the impact, urgency, and feasibility ratings with the target rating added to indicate legislative priorities.

Impact

The impact was assigned based on a review of the following factors:

1. The number of lives that would benefit or be impacted



Low = Impacts a small proportion of the population of Nevada residents

High = Impacts almost the entire population with minimal to no exclusions

2. The magnitude of the individual impact (i.e., improves well-being versus saving lives)



Low = Minimal impact to health/safety/daily life

High = Saves lives or provides major improvement in quality of life or services

3. The relative impact to health equity for special populations or underserved groups



Low = Recommendation would be detrimental to health equity or result in disparities

High = Recommendation is focused on alleviating disparities/promoting equity

Urgency

The urgency was assigned based on the need for timely implementation of the recommendation according to the following factors:

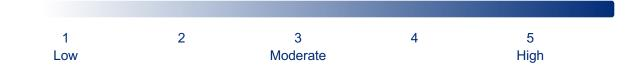
1. Availability of alternatives



Low = Program or service already exists for the vast majority of those who need it

High = Program or service does not exist/is not being accessed by those who need it

2. Negative consequence or risk of a delay in implementation



Low = Minimal risk to the health/safety of the intended population

High = Imminent risk to health/safety of the intended population; target population left vulnerable to negative outcomes

Feasibility

The feasibility was assigned based on:

1. Current infrastructure



Low = Infrastructure does not currently exist

High = Existing infrastructure can support recommendation implementation

2. Ease of implementation (effort)



Low = Significant effort required, complex barriers or hurdles exist (e.g., complicated policy/regulatory changes, heavy State staff involvement), difficult to implement

High = Minimal effort required for implementation, easy to implement

3. Availability of resources for implementation (staff, community, and relative financial resources)



Low = High one-time cost and/or ongoing investment necessary with unknown resources for sustainability

High = Low one-time cost and/or small impact to current funding streams

Target

Target was assigned based on identification as one of three legislative priorities from <u>NRS</u> <u>433.736(1)(e)</u>, which are consistent with Johns Hopkins Guiding Principles for the use of opioid settlement or bankruptcy recoveries.¹⁰

- 1. Prevention of overdoses
- 2. Addressing disparities in access to health care
- 3. Prevention of substance use among youth

Legislative Target Area	Score
Yes	3
No	0

¹⁰ Johns Hopkins School of Public Health. *Principles for the Use of Funds from the Opioid Litigation*, 2021.

Section 4

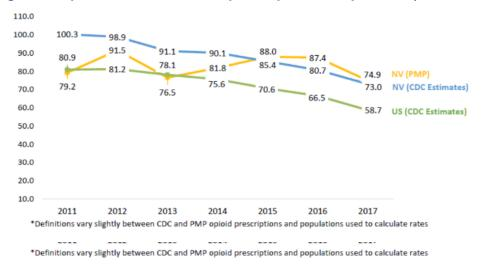
Opioid Impact in Nevada

Nevada has experienced serious impacts from the opioid epidemic over the last 10 years, resulting in high rates of opioid-related overdoses, increased health care utilization, escalating rates of neonatal abstinence syndrome, insufficient access to treatment, and increased family involvement within child welfare. To understand the impact of the opioid epidemic on Nevada, it is important to consider indicators of opioid use, such as prescription monitoring, survey data, criminal justice data, and overdoses, as well as co-occurring behavioral health and comorbid physical health conditions and opioid-related utilization of EDs and hospitals. Focusing on health disparities and the impact on youth within each of these areas further elucidates the impact of opioids.

Opioid Prescribing in Nevada

In 2011, estimates of Nevada's opioid dispensing was 100.3 prescriptions per 100 people, while the US average was 79.2 prescriptions per 100 people. In response to high rates of opioid prescribing, Nevada developed model legislation in 2017 focused on increased utilization of the Prescription Drug Monitoring Program (PDMP), informed decision-making, and best practices for prescribing controlled substances. From January 2017 to May 2022, Nevada has seen a 31% decrease in opioid prescribing in prescriptions per 100 people and a 67% decrease in co-prescribing benzodiazepines and opioids. Opioid prescriptions with a less than 30-day supply and prescriptions with a supply greater than or equal to 90 days both decreased by 54%.





NRS 433.736. "Requirements and procedures for statewide needs assessment." Available at: https://www.leg.state.nv.us/NRS/NRS-433.html#NRS433Sec736

Although opioid-related overdoses increased during the PHE, prescribing rates decreased. In 2020, the Centers for Disease Control and Prevention (CDC) reported the national opioid dispensing rate was 43.3 per 100 persons, a decrease from 46.7 per 100 persons in 2019. Nevada maintained a higher opioid dispensing rate than the national average in 2019 and 2020, with rates of 49.4 per 100 persons and 47.4 per 100 persons, respectively. Three of Nevada's five neighboring states also had opioid dispensing rates higher than the national average in 2020. The State of Idaho, the State of Oregon, and the State of Utah had opioid dispensing rates of 49.9, 45.6, and 48.4 per 100 persons, respectively. The State of Arizona's rate was just under the national rate at 40.5 per 100 persons in 2020, and the State of California's rate was 28.5 per 100 persons, the lowest of the neighboring states.

Specific counties within Nevada also had high opioid dispensing rates in 2020. Carson City had the highest rate of opioid dispensing at 95.9 per 100 persons, over two times the national rate. Carson City's rate was almost high enough for each person in the county to have an opioid prescription. As shown in Table 4.1 below, five of the 17 counties in Nevada had opioid dispensing rates higher than the national average.¹³

Table 4.1. Opioid Dispensing Rate by County in 2020^{14,15}

Table 4.1. Opiold Dispensing Rate by County in 2020			
County	Rate per 100 Persons	Difference between County and State Rate*	
Carson City	95.9	48.5	52.6
Washoe	53.5	6.1	10.2
Lincoln	48.4	1	5.1
Clark	47.4	0	4.1
Mineral	46.6	-0.8	3.3
Douglas	43.2	-4.2	-0.1
Nye	38.5	-8.9	-4.8
Churchill	38.1	-9.3	-5.2
Storey	29.9	-17.5	-13.4
White Pine	28.6	-18.8	-14.7
Elko	25.2	-22.2	-18.1
Pershing	14.9	-32.5	-28.4
Lyon	10.2	-37.2	-33.1

¹² Centers for Disease Control and Prevention. "Drug Overdose, U.S. State Opioid Dispensing Rates, 2020." Available at: https://www.cdc.gov/drugoverdose/rxrate-maps/state2020.html

¹³ Ibid.

¹⁴ Source: CDC, IQVIA Xponent 2006–2020 Note: Xponent is based on a number of pharmacies that account for nearly 92 percent of retail prescriptions in the United States. Includes new and refill prescriptions. Opioid prescriptions, including buprenorphine, codeine, fentanyl, hydrocodone, hydromorphone, methadone, morphine, oxycodone, oxymorphone, propoxyphene, tapentadol, and tramadol

¹⁵ See Note 12 above.

County	Rate per 100 Persons		Difference between County and National Rate*
Humboldt	9.7	-37.7	-33.6
Lander	1.7	-45.7	-41.6

^{*}Positive numbers indicate that the county rate is higher than state/national rates and negative numbers indicate that the county rate is below the state/national rates.

Nevada's DHHS Office of Analytics maintains a PDMP dashboard. ¹⁶ This dashboard uses data from Nevada's Prescription Drug Monitoring Program (NV PDMP) to provide the rates of opioid prescription by top diagnosis, rate of opioid prescriptions by month, opioid prescription by morphine milligram equivalent, days' supply, and day supplies greater than 15 days. The dashboard is updated monthly and is based solely on the number of prescriptions filled by Nevada residents.

While analytic reports are available for the prescribing rates of opioids and benzodiazepines within Nevada, limited reports are available for other drugs co-prescribed along with opioids, such as gabapentin, which is increasingly associated with overdose deaths nationally. Because many opioid overdoses involve other drugs, such as benzodiazepines, expanding the reports available for drugs tracked by the PDMP would provide better insight into polysubstance use. Reports available through the PDMP are also limited in their description of the characteristics of the individuals receiving prescriptions.

Other Opioid Use Indicators

Survey, arrest, and overdose data are additional means of identifying the prevalence of drugs used without prescriptions. According to the 2019–2020 National Survey on Drug Use and Health (NSDUH), opioid use in Nevada is on the rise, with many substances exceeding US prevalence. The survey estimated the same or higher rates of drug misuse for most drug categories for ages 12 years and up for Nevada, as depicted in Table 4.2 below. 18

¹⁶ State of Nevada Department of Health and Human Services Office of Analytics, *Nevada Prescription Drug Monitoring Program Nevada 2017–2022*. Available at:

 $[\]frac{https://app.powerbigov.us/view?r=eyJrljoiYjgyYzkyMzctNDg0OS00ZGY1LWJiMWYtM2E0NDlkZji0MmEyliwidCl6lmU0YTM0MGU2LWI4OWUtNGU2OC04ZWFhLTE1NDRkMjcwMzk4MCJ9}{}\\$

¹⁷ Public Library of Science. "Gabapentin may increase risk of fatal opioid overdose." (2017, October 3). Available at: https://medicalxpress.com/news/2017-10-gabapentin-co-use-fatal-opioid-overdose.html#:~:text=Gabapentin-%20co-

^{9. 10} gatapentin - 30-35-12ta - spind-- 30-35-12ta

¹⁸ Substance Abuse and Mental Health Services Administration, 2019–2020 National Survey on Drug Use and Health: Model-Based Prevalence Estimates (50 States and the District of Columbia), 2021. Available at: https://www.samhsa.gov/data/report/2019-2020-nsduh-state-prevalence-estimates

Table 4.2. 2019–2020 NSDUH: Model-based Prevalence Estimates¹⁹

	Estimate	ed percentage		
	Nevada	United States	Nevada	United States
Illicit drug use past month	8.35	7.71	21.16	13.79
Cocaine use past year	0.34	0.36	2.53	2.08
Heroin use past year	_	_	0.39	0.33
Methamphetamine use past year	0.12	0.13	1.41	0.89
Prescription pain reliever misuse past	2.38	1.93	4.02	3.59
Illicit drug use disorder past year	4.39	4.85	8.65	6.82
Prescription pain reliever use disorder past year	0.35	0.32	0.84	0.89

This table presents select estimated percentages of the population based on national survey data. These estimates are presented in the source document with confidence intervals to aid in accurate interpretation. These statistics are estimates based on limited survey data.

Compared to the overall US rates, Nevada is estimated to have slightly higher rates of illicit drug use for adolescents, and much higher rates for those ages 18 years and older. Prescription pain reliever misuse is also estimated to be higher for Nevada than national rates across all age groups.

In addition to survey data, opiates, especially illicit fentanyl and heroin, have been identified as high threat substances, in part due to increased availability, seizures, arrests, and overdoses. Fentanyl has increased in risk, with 196% increase in fentanyl overdose deaths between 2019 and 2020. The 2020 Nevada HIDTA report indicates fentanyl has surpassed heroin as Nevada's second biggest threat following methamphetamines.

NSDUH is known to undercount OUDs. To determine more realistic estimates for opioid misuse and OUDs for Nevada, data analyses from other data sources were used for modeling of the prevalence of OUD. Using three different calculations, it is estimated over 117,000 individuals in Nevada met criteria for an OUD in 2021.

¹⁹ Substance Abuse and Mental Health Services Administration, 2019–2020 National Survey on Drug Use and Health: Model-Based Prevalence Estimates (50 States and the District of Columbia), 2021. Available at: https://www.samhsa.gov/data/report/2019-2020-nsduh-state-prevalence-estimates

²⁰ Nevada HIDTA Investigative Support Center, 2021 Threat Assessment, 2021.

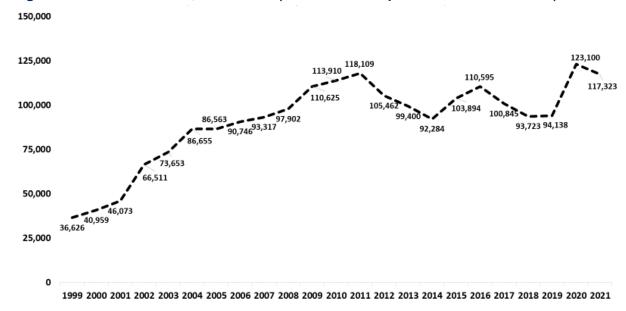


Figure 2. OUDs in Nevada, 1999–2021 (2021 based on provisional death count)²¹

Opioid Use in Special Populations

Special populations are defined within NRS 433.722, as veterans; pregnant women; youth; people who identify as lesbian, gay, bisexual, transgender, intersex, queer/questioning, or asexual (LGBTQ+); juvenile justice; and children in the welfare system. Drug-related and opioid-related fatal and nonfatal overdose data are limited for these populations.

The 2019 Nevada State Health Needs Assessment noted that the populations with the highest risk for SUD include those with behavioral health issues, seniors, children, low-income families, minority populations, homeless populations, veterans, individuals with intellectual and developmental disabilities, individuals with chronic disease, young adults and transition-aged youth, and victims of domestic abuse/sex trafficking.²² These characteristics and co-occurring conditions impact individuals on both a systems and individual level, and interventions need to be planned both globally and locally.

Veterans

Nevada's State Unintentional Drug Overdose Report System (SUDORS) data reports the rate of drug-related overdose deaths for military individuals at 6.6% in 2020 (out of 788 total overdose deaths). Despite 6.2% of Nevadans being veterans, there is little additional data on this population and opioids.

²¹ NRS 433.736. "Requirements and procedures for statewide needs assessment." Available at: https://www.leg.state.nv.us/NRS/NRS-433.html#NRS433Sec736

²² University of Nevada, Reno, School of Public Health, Forensic Toxicology & Nevada's Overdose Surveillance System; Needs Assessment & Recommendations. 2020.

²³ Nevada State Opioid Response. *Nevada State Unintentional Drug Overdose Reporting System Polysubstance Report, 2019–2020 — Statewide, 2019.* Available at: https://nvopioidresponse.org/wp-content/uploads/2019/05/sudors-polysubstance-report-2019-2020.pdf

Homeless

There is limited data available for individuals experiencing homelessness beyond the 8.9% of drug-related overdoses that were reported in 2020.²⁴

Pregnant Women

Based on self-reported data collected by the DHHS' Office of Analytics, an average of 42 babies are born each year in Nevada with prenatal substance use specific to opioids. The rate of babies born to a mother using opioids (excluding heroin), as well as the rate born to mothers using heroin, increased from 2018 to 2019. The number of substance-exposed infants reported to the Nevada Division of Child and Family Services more than tripled from 2012 to 2020. Between 2012 and 2016, self-reported use of heroin among pregnant women was highest in Nye, Esmeralda, and Lincoln Counties, and Elko, Eureka, and White Pine were highest for self-reported opioid use. Nevada were highest in Southern Nevada, with an incidence rate of 8.2 per 1,000 hospital births. Province of the provinc

Youth

On the Nevada Youth Behavior Risk Survey in 2019, 8% of high school students reported taking pain medication, such as Adderall®, codeine, OxyContin®, Percocet®, Ritalin®, Vicodin®, or Xanax®, without a prescription or differently than prescribed within the past 30 days. 28 17% of high school students reported they thought it would be fairly easy to get prescription medication they wanted, while 11.1% thought it would be very easy. 2.2% reported ever injecting drugs.

LGBTQ+

There is evidence that anti-LGBTQ+ discrimination, marginalization, and victimization create elevated levels of stress (often conceptualized as minority stress) that can disrupt an individual's psychological processes, such as the ability to cope adaptively, regulate emotions, and achieve positive interpersonal relationships. External stigma can become internalized, leading to identity concealment, self-hate, feelings of worthlessness, and fear of rejection. To avoid or numb the resulting distress, some people belonging to LGBTQ+ communities may use opioids or other substances.

Certain clinical situations specific to LGBTQ-identified people place them at increased risk of prescription opioid exposure and, therefore, potential misuse. For example, transgender-identified adults with Medicare health coverage were found to have an increased prevalence of chronic pain compared with cisgender (non-transgender) adults.²⁹

²⁴ Ibid.

²⁵ Data received from the State of Nevada Department of Health and Human Services, January 27, 2022.

²⁶ State of Nevada Division of Health Care Financing and Policy, Substance Use Disorder & Opioid Use Disorder in Nevada: Policy Analysis and Infrastructure Assessment Report, 2020.

²⁷ Batra, K, Cruz, P, et al. "Incidence of Neonatal abstinence syndrome epidemic and associated predictors in Nevada: A statewide audit," *Int J Environ Res Public Health*, Volume 18 Issue 1 (2020).

²⁸ Diedrick, M., Lensch, T. Zhang, F., Peek, J., Clements-Nolle, K., Yang, W. State of Nevada, Division of Public and Behavioral Health and the University of Nevada, Reno. 2019 Nevada High School Youth Risk Behavior Survey (YRBS) Report.

²⁹ Girouard, M., Goldhammer, H., Keuroghlian, A. "Understanding and treating opioid use disorders in lesbian, gay, bisexual, transgender, and queer populations," *Substance Abuse*, Volume 40 Issue 3 (2019), pp. 335–339.

LGBTQ-identified people appear to be at elevated risk of opioid use and misuse. According to the 2015 NSDUH, 10.4% of LGB (lesbian, gay, bisexual) adults misused prescription pain medications in the past year, compared with 4.5% of heterosexual adults. LGB adults were also more likely to have a disorder related to pain reliever use compared with heterosexual adults (2.0% vs. 0.7%), and more likely to use heroin in the past year (0.9% vs. 0.3%).³⁰

Data from the 2018 NSDUH suggests that substance use patterns reported by sexual minority adults (in this survey, sexual minority adults include individuals who describe themselves as lesbian, gay, or bisexual) are higher compared to those reported by heterosexual adults. Past year opioid use (including misuse of prescription opioids or heroin use) was also higher with 9% of sexual minority adults aged 18 years or older reporting use compared to 3.8% among the overall adult population. Additionally, 9% of sexual minority adults aged 26 years or older reported past year misuse of prescription opioids — an increase from the 6.4% who reported misuse in 2017. However, there was a significant decline in past year prescription opioid misuse among sexual minority adults aged 18 years–25 years, with 8.3% reporting use in 2018.

Juvenile Justice

Data are limited regarding opioid use among those involved with the juvenile justice system in Nevada. National data estimate that 20% of adolescents and young adults in the juvenile justice system are opioid-dependent, with disproportionate rates for people of color.³²

Children in the Welfare System

In 2020, 1,892 infants were reported to the Nevada Division of Child and Family Services with substance exposure. This number has tripled since 2012.³³ A total of 11,976 Child Protective Services reports included drug or alcohol use-related characteristics. Of the 2,687 children in the foster care system in 2020, 14.2% were removed due to parental drug and/or alcohol use. Of those removed, 17.6% were under the age of one year. An additional data analysis estimated that between 2015 and 2019, 9% of child welfare cases and 14% of foster care placements.

Emergency Service Utilization

Poison Control Center Services

Poison control centers provide confidential services to individuals seeking information including the identification of pills, answering questions about drug interactions, appropriate dosing, advising on responses for exposure, and response in the event of overdose. Nevada

³⁰ Substance Abuse and Mental Health Services Administration. 2019 National Survey on Drug Use and Health: Lesbian, Gay, & Bisexual (LGB) Adults, 2020. Available at: https://www.samhsa.gov/data/report/2019-nsduh-lesbian-gay-bisexual-lgb-adults

³¹ National Institute on Drug Abuse. "Substance Use and SUDs in LGBTQ* Populations." Available at: https://nida.nih.gov/drug-topics/substance-use-suds-in-lgbtq-populations

³² University of Washington, School of Social Work. "SDRG looks at ways to prevent opioid dependence among incarcerated youth, (2021, May 17). Available at: https://socialwork.uw.edu/news/sdrg-looks-ways-prevent-opioid-dependence-among-incarcerated-youth#:~:text=Nationally%2C%20nearly%2020%25%20of%20adolescents%20and%20young%20adults,which%20is%20a%20strong%20predictor%20of%20 subsequent%20re-incarcerations.

³³ Data received from the State of Nevada Department of Health and Human Services, January 27, 2022.

poison control center data systems indicate that between 2015 and 2019, 30.5% of informational calls and 3.6% of all exposure calls were related to prescription opioids.³⁴

Opioid-Related ED and Inpatient Utilization — All Payers

In June 2019, Nevada completed a system-wide assessment using the Substance Abuse and Mental Health Services Administration's (SAMHSA's) Calculating an Adequate System Tool (CAST).³⁵ The tool results indicate areas of least resources and, therefore, greatest overall risk for substance misuse-related hospitalizations, broken out by county and Regional Behavioral Health Policy Boards. Of Nevada's five regions, only Nevada's mostly rural Northern Region fell below the national median for risk for hospitalizations, meaning the rest of the state's regions are equal to or greater than the national median for substance use-related hospitalization risk.

From 2010 to 2020, opioid-related ED encounters increased by 96%, and inpatient admissions increased by 95%.³⁶ The rate of ED encounters per 100,000 Nevada residents increased from 109.5 to 184.3, and the rate per 100,000 Nevada residents of inpatient admissions increased from 161.2 to 269.7.

In terms of demographics, in 2021, the rate of opioid-related ED encounters was highest among people of Black, non-Hispanic ethnicity, at 298.4 per 100,000.³⁷ Inpatient admissions were highest among those reporting white, non-Hispanic ethnicity, at 325.0 per 100,000 Nevada residents. Rates were highest among Nevada residents ages 25 years—34 years (24%). From 2010 to 2020, opioid poisonings in the ED increased by 23%, and inpatient admissions decreased by 25%. The rate per 100,000 Nevada residents in the ED increased from 28.8 to 30.5, and inpatient rates per 100,000 Nevada residents decreased from 22.1 to 14.3.

³⁴ NRS 433.736. "Requirements and procedures for statewide needs assessment." Available at: https://www.leg.state.nv.us/NRS/NRS-433.html#NRS433Sec736

³⁵ State of Nevada Department of Health and Human Services, Division of Public and Behavioral Health. *Nevada Substance Abuse Prevention and Treatment Agency. Capacity Assessment Report: Nevada*, 2019.

State of Nevada Department of Health and Human Services Opioid Dashboard, Available at: https://app.powerbigov.us/view?r=eyJrljoiODQ2MjJjMjktOWE5NC00MThmLTlkMmEtYzZjMDU0YWU3MmUyliwidCl6ImU0YTM0MGU2LWI4OWUtNGU2OC04ZWFhLTE1NDRkMjcwMzk4MCJ9

³⁷ Ibid

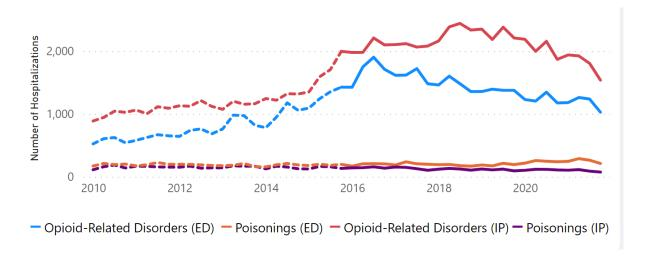


Figure 3. Opioid-Related Hospitalizations by Quarter, Nevada Residents³⁸

Stimulant-Related ED and Inpatient Utilization — All Payers

Nevada has seen sharp increases in methamphetamine and other stimulant use between 2011 and 2020.³⁹ Methamphetamine-related ED visits increased from 115.7 to 512.7 per 100,000, and inpatient admissions increased from 88.6 to 402.4 per 100,000. Carson City had the highest increases in both ED visits and inpatient utilization related to methamphetamine.

Opioid-Related ED and Inpatient Utilization — Medicaid Payers

From 2010 to 2017, opioid-related ED visits for Nevada Medicaid beneficiaries rose from 400 to 3,463 visits. From 2019 to 2020, opioid-related ED visits increased by 26% (from 2,185 to 2,755 visits), while drug-related ED visits statewide increased by about 3% (from 8,117 visits to 8,352 visits). Table 4.3 depicts the rise in ED visits per 100,000 for December for each month from 2019 to 2021 for opioid and drug-related visits.

In 2018, ED visits and hospitalizations for all opioids except heroin were highest for those aged 15 years–24 years in Humboldt County. 40 In 2021, Medicaid paid 53% of opioid-related ED encounters. 41

³⁸ Ihid

³⁹ State of Nevada Department of Health and Human Services, Office of Analytics, Methamphetamine and Stimulant Dashboard, data dated November 24, 2011, Available at:

https://app.powerbigov.us/view?r=eyJrljoiY2U2YzNINmltZDI2OS00YTJILTk2YmQtNzY1Nzk0MDFkZWMzliwidCl6ImU0YTM0MGU2LWI4OWUtNGU2OC04ZWFhLTE1NDRkMjcwMzk4MCJ9

⁴⁰ Nevada Division of Health Care Financing and Policy, Substance Use Disorder & Opioid Use Disorder in Nevada: Policy Analysis and Infrastructure Assessment Report, 2020.

⁴¹ See Note 37 above.

Table 4.3 Medicaid ED Visits per 100,000 Opioids and Other Drugs⁴²

	December 2019 Rate per 100,000	December 2020 Rate per 100,000	December 2021 Rate per 100,000
Opioid- related Ed visits	5.8	6.2	7.8
Drug- related ED visits	21.3	20.0	22.1

In 2021, Medicaid paid 44% of the opioid-related inpatient admissions in Nevada. 43 Opioid-related inpatient visits also increased by 97% from 2010–2018, with 317.2 admissions per 100,000 in 2018. 44 Part of this significant increase could be explained by Medicaid expansion in 2014, as the state saw a 25% increase in admissions from 2014 to 2015.

In 2018, 73% of opioid-related ED visits and 73% of opioid-related hospitalizations were among people who are of white, non-Hispanic race/ethnicity. White, non-Hispanic Nevadans aged 25 years—34 years made up the largest percentage of hospitalizations at 28%.

Fatal Opioid Overdoses

Data on opioid overdoses further elucidates the picture of opioid impact in Nevada. This section provides an overview of the magnitude of opioid overdoses in Nevada, while a later section will detail demographic characteristics of those involved in overdoses.

Overdose Data Sources

In 2019, the CDC launched a multi-year Overdose Data to Action (OD2A) program through a cooperative agreement that aims to support jurisdictions in "collecting high quality, comprehensive, and timely data on nonfatal and fatal overdoses." Nevada is one of the 66 recipients using the OD2A funding to capture state- and county-level data. The Nevada OD2A (NV-OD2A) program is focused on mortality data and on opioid prescribing data via NV PDMP. NV-OD2A supports Nevada's SUDORS, National Syndromic Surveillance Program (NSSP), and the NV PDMP.

⁴² State of Nevada Department of Health and Human Services, Nevada Overdose to Action, Lawson Institute. Suspected Nevada Drug Overdose Surveillance Monthly Report: October 2021: Statewide Report. Available at: https://nvopioidresponse.org/wp-content/uploads/2019/05/opioid-surveillance-ianuary-2022-statewide.org/

⁴³ State of Nevada Department of Health and Human Services Opioid Dashboard. Available at: https://app.powerbigov.us/view?r=eyJrljoiODQ2MjJjMjktOWE5NC00MThmLTlkMmEtYzZjMDU0YWU3MmUyliwidCl6ImU0YTM0MGU2LWI4OWUtNGU2OC04ZWFhLTE1NDRkMicwMzk4MCJ9

⁴⁴ State of Nevada Division of Health Care Financing and Policy, Substance Use Disorder & Opioid Use Disorder in Nevada: Policy Analysis and Infrastructure Assessment Report, 2020.

⁴⁵ Ibid

⁴⁶ Centers for Disease Control and Prevention. "Drug Overdose, About OD2A." Available at: https://www.cdc.gov/drugoverdose/od2a/about.html

SUDORS captures fatal overdose data via death certificates, as well as coroner/medical examiner reports, which include post-mortem, toxicology, death scene investigations, route of drug administration, and other risk factors that may be attributed to a fatal overdose. All coroner/medical examiner offices currently report the following:

- Overdose deaths are defined as a death occurring in Nevada, where the decedent's
 place of residence is within the state and assigned an International Classification of
 Diseases 10 (ICD-10) code of X40–X44 (unintentional drug poisoning) or Y10–Y14 (drug
 poisoning of undetermined intent)
- · Deaths determined to be a drug overdose death by the coroner or medical examiner

NSSP data captures real-time non-fatal overdose data via hospital electronic health records. Overdoses are counted when the chief complaint and/or discharge diagnosis is associated with an overdose-related ICD-10 code. The NSSP data captures visits from 90%–95% of all Nevada EDs. This data is limited in that it only includes individuals who can get to an ED.

Nevada Overdoses

In 2019, Nevada ranked twenty-eighth in opioid overdose deaths and twentieth in opioid prescribing. ⁴⁷ In 2020, there were 541 opioid-related overdose deaths among Nevada residents (rate: 17.1 per 100,000). This is a significant increase from 374 in 2019 (rate: 12.0 per 100,000). Preliminary data from 2021 show 269 opioid-related overdose deaths among Nevada residents. Deaths from synthetic opioids (e.g., illicit fentanyl) increased in 2020, from less than 50 in 2010 to nearly 200 in 2020. ⁴⁸ According to additional data analysis, which includes accounting for overdose deaths from undetermined drugs, it is estimated that previous opioid overdose fatalities have been undercounted.

⁴⁷ State of Nevada Division of Health Care Financing and Policy. Substance Use Disorder & Opioid Use Disorder in Nevada: Policy Analysis and Infrastructure Assessment Report, 2020.

⁴⁸ Data received from the State of Nevada Department of Health and Human Services, January 27, 2022.

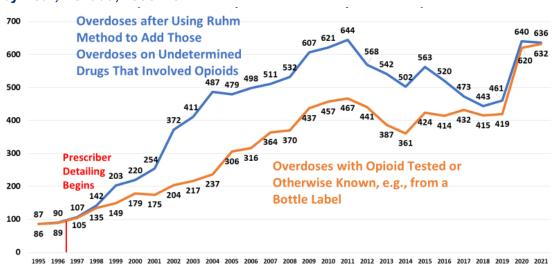


Figure 4. Ruhm-Adjusted Opioid Death Counts and the Portion with Drugs Identified by Year, Nevada, 1995–2021^{49,50}

First paralleling Keyes et al. (2022), we estimated OUD counts excluding fentanyl from 1999–2021 by dividing Nevada opioid overdose death counts, again excluding fentanyl, by the number of overdose deaths per OUD.⁵¹ Based on a meta-analysis of published ratios, we started with a divisor of 0.0052.⁵² The articles underlying this divisor preceded the passage of laws that allowed Emergency Medical Services (EMS) calls for drug overdose without fear of arrest and made the overdose reversal drug naloxone available without a prescription and often without charge. When Nevada adopted those interventions under SB 459 of 2015, it lowered the divisor. We reduced the divisor post-implementation by 26.9% starting in 2016 based on a study that found a Good Samaritan Law reduces the death rate by 15% and a naloxone access law reduces it by 14%.⁵³ We based a divisor for fentanyl on a study that found fatality risk among people with OUD was 1.62 times higher if the person used fentanyl. 2021 counts are provisional and may underrepresent actual numbers.⁵⁴

Deaths resulting from methamphetamine use increased from 4.4 to 13.7 per 100,000, with the highest prevalence among Black, non-Hispanic males and those between 50 years–59 years old. Stimulant prescriptions increased from 10.1 to 14.7 per 100 residents, with the highest prevalence among females aged 30 years–39 years.⁵⁵

In 2020, opioids contributed to 65.2% of drug-related overdose deaths. ⁵⁶ Of the opioid-related overdose deaths, 32.4% were due to illicitly manufactured fentanyl (IMF), 28.2% were due to prescription opioids, 15.7% were due to heroin, and approximately 5% were due to methadone. Opioid overdose deaths due to fentanyl increased by 227%

⁴⁹ NRS 433.736. "Requirements and procedures for statewide needs assessment." Available at: https://www.leg.state.nv.us/NRS/NRS-433.html#NRS433Sec736

⁵⁰ Ruhm CJ. "Corrected US opioid-involved drug poisoning deaths and mortality rates, 1999–2015," *Addiction*, Volume 113 Issue 7 (2018), pp. 1339–1344. Available at: https://www.ncbi.nlm.nih.gov/pubmed/29430760.

⁵¹ Keyes KM, Rutherford C, Hamilton A, Barocas JA, Gelberg KH, Mueller PP, Feaster DJ, El-Bassel N, Cerdá M. "What is the prevalence of and trend in opioid use disorder in the United States from 2010 to 2019? Using multiplier approaches to estimate prevalence for an unknown population size." *Drug and Alcohol Dependence Reports*, Volume 3, 100052 (2022).

⁵² Larney S, Tran LT, Leung J, Santo T Jr, Santomauro D, Hickman M, Peacock A, Stockings E, Degenhardt L. "All-Cause and Cause-Specific Mortality Among People Using Extramedical Opioids: A Systematic Review and Meta-analysis," *JAMA Psychiatry*, Volume 55 Issue 5 (2020), pp. 493–502. Note: Some ratios in the study, but not this one, count extra-medical users of drugs rather than OUDs per overdose death.

⁵³ McClellan C, Lambdin BH, Ali MM, Mutter R, Davis CS, Wheeler E, Pemberton M, Kral AH. "Opioid-overdose laws association with opioid use and overdose mortality," *Addict Behav*, Volume 86 (2018), pp. 90–95.

⁵⁴ Pearce L A, Min J E, Piske M, Zhou H, Homayra F, Slaunwhite A et al. "Opioid agonist treatment and risk of mortality during opioid overdose public health emergency: population based retrospective cohort study," *BMJ*, 2020; 368:m772.

⁵⁵ State of Nevada Department of Health and Human Services Opioid Dashboard. Available at: https://app.powerbigov.us/view?r=eyJrljoiODQ2MjJjMjktOWE5NC00MThmLTlkMmEtYzZjMDU0YWU3MmUyliwidCl6ImU0YTM0MGU2LWI4OWUtNGU2OC0 4ZWFhLTE1NDRkMjcwMzk4MCJ9

⁵⁶ State of Nevada Department of Health and Human Services, Nevada State Unintentional Drug Overdose Reporting System: Report of Deaths 2019 to 2020 – Statewide, 2020. Available at: https://nvopioidresponse.org/wp-content/uploads/2019/05/sudors_report_2019_2020.pdf

between 2019 and 2020. Data also identified a 275% increase in amphetamine-related unintentional overdose deaths. Table 4.4 below demonstrates the significant increases contributing to death in opioids, IMF, and amphetamines.⁵⁷

Table 4.4. Top substances contributing to death among unintentional or undetermined overdose related deaths in Nevada, 2019 to 2020

Substance*	2019	2020	Trend*
	N=510	N=788	
Opioids			
Any opioids	292	514	↑ 7 6.0%
IMF	78	255	↑ 226.9%
Heroin	103	124	↓ 20.4%
Prescription opioids	128	180	

Non-Opioids			1
Methamphetamine	264	376	
Benzodiazepines	89	168	
Alcohol	79	97	
Cocaine	52	86	
Diphenhydramine	24	34	
Gabapentin	23	45	
Kratom	16	24	
Amphetamine*	8	30	↑ 275.0%
	Polysubstance Abuse		
Opioid + Stimulants	125	210	
Opioid + Benzos	76	149	
Opioid + Alcohol	58	71	

^{*}Only statistically significant differences between 2019 and 2020 rates are included in this table. Source: SUDORS Statewide 2019–2020 report and 2020 regional reports. Overdose deaths were limited to Nevada resident deaths that occurred in Nevada with the underlying cause of death reported as X40–X44 or Y10–Y14. Data completeness is dependent on information documented at time of death.

Other Substances Contributing to Overdose Deaths

There has also been an increase in overdose deaths related to multiple substances. According to the CDC, although deaths involving only prescription opioids declined between

⁵⁷ Ibid.

2017 (276) and 2018 (235), heroin-involved deaths and those involving synthetic opioids other than methadone (mainly fentanyl and fentanyl analogs) remained stable, with 108 heroin deaths and 85 synthetic opioid deaths in 2018. However, from 2019 to 2020, overdose deaths involving one or more substances increased by 16% (from 263 to 473 overdoses). Overdoses due to stimulants and one or more other substances increased by 17% (147 to 248), with overdose deaths due to opioid and one or more substances increasing by only 4% (228 to 419), controlling for population growth.

There was an increase in overdose deaths involving both an opioid and a stimulant of one person per 100,000 in the Rural Behavioral Health Region and an increase from 0 to 7 people per 100,000 in the Southern Region from 2019–2020.⁶⁰ Clark County saw an 80% increase (3.8 to 6.8) while the Washoe Region reported a 21% increase (6.7 to 8.1), with percentages controlling for population growth.⁶¹

Unintentional overdose deaths involving multiple substances that include fentanyl and benzodiazepines saw a significant increase from 20 deaths in 2019 to 83 deaths in 2020. 62 Clark is the only behavioral health region that reported a similar increase in opioid and benzodiazepine overdose deaths from 2019 (39 deaths) to 2020 (101 deaths). Otherwise, polysubstance overdoses involving benzodiazepines remained relatively stable statewide.

Routes of Drug Administration

The routes of drug administration used by Nevadans who died of an overdose should also be discussed to inform targeted prevention and harm reduction efforts. In 2020, the most common route of administration used in drug-related overdose deaths was ingestion. The percentage of overdose deaths involving ingestion rose from 43.1% in 2019 to 44.4% in 2020. ^{63,64} The second most common route was smoking, which accounted for 21.0% of deaths in 2020. Snorting/sniffing-related overdose deaths increased by 215.4% between 2019 and 2020 from 26 deaths in 2019 to 82 in 2020.

Population Characteristics of Overdose Cases

Youth

As shown in Table 4.5, overdoses among the under 24-year-old population increased dramatically between 2019 and 2020. Overdose deaths among individuals under the age of 18 years increased from two deaths to 13 deaths (a 550% increase) and from 36 deaths to 93 deaths among those aged 18 years—24 years (a 158% increase).

⁵⁸ Wilson, N., Mbabazi, K., Puja, S., "Drug and Opioid-Involved Overdose Deaths — United States, 2017–2018," *MMWR Morb Mortal Wkly Rep*, Volume 69 (2020), pp. 290–297. Available at: https://www.cdc.gov/mmwr/volumes/69/wr/mm6911a4.htm

⁵⁹ Nevada State Opioid Response. *Nevada State Unintentional Drug Overdose Reporting System Polysubstance Report, 2019-2020* — *Statewide*. Available at: https://nyopioidresponse.org/wp-content/uploads/2019/05/sudgrs-polysubstance-report-2019-2020.pdf

⁶⁰ Ibid.

⁶¹ Ibid.

⁶² Ibid

⁶³ Note that the total number of overdoses in 2019 was 510 and in 2020 it was 788, therefore comparisons of the significance of the percent of increase should be interpreted with caution.

⁶⁴ State of Nevada Department of Health and Human Services. Nevada State Unintentional Drug Overdose Reporting System: Report of Deaths 2019 to 2020 — Statewide. Available at: https://nvopioidresponse.org/wp-content/uploads/2019/05/sudors_report_2019_2020.pdf

Racial/Ethnic Disparities

Evidence clearly shows that Black, Indigenous, and other people of color who use drugs or have SUDs experience disproportionately negative outcomes due to discriminatory systemic policies and practices. For example, people of color have less access to evidence-based treatment, receive lower quality of care, and are more likely to be punished for their substance use, compared to white people. In 2020, Nevada's diverse population included people who are Hispanic and Latino (28.7%), Black and African American (12.1%), Asian (11.4%), American Indian and Alaska Native (3.4%), and Native Hawaiian and Other Pacific Islander (1.7%), among others. ⁶⁵ Nevada is also home to many immigrants. In 2018, immigrants comprised nearly 20% of Nevada's population, half of whom were naturalized US citizens. Approximately 210,000 people in Nevada lacked a legal immigration status in 2016. 9% of individuals under the age of 65 years have disabilities, over 12% live in poverty, over 30% speak a language other than English at home, and 11% are uninsured, all of which are characteristics that also make the experience of health disparities more likely.

Nevada has 27 federally recognized tribes, each with separate reservations or colonies, and 97% of which are rural. 66 American Indian/Alaskan Native (Al/AN) make up 1.2% of Nevada's population and experience a variety of risk factors for disparities in SUDs and treatment, including higher unemployment, lower four-year high school graduation rates, and lower annual household income. According to United States Census Bureau aggregate data (2015–2019), the median income among those living on tribal lands is lower, and unemployment rates and poverty rates are higher compared to Nevada overall.

The overdose death rates for Al/AN people in Nevada (14.0 per 100,000) were higher than that of Hispanic (6.3 per 100,000) or Asian/Pacific Islander (3.2 per 100,000) Nevadans. From 2015–2020 negative health consequences and substance use rates among Al/AN people in Nevada were consistently high.⁶⁷

As shown in Table 4.5, from 2019–2020, the statewide percentage of drug-related fatal overdoses increased by 119.7% for Hispanic populations and 43.7% for white populations.⁶⁸ The majority of unintentional drug-related overdoses in Nevada in 2019 and 2020 occurred in white men, 25 years–64 years of age, with a high school diploma.

It is also important to note that while the rate of growth of the Hispanic population is projected to be 21% from 2021 to 2031 (more than twice that of the overall population [9.3%]), ⁶⁹ overdose deaths for this population have seen a statistically significant increase beyond that of people of Asian and Black races/ethnicities. The percentage of drug-related overdose deaths in people of Hispanic origin has increased by 120% from 2019 to 2020, and by 227% for fentanyl-related deaths. No other race/ethnicity categories have shown such a significant increase. ⁷⁰

⁶⁵ State of Nevada Division of Health Care Financing and Policy, Substance Use Disorder & Opioid Use Disorder in Nevada: Policy Analysis and Infrastructure Assessment Report, 2020.

⁶⁶ Ibid.

⁶⁷ Nevada Center for the Application of Substance Abuse Technologies, Nevada State Opioid Response, and Nevada Department of Health and Human Services. Nevada State Opioid Response Grant II, Year 1: September 20, 2020–September 29, 2021, Annual Performance Progress Report, 2021.

⁶⁸ State of Nevada Department of Health and Human Services, Nevada State Unintentional Drug Overdose Reporting System: Report of Deaths 2019 to 2020 – Statewide 2020. Available at: https://nvopioidresponse.org/wp-content/uploads/2019/05/sudors_report_2019_2020.pdf

⁶⁹ Griswold, T., Packham, J., Warner, J., & Etchegoyhen, L. Nevada rural and frontier health data book – tenth edition. University of Nevada, Reno, 2021.

⁷⁰ Larson Institute/Nevada Overdose to Action. 2020 Hispanic/Latinx Overdose, 2021.

Table 4.5. Statewide Drug-Related Overdose Death Demographics⁷¹

Table 4.5. Statewide Dru	g-Related Overdose		us T
Demographics			
Sex			
Male	326	538	
Female	184	250	
Race/Ethnicity			
Asian/Pacific Islander	18	19	
Black (non-Hispanic)	72	107	
Hispanic	66	145	↑ 119.7%
White	343	493	† 43.7%
Other	5	9	
Age			
<18 years	2	13	↑ 550.0%
18 years-24 years	36	93	↑ 158.3%
25 years-34 years	83	149	
35 years-44 years	99	144	
45 years–54 years	120	158	
55 years-64 years	126	162	
65+ years	44	69	
Education			
Less than high school	66	118	
High school/GED	271	391	
Some college	56	101	
Associates	31	62	
Bachelors	32	47	

*Only statistically significant differences between 2019 and 2020 rates are included in this table. Source: SUDORS Statewide 2019–2020 report and 2020 regional reports. Overdose deaths were limited to Nevada resident deaths that occurred in Nevada with the underlying cause of death reported as X40–X44 or Y10–Y14. Data completeness is dependent on information documented at time of death.

⁷¹ See Note 67 above.

Geography of Overdose Fatalities

Statewide and Regional Overdose Fatalities

From 2019–2020, the State experienced a 55% increase in drug-related overdose deaths, with overdose deaths attributable to opioids increasing by 76%. In 2020, 788 drug-related overdose deaths occurred, as shown in Table 4.6. Of those deaths, 65.2% were attributable to opioids.⁷²

In the Northern Behavioral Health Region⁷³ of the state, opioids were listed as the cause of death for 61% of overdose deaths and 67% of overdose deaths in the Southern Behavioral Health Region.⁷⁴

Table 4.6. State and Regional-Level Drug-Related Overdose Death Rates

	2019	2020	Percentage Change
State-Level			
Drug-related overdose deaths	510	788	↑ by 55%*
Overdose deaths attributable to opioids	292	514	↑ by 76%*
Region-Level: Northern			
Drug-related overdose deaths	172	219	↑ by 27%
Overdose deaths attributable to opioids	104	133	↑ by 28%
Region-Level: Southern			
Drug-related overdose deaths	338	569	↑ by 68%*
Overdose deaths attributable to opioids	188	381	↑ by 103%*

^{*}Indicates statistically significant difference between 2019 and 2020. Source: SUDORS Statewide 2019–2020 report and 2020 regional reports. Overdose deaths were limited to Nevada resident deaths that occurred in Nevada with the underlying cause of death reported as X40–X44 or Y10–Y14. Data completeness is dependent on information documented at time of death.

County-Level Overdose Fatalities

The University of Nevada, Reno School of Medicine, published the tenth edition of the Nevada Rural and Frontier Health Data Book in February 2021. This health data book categorizes Nevada counties as urban, rural, or frontier using the Nevada State Office of Rural Health's guidance.⁷⁵

Of the 17 counties within Nevada, three counties are classified as urban (Carson City, Clark County, and Washoe County); another three are classified as rural (Douglas County, Lyon County, and Storey County); and the other 11 counties are classified as frontier. This means over half of the counties (64.7%) within Nevada are considered frontier. While 90.9% of Nevada's population resides in urban areas, 13.1% of the state's land, the remaining 9.1%

⁷² State of Nevada Department of Health and Human Services, *Nevada State Unintentional Drug Overdose Reporting System: Report of Deaths 2019 to 2020 – Statewide* 2020. Available at: https://nvopioidresponse.org/wp-content/uploads/2019/05/sudors report 2019 2020.pdf

⁷³ Includes the following counties: Washoe, Carson City, Storey, Douglas, Lyon, Churchill, Mineral, Esmeralda, Lincoln, Humboldt, Pershing, Lander, Eureka, Fiko

⁷⁴ Includes the following counties: Clark, Nye, White Pine

⁷⁵ University of Nevada, Reno School of Medicine, *Nevada Rural and Frontier Health Data Book*, 2021.

of the population lives in rural or frontier counties, which spans 86.9% of the state's land, approximately 95,431 square miles.

With almost 9.1% of the population in rural or frontier counties, the State faces many challenges when it comes to ensuring access to resources and treatment in these areas, due to unique populations with specific needs. Rural and frontier counties tend to have older populations than urban counties, which generally results in a greater risk of death and disability within those counties. These counties also have a higher percentage of Nevada-born residents, at approximately 27.7% compared to 26.3% in urban counties.

While 75.5% of the population in rural and frontier counties is white, 17.3% of the population in these counties is Hispanic. Approximately 13.8% of the Nevada veteran population live in rural and frontier counties. Approximately 26.5% of the current prison population are incarcerated in rural or frontier counties. Income also tends to be lower in rural and frontier counties. In 2019, the average per capita income for rural and frontier counties was lower than that of urban counties by more than \$6,000 dollars per year (\$47,990 versus \$54,879).

The frontier counties of Mineral, Lincoln, Eureka, and Esmeralda, and the rural county of Storey, have the smallest populations (less than 5,000 persons) in Nevada. Lincoln County's opioid-related overdose death rate was 19.3 per 100,000 in 2020, one of the highest rates in Nevada. Due to low populations, the rate of opioid-related overdose death rates could not be reported for Storey, Eureka, and Esmeralda Counties (see Table 4.7). Of the remaining frontier counties, Douglas, Humboldt, Pershing, and Lander Counties all reported increases in the rate of opioid-related drug overdoses in 2020.

The three urban counties are home to over 90% of the population. Clark County is the largest urban county, by far, with a population of a little over 2.2 million persons. Although Carson City experienced a decrease in the rate of opioid-related overdose deaths, Clark and Washoe Counties experienced increases.

Rates of drug-related and opioid-related overdoses increased in nine of the 12 counties with reportable rates from 2019 to 2020, as seen in Table 4.7 below. Douglas, Elko, and Nye Counties experienced increases by at least 10 deaths per 100,000 in 2020. While the change in rate from 2019 to 2020 cannot be calculated for Lander, Lincoln, and Pershing Counties, due to the 2019 rate of zero or too low to report, it can be inferred that the rates have significantly increased because 2020 data are above zero and reportable.

Table 4.7. Drug-Related and Opioid-Related Overdose Death Rates⁷⁷

County	Drug-Related Overdose Death ounty Rates		Opioid-Related Overdose Death Rates			
	2019	2020	Change	2019	2020	Change
Carson City	26.6	19.5	↓ 7.1	16.0	8.8	↓ 7.2
Churchill	23.3	19.3	↓ 4.0	19.4	15.5	↓ 3.9

⁷⁶ State of Nevada Department of Health and Human Services. Suspected Nevada Drug Overdose Surveillance Monthly Report, January 2022: Statewide Report.

⁷⁷ State of Nevada Department of Health and Human Services, *Nevada State Unintentional Drug Overdose Reporting System: Report of Deaths 2019 to 2020 – Statewide 2020.* Available at: https://nvopioidresponse.org/wp-content/uploads/2019/05/sudors_report_2019_2020.pdf

County	Drug-Related Overdose Death Rates		Opioid-Related Overdose Death Rates			
	2019	2020	Change	2019	2020	Change
	19.2	24.5	个 5.3	11.0	16.6	↑ 5.6
Elko	5.5	12.7	↑ 7.2	1.8	12.7	↑ 10.9
Eureka	_	_	_	_	_	_
Lincoln	_	19.3	↑ *	_	19.3	^ *
Lyon	33.4	20.7	↓ 12.7	21.1	12.1	↓ 9.0
Mineral	21.7	_	↓ *	21.7	_	↓ *
Nye	22.7	26.6	↑ 3.9	10.3	20.5	↑ 10.2
Pershing	_	14.4	↑ *	_	14.4	^ *
Storey	_	_	_	_	_	_
Washoe	27.9	31.9	↑ 4.0	16.8	22.1	↑ 5.3
White Pine	28.3	28.4	↑ 0.1	18.8	9.5	↓ 9.3

Source: Suspected Nevada Drug Overdose Surveillance Monthly Report January 2022, Statewide Report. Data include accidental poisonings, intentional self-poisonings, and assault by drug poisonings, and drug poisoning of undetermined intent for drug-related overdose deaths and where any of the following opioid-related substances contributed to the cause of death: opium, heroin, natural and semi-synthetic opioids, methadone, synthetic opioids, and other/unspecified opioids.

Note: "—" indicates data where the rate may be 0 or was suppressed due to low counts. "*" indicates a change in the rate could not be calculated

Availability of Opioids and Other Drugs

Polysubstance use in Nevada has been on the rise from 2019 to 2020. ⁷⁸ The Nevada HIDTA found several polysubstance issues when reviewing both drug trafficking and use in the state. ⁷⁹ The HIDTA notes various combinations of fentanyl available. The most common combination reported was fentanyl-laced pills combined with oxycodone, as well as fentanyl-laced pills combined with Xanax. According to the DEA 2020 National Drug Threat Assessment, illicit fentanyl presents a major concern in the ongoing opioid crisis in the United States. The National Drug Helpline placed Nevada on "red alert" status for increased risk of death from overdose, and in April of 2022, the DEA released a letter warning states of mass overdose events caused by fentanyl-laced drugs which the victims did not know contained fentanyl.

Stimulants

Methamphetamine is in abundant supply due to the low cost of making the drug. Although the overall rate of methamphetamine arrests accounted for 61% of all drug-related arrests in

⁷⁸ Nevada State Opioid Response. Nevada State Unintentional Drug Overdose Reporting System Polysubstance Report, 2019-2020 — Statewide. Available at: https://nvopioidresponse.org/wp-content/uploads/2019/05/sudors-polysubstance-report-2019-2020.pdf

⁷⁹ Nevada HIDTA Investigative Support Center. 2021 Threat Assessment, 2021.

Las Vegas, these arrests declined by 11% from 2019 to 2020.⁸⁰ As evident in Table 4.2, methamphetamine use in Nevada is estimated to be higher than national estimates.

The age range accounting for most of the methamphetamine-related arrests were adults aged 25 years—34 years, followed closely by adults aged 35 years—44 years. Data received from both the Clark County Office of the Coroner/Medical Examiner and the Washoe County Regional Medical Examiner's Office indicate that methamphetamine is still the most prevalent illicit drug encountered in overdose deaths, followed by fentanyl in 2020. They also indicate that heroin, cocaine, and methylenedioxy-methamphetamine were attributed to increases in overdose deaths.

Geography Contributing to Availability

The geography of Nevada and the surrounding areas contribute to the availability and distribution of opioids. Nevada has primarily desert landscape with many mountain ranges. The large expanse of the interstate highway through frontier and rural areas provides a direct route for drug traffickers to move and sell drugs. Highways have minimal traffic which allow for transportation of narcotics on interstates that connect to California, Utah, Arizona, and other areas on less traveled transportation routes.

In addition, Las Vegas presents a unique challenge with its high occurrence of gaming, money laundering, and drug trafficking. Initially, the PHE slowed the pace of drug trafficking into the United States. However, the threat of illicit drugs, including the rates of overdoses, persisted as traffickers adapted and as drug compositions like fentanyl became more potent. Additionally, during the lockdown, drug dealers were able to turn to the dark web to sell and purchase drugs and other illicit commodities.

Many of the substances coming into the state originate in Mexico and are brought across the border with personal and commercial vehicles. Mexican drug trafficking organizations continue to be the predominant source of supply for the primary substance types in Nevada. It is anticipated that the Mexican drug trafficking organizations in Nevada will continue to utilize violence to expand and maintain their operations and control within an area.

⁸⁰ Ibid.

Technology Contributing to Availability

As drug traffickers become more technologically well-informed, the use of the dark web for drug trafficking will become more common and increase access to illegal substances. Other methods of drug trafficking that continue to become increasingly common include Snapchat and Instagram, particularly for fentanyl-laced pills.

Gaps in Opioid Data

- Reports indicating duplication of individuals and appropriateness of prescribing in the PDMP
- PDMP reporting for other drugs that are being co-prescribed along with opioids, such as gabapentin
- Single-point of information-gathering for comprehensive aspects of Nevada-based opioid data, including other commonly co-occurring substances
- Demographic-based reports indicating characteristics of people more likely to receive aberrant prescriptions for opioids
- Race/ethnicity data and indicators of membership in special populations in all opioid-related data (special populations include veterans, homeless population, pregnant women, youth, LGBTQ+, juvenile justice, and children in the child welfare system)

SUD and Co-Occurring Behavioral Health and Comorbid Physical Health Conditions

Co-Occurring Behavioral Health Disorders

Co-occurring mental illness and OUDs are common in both adults and children.⁸¹ It is unclear whether the comorbidity of the conditions results from common risk factors for both, from mental illness increasing the likelihood of developing OUD (such as through self-medication of symptoms), or from substance use contributing to mental illness through physiological changes. Roughly half of the people who have a mental illness can expect to develop a SUD in the future, and about half of those with SUDs can expect to develop a mental illness.⁸²

Although less often studied, comorbidity appears to be high between opioids and both anxiety and stress-related disorders and major depression. Numerous studies have found a higher chance of comorbidity with mental health diagnoses among people with OUDs than those without. One study reported that more than half of the annual opioid prescriptions

⁸¹ National Institute on Drug Abuse. *Part 1: The Connection Between Substance Use Disorders and Mental Illness*, 2021. Retrieved from https://nida.nih.gov/publications/research-reports/common-comorbidities-substance-use-disorders/part-1-connection-between-substance-use-disorders-mental-illness

⁸² Ibid

across the country are given to individuals with depression or anxiety. Additionally, people suffering from mental health disorders are more likely to use opioids in the long-term. SAMHSA reports that over a third of people who seek treatment for opioid use have a co-occurring mental health diagnosis.

As many as 43% of people with an OUD who are in treatment for the OUD also have symptoms of another mental health disorder such as anxiety or depression. Comorbidities can affect treatment and prognosis, as well as risk for disorders. People who have bipolar disorder in particular experience more difficulty with recovery; and groups with anxiety, depression, and bipolar disorder all experience more significant physical and psychological symptoms than do people without a comorbid mental health diagnosis. Conversely, having a mental disorder (e.g., personality disorder, mental illness, or another SUD) greatly increases the risk of non-medical opioid use. People who have both an OUD and a comorbid mental health condition are at higher risk of self-harm, especially when they have previously experienced trauma.

A national cross-sectional study found that approximately 19% of adults with a behavioral health disorder also used opioids, and 16% of individuals who have a behavioral health disorder receive over half of all opioids prescribed in the US in 2017.⁸⁵

In 2020, approximately 34.5% of individuals who died due to a drug-related overdose in Nevada had a co-occurring mental health problem.⁸⁶ Of the drug-related overdose deaths of people of Hispanic origin, 25% reported a prior mental health problem while 7% reported a non-alcohol-related substance use issue.⁸⁷

Washoe County Mental Health court reported that 86% of mental health court participants had a co-occurring SUD, which is consistent with the estimate that 75% of Nevada's mentally ill offenders have co-occurring mental health and SUDs. 88 While data are available indicating whether a co-occurring mental health condition was present, information is limited on the types of behavioral health conditions, and the demographics of those individuals are not available. This is primarily due to how overdose deaths are reported.

Suicide

As of 2019, Nevada ranked seventh in the nation for the highest number of suicides, with a rate of 19.8 per 100,000 persons. ⁸⁹ Over 600 people die by suicide each year in Nevada, with approximately 12% occurring in youth.

⁸³ Goldner EM, Lusted A, Roerecke M, Rehm J, & Fischer B. "Prevalence of Axis-1 psychiatric (with focus on depression and anxiety) disorder and symptomatology among non-medical prescription opioid users in substance use treatment: systematic review and meta-analyses," *Addict Behav*, Volume 39 Issue 3 (2014), pp. 520–531.

⁸⁴ Zhu, Y., Mooney, L.J., Yoo, C., Evans, E.A., Kelleghan, A., Saxon, A.J., Curtis, M.E., & Hser, Y. "Psychiatric comorbidity and treatment outcomes in patients with opioid use disorder: Results from a multisite trial of buprenorphine-naloxone and methadone," *Drug Alcohol Dependence*, Volume 228 (2021).

⁸⁵ Davis, M.A., Lin, L.A., Liu, H. & Sites, B.D. "Prescription opioid use among adults with mental health disorders in the United States," *Journal of the American Board of Family Medicine*, Volume 30 Issue 4 (2017), pp. 407–417.

⁸⁶ Nevada State Opioid Response, *Nevada State Unintentional Drug Overdose Reporting System: Report of Deaths 2019 to 2020 – Statewide*. Available at: https://nyopioidresponse.org/wp-content/uploads/2019/05/sudors_report_2019_2020.pdf

⁸⁷ Larson Institute/Nevada Overdose to Action. 2020 Hispanic/Latinx Overdose, 2021.

⁸⁸ State of Nevada Division of Health Care Financing and Policy, Substance Use Disorder & Opioid Use Disorder in Nevada: Policy Analysis and Infrastructure Assessment Report, 2020

⁸⁹ State of Nevada Department of Health and Human Services: Office of Analytics, Youth Suicide: Behaviors and Circumstances, Nevada 2020, February 2022. Available at:

https://dhhs.nv.gov/uploadedFiles/dhhsnvgov/content/Programs/Office of Analytics/Youth%20Suicide%20Behaviors%20and%20Circumstances%20Nevada%20202.pdf

There is limited data available for suicides that involve drugs, particularly opioid overdoses. Information about death from suicide can often be challenging due to the variation in methods hospitals use for medical record documentation.

SUDORS data demonstrates that in 2020, 9.9% of those who died due to a drug-related overdose had a history of suicidal thoughts, plans, or attempts, and 6.1% had a history of attempting suicide.⁹⁰ In 2019, suicide was the leading cause of death for those ages 10 years–17 years, and the second leading cause of death for those ages 18 years–24 years.⁹¹ From 2017 to 2020, youth suicide rates were highest in males (75.3%), occurring mostly in white and Hispanic populations (46.8% and 28.6%, respectively).

Suicide ranks as the ninth primary cause of death among veterans in the United States. Approximately 2% of veteran deaths in Nevada were due to suicide between 2017 and 2020. Prom 2016 to 2020, about 88% of veterans who died by suicide were white, 5% were Black, and 3% were Hispanic. Veteran suicides are occurring at the highest rate among individuals 20 years—34 years of age. SUDORS data indicated that 6.6% of drug-related overdose deaths occurred in active-duty military members or veterans, although the delineation between active and veteran cannot be delineated due to the method of data capture.

In 2019, the National Institute on Drug Abuse and the National Institute of Mental Health collaborated to highlight the relationship between suicide deaths and the opioid crisis and called for collaborative care models to treat people for both OUD and co-occurring mental illness. Nevada's consistently high rankings for suicide deaths underscores the need to attend to both.

Co-Occurring SUDs

As noted previously, polysubstance use in Nevada has been on the rise from 2019 to 2020. Overdose deaths involving one or more substances increased by 16%, with substances including opioid and one or more substances having increased by 4%, and stimulants and one or more other substances having increased by 17%.⁹³

Nevada recognized the need to address polysubstance use as part of its response to the opioid crisis. The Las Vegas-based Eighth Judicial Medication-Assisted Treatment (MAT) Re-entry Court has expanded the population they can serve with State Opioid Response (SOR) II funds, allowing them to enroll individuals with a stimulant use disorder into the program. The first client was admitted into this program in March 2021. 94

The need for additional treatment options for polysubstance use persists. Although initial steps have been taken, an additional review of existing treatment options for best practices for those using multiple substances will assist in improved treatment options and outcomes. Gold standard options for treatment of opioids, such as MAT, do not address the additional

⁹⁰ State of Nevada Department of Health and Human Services, Nevada State Unintentional Drug Overdose Reporting: Report of Deaths 2019 to 2020 – Statewide. Available at: https://nvopioidresponse.org/wp-content/uploads/2019/05/sudors_report_2019_2020.pdf

⁹¹ See Note 88 above.

⁹² State of Nevada Department of Health and Human Services, Office of Analytics, Special Surveillance Report Veteran Suicide, November 2021. Available at: https://dhhs.nv.gov/uploadedFiles/dhhs.nv.gov/content/Programs/Office of Analytics/Veteran%20Suicide%20Report%20November%202021.pdf

⁹³ Nevada State Opioid Response. *Nevada State Unintentional Drug Overdose Reporting System Polysubstance Report, 2019-2020 — Statewide*. Available at: https://nvopioidresponse.org/wp-content/uploads/2019/05/sudors-polysubstance-report-2019-2020.pdf

⁹⁴ Nevada Center for the Application of Substance Abuse Technologies, Nevada State Opioid Response, and Nevada Department of Health and Human Services, Nevada State Opioid Response Grant II, Year 1: September 20, 2020-September 29, 2021, Annual Performance Progress Report, 2021.

needs of individuals with methamphetamine or other addictions, which will need to be addressed simultaneously during treatment.

Physical Health Comorbidities

SUD is often accompanied by physical health conditions. The National Institute of Drug Abuse found that chronic pain conditions, cancer, and heart disease are common physical health disorders in those with SUDs. ⁹⁵ Chronic pain conditions, tobacco use, and infectious disease are strong contributors to SUDs, especially OUD.

Chronic Conditions

The CDC found that individuals with chronic conditions who experience chronic pain (e.g., cancer, stroke, asthma, and obesity) have a higher likelihood of receiving one or more opioid prescriptions and, therefore, are at a higher risk of developing an OUD. 96 In fact, patients with two or more chronic conditions accounted for over 90% of opioid-related hospitalizations from 2011 to 2015.97

More than 30% of individuals in the US have some form of an acute or chronic pain disorder. ⁹⁸ Approximately 10% of people with chronic pain disorders misuse prescription opioids. ⁹⁹ The Nevada DHHS Office of Analytics PDMP Dashboard provides the Top 10 ICD-10 diagnoses in which an opioid was prescribed for less than 30 days, greater than 90 days, and 30 days–90 days. As depicted in the PDMP Dashboard (Table 4.8 below), chronic pain disorders (e.g., dorsalgia, nerve pain, joint/muscle pain) are the top diagnoses for opioid prescriptions. ¹⁰⁰ Chronic pain conditions can also be exacerbated by behavioral health conditions, such as depression and anxiety, ¹⁰¹ which increases a person's risk for developing SUD.

⁹⁵ National Institute on Drug Abuse. Common Comorbidities with Substance Use Disorders Research Report, 2020.

⁹⁶ Rajbhandari-Thapa J, Zhang D, Padilla HM, Chung SR. "Opioid-Related Hospitalization and Its Association with Chronic Diseases: Findings from the National Inpatient Sample, 2011–2015," *Prev Chronic Dis*, Volume 16 (2019).

⁹⁷ US Department of Labor, "Risk Factors for Opioid Misuse, Addiction, and Overdose." Available at: https://www.dol.gov/agencies/owcp/opioids/riskfactors

⁹⁸ Longo, D. "Opioid Abuse in Chronic Pain – Misconceptions and Mitigation Strategies," *New England Journal of Medicine*, Issue 374 (2016), pp. 1253–1263. Available at: https://www.nejm.org/doi/pdf/10.1056/NEJMra1507771?articleTools=true

⁹⁹ National Institute on Drug Abuse, *Common Comorbidities with Substance Use Disorders Research Report*, accessed February 2022. Available at: https://nida.nih.gov/publications/research-reports/common-comorbidities-substance-use-disorders/part-2-co-occurring-substance-use-disorder-physical-comorbidities

¹⁰⁰ State of Nevada Department of Health and Human Services Office of Analytics, *Nevada Prescription Drug Monitoring Program Nevada 2017–2022*. Available at:

 $[\]frac{\text{https://app.powerbigov.us/view?r=eyJrljoiYjgyYzkyMzctNDg0OS00ZGY1LWJiMWYtM2E0NDlkZj10MmEyliwidCl6ImU0YTM0MGU2LWI4OWUtNGU2OC04ZWFhLTE1NDRkMjcwMzk4MCJ9}{\text{WFhLTE1NDRkMjcwMzk4MCJ9}}$

¹⁰¹ National Institute on Drug Abuse. Common Comorbidities with Substance Use Disorders Research Report. 2020

Table 4.8 Top 10 Diagnoses for Opioid Prescriptions with Supplies less than 30 Days, Greater than 90 Days, and 30 Days–90 Days¹⁰²

Less than 30 Days	Greater than 90 Days	30 Days–90 Days
 Diseases of the nervous system, pain not elsewhere classified Dorsalgia Other joint disorder, not elsewhere classified Thoracic, thoracolumbar, and lumbosacral intervertebral disc disorders Dental caries Spondylosis Diseases of pulp and periapical tissues Pain, unspecified Abdominal and pelvic pain Opioid-related disorders 	 Dorsalgia Other joint disorder, not elsewhere classified Thoracic, thoracolumbar, and lumbosacral intervertebral disc disorders Diseases of the nervous system, pain not elsewhere classified Migraine Neuralgia Other and unspecified osteoarthritis Spondylosis Other spondylopathies Polyosteoarthritis 	 Dorsalgia Thoracic, thoracolumbar, and lumbosacral intervertebral disc disorders Spondylosis Diseases of the nervous system, pain not elsewhere classified Other joint disorder, not elsewhere classified Intraoperative and post-procedural complications and disorders of musculoskeletal system, not elsewhere classified Cervical disc disorder with radiculopathy, unspecified cervical region Other spondylopathies Neuralgia Osteoarthritis of knee

Viral Infections

Individuals suffering from OUD who inject or administer drugs intravenously have a high rate of transmission and contraction of viruses such as hepatitis C, hepatitis B, and HIV. These viruses are often found in the OUD population. A recent Nevada report on HIV indicated that, in 2020, there were 15 new cases of HIV through injection drug use and 14 new cases through injection drug use combined with male-to-male sexual contact (MSM), most of which occurred in Clark County. Additionally, 754 Nevadans are known to be living with HIV transmitted through injection drug use, and 755 through MSM and injection drug use.

Hepatitis is a viral inflammatory disorder that often involves pain. Individuals with untreated hepatitis C may experience joint pain, and those with hepatitis B may experience joint and

¹⁰² State of Nevada Department of Health and Human Services Prescription Drug Monitoring Program Dashboard, data for 2021. Available at: https://modi-dark.talusanalytics.com/resource/nevada-prescription-drug-monitoring-dashboard/

¹⁰³ Centers for Disease Control and Prevention, "Persons who Inject Drugs: Infections Diseases, Opioids, and Injection Drug Use." Available at: https://www.cdc.gov/pwid/opioid-use.html#:~:text=A%20deadly%20consequence%20of%20the,cause%20heart%20infections%20(endocarditis%20).

¹⁰⁴ State of Nevada Department of Health and Human Services, Division of Public and Behavioral Health, Office of HIV and Office of Analytics, *Nevada 2020 HIV Fast Facts*. 2020

abdominal pain. Individuals who contract HIV may also experience joint and muscle pain due to inflammation. Therefore, not only are people who use opioids through injection or intravenously at risk for contracting these diseases, but chronic pain associated with the diseases increases the likelihood of opioid misuse.

Bacterial Infections

In the July 2017 edition of the CDC's Morbidity and Mortality Weekly Report, the CDC studied the bacterial and fungal infections of persons who inject or use drugs intravenously in Western New York, an area with a high rate of opioid overdoses. Bacterial and fungal infections, such as infective endocarditis, osteomyelitis, pneumonia, empyema, septic arthritis infections, central nervous system abscesses, and skin and soft tissue infections are associated with SUDs. Approximately 74% of the opioid users included in the study had infections in the skin and soft tissue. Approximately 24% of the people who use opioids with these types of infections were hospitalized for at least 30 days. Data limitations of the study include an underestimate of bacterial and fungal infections because some individuals do not seek care; therefore, there is a lack of outpatient visit information. For those who do seek care, medical records do not always specify the route of drug administration.

While not specific to Nevada, the study provides insight into the type of infections that could develop, interventions that could help to avoid these types of infections, and the cost of care that is associated with these infections. The CDC notes that although the study is limited to a small population, that does not lessen the point that these skin and tissue infections could be prevented by using proper hand hygiene and cleaning the site prior to injection. Education regarding hygiene and safe equipment could have a positive impact on these rates.

Also in Nevada, the number of annual cases of congenital syphilis, another bacterial infection commonly associated with injection drug use, has risen by 12%¹⁰⁸ between 2019¹⁰⁹ (114.7 per 100,000 live births) and 2020¹¹⁰ (131.2 per 100,000 live births). Nevada has consistently ranked fourth in the nation for rates of reported congenital syphilis in 2019 and 2020.

¹⁰⁵ Hartnett, K., Jackson, K., et al., "Bacterial and Fungal Infections in Persons Who Inject Drugs – Western New York, 2017" MMWR Morb Mortal Wkly Rep, Volume 68 Issue 26 (2019), pp. 583–586. Available at: https://www.cdc.gov/mmwr/volumes/68/wr/pdfs/mm6826a2-H.pdf

¹⁰⁶ McCarthy, N., Baggs, J., See, I., Reddy, S.C., Jernigan, J.A., Gokhale, R.H. & Fiore, A.A. "Bacterial Infections Associated with Substance Use Disorders, Large Cohort of United States Hospitals, 2012–2017." *Clinical Infectious Diseases*, Volume 71 Issue 7 (2020), pp. e37–e44. Available at: https://academic.oup.com/cid/article/71/7/e37/5697426

¹⁰⁷ Ibid

¹⁰⁸ Casado, F. "Cases of babies born with syphilis rise in Nevada in 2020." Kolo TV, April 19, 2022, accessed May 2, 2022. Available at: https://www.kolotv.com/2022/04/19/cases-babies-born-with-syphilis-rise-nevada/

¹⁰⁹ Centers for Disease Control and Prevention, "Sexually Transmitted Disease Surveillance 2019, Table 40. Congenital Syphilis — Reported Cases and Rates of Reported Cases by State, Ranked by Rates, United States, 2019." Available at: https://www.cdc.gov/std/statistics/2019/tables/40.htm

¹¹⁰ Centers for Disease Control and Prevention, "Sexually Transmitted Disease Surveillance 2020, Table 20. Congenital Syphilis — Reported Cases and Rates of Reported Cases by State, Ranked by Rates, United States, 2020." Available at: https://www.cdc.gov/std/statistics/2020/tables/20.htm

Gaps Related to SUD and Co-Occurring Behavioral and Physical Health Conditions

- Data that accurately capture co-occurring behavioral health and physical health conditions within Nevada's OUD population
- Zero Suicide Initiative is progressing, but still lacking in sufficient training on suicide signs, risk factors, and evidence-based interventions applicable to suicide and substance use. Efforts are needed in the school system, for parents, for law enforcement, and for other community partners
- Data on health outcomes, especially longitudinal data stratified according to population characteristics
- Data on co-occurring substance use and treatment access for individuals using multiple substances
- Capacity for crisis intervention in the community rather than in EDs and inpatient

COVID-19 PHE Impact

The data presented in this report are as current as available and, therefore, include data collected during the COVID-19 PHE. The impact of COVID-19 on the opioid epidemic is mixed, with significant increases in overdoses and overdose deaths across the country, and yet reports of less substance use during the PHE per the 2020 NSDUH. The NSDUH demonstrates that rising numbers during the PHE are not necessarily due to increasing use among those already using opioids. Figure 5 shows that most respondents reported using drugs other than alcohol about the same or less than they had prior to COVID-19.

¹¹¹ Substance Abuse and Mental Health Services Administration. Key Substance Use and Mental Health Indicators in the United States: Results from the 2020 National Survey on Drug Use and Health. 2021.

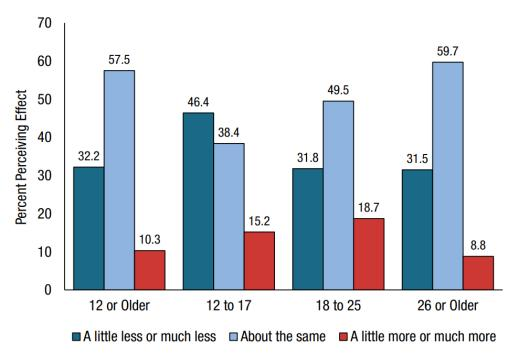


Figure 5. Perceived COVID-19 PHE Effect on Drug Use: Among Past Year Users of Drugs Other than Alcohol Aged 12 Years or Older; Quarter 4, 2020. 112

Note: Use of drugs other than alcohol included the use of marijuana, cocaine (including crack), heroin, hallucinogens, inhalants, or methamphetamine in the past year or any use (i.e., not necessarily misuse) of prescription pain relievers, tranquilizers, stimulants, or sedatives in the past year. Drugs other than alcohol did not include tobacco products or nicotine vaping.

Note: The percentages do not add to 100 percent due to rounding.

As shown in Figure 5, the Survey reported that in Quarter 4 of 2020:

- Among people aged 12 years or older who used drugs other than alcohol in the past year, about one in three perceived that they used these drugs "a little less or much less" than they did before the COVID-19 PHE began, and more than half (57.5% or 60.6 million people) perceived that they used these drugs "about the same" as they did before the COVID-19 PHE began. An estimated 10.3% of past year users of drugs other than alcohol (or 10.9 million people) perceived that they used these drugs "a little more or much more" during the COVID-19 PHE than they did before. It is not known, however, whether people who reduced or increased their use of these drugs will return to their earlier levels of use over time.
- Nearly half of adolescents aged 12 years to 17 years who used drugs other than alcohol
 in the past year (46.4% or 2.0 million people) perceived that they used these drugs "a
 little less or much less" than they did before the COVID-19 PHE began. This percentage
 among adolescents was higher than the corresponding percentages among young adults

¹¹² Substance Abuse and Mental Health Services Administration. Key Substance Use and Mental Health Indicators in the United States: Results from the 2020 National Survey on Drug Use and Health, 2021. (page 50). Available at: https://www.samhsa.gov/data/sites/default/files/reports/rpt35325/NSDUHFFRPDFWHTMLFiles2020/2020NSDUHFFRPDFW102121.pdf

aged 18 years to 25 years (31.8% or 4.2 million people) and those aged 26 years or older (31.5% or 27.7 million people) who used these drugs. In relation to perceived reductions in alcohol use, these adolescents could increase their use of other drugs, as they have more opportunities to engage in social activities with peers.

Adolescents and young adults who used drugs other than alcohol in the past year were more likely than their counterparts aged 26 years or older to perceive that they used these drugs "a little more or much more" than they did before the COVID-19 PHE. Specifically, 15.2% of adolescents (or 665,000 people) and 18.7% of young adults (or 2.5 million people) perceived that they used these drugs "a little more or much more" than they did before the COVID-19 PHE began. In comparison, 8.8% of adults aged 26 years or older who used drugs other than alcohol in the past year (or 7.7 million people) perceived that they used these drugs "a little more or much more" than they did before the COVID-19 PHE.

In 2020, health service utilization for conditions other than those related to COVID-19 decreased, particularly during the first months of the PHE and into 2021. 113 It is significant that opioid-related ED visits increased during this period when individuals were, for the most part, not accessing services. It suggests that the decreased utilization of outpatient services and/or the effects of the PHE could have driven some of the ED utilization presented later in the report. The survey above suggests that these may be among a mix of people who are new to opioid use and those who have continued use from before the PHE.

Finally, felony admissions for drug possession dropped nearly 17% during the PHE, while the justice system saw a 20% increase in admissions among people with behavioral health treatment needs. 114

In Summary: Opioid Impact in Nevada

The impact of the opioid epidemic in Nevada, from opioid and polysubstance use, to co-occurring behavioral health and physical condition comorbidity, overdose, and ED and hospital utilization, is just beginning to be fully understood with the data and analyses that are available. The impact of the COVID-19 PHE on the opioid epidemic made trends more difficult to identify. Although the data is somewhat limited, it is feasible to identify recommendations based on gaps identified in this section.

Findings and Gaps Summary

- Nevada experienced serious impacts of the opioid epidemic over the last 10 years. In 2019, Nevada ranked twenty-eighth in opioid overdose deaths and twentieth in opioid prescribing. Opioid and polysubstance use is increasing rapidly, with alarming increases in subsequent deaths from suicide and overdose. The National Drug Helpline placed Nevada on "red alert" status for increased risk of death from overdose.
- Health disparities are not fully understood and require high-priority attention. Capturing race/ethnicity, as well as population data, would provide insights into health equity. These

¹¹³ State of Nevada Division of Health Care Financing and Policy, Substance Use Disorder & Opioid Use Disorder in Nevada: Policy Analysis and Infrastructure Assessment Report. 2020.

¹¹⁴ Crime and Justice Institute, Nevada Sentencing Commission Presentation: "Impact of COVID 19 on Nevada's Prison Population: Project Update," September 2021.

- insights would support prioritizing populations and developing interventions that are designed for and meet specific needs of these populations.
- There are several contributors to the availability and distribution of substances: Nevada's location and geography, the increasing use of technology and digital means, and provider prescribing patterns. While opioid prescribing rates are declining, Nevada maintained a higher dispensing rate than the national average. It will be important for Nevada to capture diagnoses and other drugs co-prescribed with opioids. This insight would assist in a better understanding of the extent of appropriate and inappropriate provider prescribing patterns. The State could then collaborate with managed care organizations (MCOs) to develop and implement outcome-based programs to support appropriate provider prescribing and curb member behaviors that contribute to seeking multiple prescribers.
- Those with co-occurring behavioral health disorders and/or physical health comorbidities have a greater likelihood of receiving one or more opioid prescriptions and, subsequently, are at greater risk of developing OUD. Access to behavioral and physical health services in the state could be further assessed to ensure these services are available to those who need them in the way that they need to access them to proactively manage these types of conditions.

Section 5

Current System Addressing Opioids in Nevada

Nevada's multiple agencies and stakeholder groups are responsible for reducing harms related to opioid misuse, opioid overdose, and OUD through prevention, treatment, harm reduction, and recovery supports. The following section reviews the current system and identifies gaps in access and availability of programs and services that are likely contributing to vulnerabilities leading to adverse impacts of opioid misuse, opioid overdose, and OUD on the residents of Nevada.

Prevention

The SAMHSA recommends five steps and two guiding principles within its Strategic Prevention Framework ("Framework") that should be applied when planning prevention interventions and programs to decrease substance use-related risks and harm. The Framework's five steps include assessment, capacity, planning, implementation, and evaluation. Cultural competence and sustainability should be considered key principles in the five steps. The Framework offers jurisdictions a systematic approach to identifying and prioritizing specific problems, affected populations, protective factors, and resources; building community awareness, engagement, and capacity; selecting appropriate interventions and developing comprehensive project plans; implementing programs with fidelity and appropriate adaptations; and evaluating prevention programs.¹¹⁵

A range of evidence-based prevention strategies can be applied to reduce risks across a continuum of substance use, including preventing opioid misuse and OUD. Additionally, prevention efforts may be designed to offer universal, selective, or individualized interventions. For purposes of this report, three categories of prevention efforts are discussed: primary, secondary, and tertiary. Tertiary prevention efforts are primarily addressed in the context of harm reduction. The 2019 assessment of the overall Nevada behavioral health care system identified that prevention is at 84% unmet need/insufficient capacity statewide.¹¹⁶

Primary Prevention: Preventing Misuse and New Cases of OUD

Primary prevention aims to prevent disease or injury by avoiding exposure to the hazards that cause the disease or damage, altering behaviors that increase risks, and increasing

¹¹⁵ Substance Abuse and Mental Health Services Administration. *A Guide to SAMHSA's Strategic Prevention Framework*, 2019. Available at: https://www.samhsa.gov/sites/default/files/20190620-samhsa-strategic-prevention-framework-guide.pdf

¹¹⁶ State of Nevada Division of Health Care Financing and Policy. Substance Use Disorder & Opioid Use Disorder in Nevada: Policy Analysis and Infrastructure Assessment Report. 2020.

resistance to disease or injury if exposure does occur. In the context of OUD, primary prevention includes efforts to prevent opioid misuse and reduce risk of OUD if misuse does occur. Examples of primary prevention efforts include identifying and addressing adverse childhood experiences (ACEs), offering school-based prevention education, educating providers on safe prescribing practices, and implementing public education campaigns to increase awareness of ways to prevent opioid misuse and OUD. Nevada is implementing several evidence-based primary prevention efforts to prevent opioid misuse, opioid overdose, and OUD, which are discussed below; however, opportunities to expand prevention efforts in the state also exist. The 2019 system-wide assessment using SAMHSA's CAST identified prevention services as the second highest collective need for Nevada, based on a comparison of regional priorities.

Identifying and Addressing ACEs

A large body of evidence clearly shows that ACEs, such as physical and emotional abuse, neglect, or household dysfunction, are strongly correlated to a higher risk of substance misuse, SUDs, and other substance use-related harms. Among people with OUD, ACEs are positively correlated with overdose, injection drug use, and earlier age of opioid initiation. ACEs impact people across the lifespan and can lead to an earlier death. Prevention and early identification of ACEs and interventions to address childhood trauma are recommended to prevent substance use and other health-related risks among youth and adults across the lifespan.

Impact of ACEs on Youth in Nevada¹²⁶

The Youth Risk Behavior Survey (YRBS) is a national surveillance system established in 1991 by the CDC to monitor the prevalence of health risk behaviors among youth. ¹²⁷ In Nevada, YRBS data are routinely collected from high school and middle school students. Concerningly, Nevada YRBS data show that among students with three or more ACEs, rates of ever taking prescription pain medicine without a prescription or differently than prescribed are high and are similar to rates of ever smoking cigarettes. Among high school students, rates of ever taking prescription pain medicine are higher than ever smoking cigarettes

¹¹⁷ Substance Abuse and Mental Health Services Administration, Center for the Application of Prevention Technologies. "Primary, Secondary and Tertiary Prevention Strategies & Interventions for Preventing NMUPD and Opioid Overdose across the IOM Continuum of Care," (n.d.). Available at: https://cadcaworkstation.org/public/DEA360/Shared%20Resources/Root%20Causes%20and%20other%20research/Crosswalk%20PST_USI_models%20with%20NMUPD_PDO__%20examples_9_27_2016_revised.pdf

¹¹⁸ State of Nevada Department of Health and Human Services, Division of Public and Behavioral Health. *Nevada Substance Abuse Prevention and Treatment Agency. Capacity Assessment Report: Nevada*, 2019.

¹¹⁹ Rogers, C. J., Pakdaman, S., Forster, M., Sussman, S., Grigsby, T. J., Victoria, J., & Unger, J. B. "Effects of multiple adverse childhood experiences on substance use in young adults: A review of the literature," *Drug and Alcohol Dependence*, Volume 234 Issue 109407 (2022).

¹²⁰ Bryant, D. J., Coman, E. N., & Damian, A. J. "Association of adverse childhood experiences (ACEs) and substance use disorders (SUDs) in a multi-site safety net healthcare setting," *Addictive Behaviors Reports*, Volume 12 Issue 100293 (2020).

¹²¹ Stein, M. D., Conti, M. T., Kenney, S., Anderson, B. J., Flori, J. N., Risi, M. M., & Bailey, G. L. "Adverse childhood experience effects on opioid use initiation, injection drug use, and overdose among persons with opioid use disorder," *Drug and Alcohol Dependence*, Volume 179 (2017), pp. 325–329.

¹²² Felitti, V. J., Anda, R. F., Nordenberg, M. C., Williamson, D. F., Spitz, A. M., Edwards, V., Koss, M. P., & Marks, J. S. "Relationship of Childhood Abuse and Household Dysfunction to Many of the Leading Causes of Death in Adults: The Adverse Childhood Experiences (ACE) Study," *American Journal of Preventive Medicine*, Volume 13 Issue 4 (1998), pp. 245–258.

¹²³ See Note 120 above.

¹²⁴ See Note 121 above.

¹²⁵ Centers for Disease Control and Prevention. *Preventing Adverse Childhood Experiences: Leveraging the Best Available Evidence*, 2019. Available at: https://www.cdc.gov/violenceprevention/pdf/preventingACES.pdf

¹²⁶ Additional results from ACEs and YRBS are included in Appendix D.

¹²⁷ Starcevich, K., Zhang, F., Clements-Nolle, K., Zhang, F., & Yang, W. University of Nevada, Reno. 2018 and 2020 Nevada Behavioral Risk Factor Surveillance System (BRFSS): Adverse Childhood Experiences (ACEs) Special Report.

(among high school students, 33.6% ever took prescription pain medicine compared to 31.7% who ever smoked cigarettes). 128

The Nevada Middle School YRBS is an anonymous and voluntary biennial survey of students in grades six through eight in public, charter, and alternative schools. The 2019 Nevada Middle School YRBS ACEs Special Report compared students' exposure to ACEs to health behaviors across five categories: behaviors that lead to unintentional injuries and violence, tobacco use, alcohol and other drug use, unhealthy dietary behaviors, and physical inactivity. Survey results showed that ACEs exposure was positively correlated to any substance use and substance use before the age of 11 years. Risk of suicide was also positively correlated to ACEs exposure among middle school students. Among students with three or more ACEs, 52% seriously considered dying by suicide, 34.7% made a plan for how they would die by suicide, and 25.5% attempted suicide in the 12 months prior to the survey. A graded dose response between the number of ACEs and likelihood of substance use and other health risk behaviors was present in the results; as the number of ACEs exposure increased, so did the likelihood of engaging in health risk behaviors. 129

The Nevada Middle School YRBS results showed that among middle school students with three or more ACEs:

- 62.3% ever drank alcohol and 29.8% drank alcohol for the first time before age 11 years
- 34.7% ever used marijuana and 8.4% tried marijuana for the first time before age 11 years
- 29.2% ever smoked cigarettes and 14.9% smoked cigarettes for the first time before age 11 years
- 25.9% ever took prescription pain medicine without a doctor's prescription or differently than prescribed
- 7.3% ever used synthetic marijuana
- 4.9% ever used ecstasy
- 4.7% ever used cocaine
- 3.2% ever used methamphetamines
- 2.5% ever used heroin¹³⁰

Similarly, exposure to ACEs was positively correlated to health risk behaviors, including substance use, among high school students in Nevada. The 2019 Nevada High School YRBS ACEs Special Report described survey data from a random sample of students in 99 high schools. ACEs scores were calculated for 4,939 youth who answered at least one

¹²⁸ Maxson, C. Lensch, T., Diedrick, M., Zhang, F., Peek, J., Clements-Nolle, K., & Yang, W. State of Nevada, Division of Public and Behavioral Health and the University of Nevada, Reno. (2019). 2019 Nevada Middle School Youth Risk Behavior Survey (YRBS): Adverse Childhood Experiences (ACEs) Special Report. https://scholarworks-dev.unr.edu/handle/11714/3254

¹²⁹ Maxson, C. Lensch, T., Diedrick, M., Zhang, F., Peek, J., Clements-Nolle, K., & Yang, W. State of Nevada, Division of Public and Behavioral Health and the University of Nevada, Reno. (2019). 2019 Nevada Middle School Youth Risk Behavior Survey (YRBS): Adverse Childhood Experiences (ACEs) Special Report. https://scholarworks-dev.unr.edu/handle/11714/3254

¹³⁰ Ibid.

ACEs-related question. Risk of suicide among high school students was positively correlated to ACEs exposure. Among high school students with three or more ACEs, 38.5% seriously considered dying by suicide, 33.7% made a plan for how they would die by suicide, and 19.7% attempted suicide in the 12 months prior to survey.

The High School YRBS results show that among high school students with three or more ACEs:

- 77.9% ever drank alcohol and 30.5% drank alcohol for the first time before age 13 years
- 56.3% ever used marijuana and 13.3% tried marijuana for the first time before age 13 years
- 33.6% ever took prescription pain medicine without a doctor's prescription or differently than prescribed
- 31.7% ever smoked cigarettes and 12.3% smoked cigarettes for the first time before age 13 years
- 13.5% ever used synthetic marijuana
- 9.9% ever used cocaine
- 8.6% ever used ecstasy
- 4.7% ever used methamphetamines
- 4.5% ever used heroin
- 3.2% ever injected illegal drugs¹³¹

Impact of ACEs on Adults in Nevada

The Behavioral Risk Factor Surveillance System (BRFSS), established by the CDC, collects data to monitor and assess the prevalence of chronic disease, health risk behaviors, and use of preventive services among adults through a national system of telephone surveys. The Nevada BRFSS is an annual anonymous voluntary telephone survey of adults aged 18 years or older. Like the Nevada YRBS ACEs Special Reports on middle and high school students, the 2018 and 2020 Nevada BRFSS ACEs Special Reports compared exposure to ACEs with health risk behaviors among Nevadan adults.

The BRFSS ACEs Special Report data show that 36.1% of all respondents experienced at least one ACE and 29.9% experienced three or more. Black non-Hispanic respondents (33.3%) and people who identified their race as Other (41.9%) were more likely to experience three or more ACEs compared to white, Asian, or Hispanic respondents. Adults

¹³¹ Maxson, C. Lensch, T., Diedrick, M., Zhang, F., Peek, J., Clements-Nolle, K., & Yang, W. State of Nevada, Division of Public and Behavioral Health and the University of Nevada, Reno. (2019). "2019 Nevada Middle School Youth Risk Behavior Survey (YRBS): Adverse Childhood Experiences (ACEs) Special Report." https://scholarworks-dev.unr.edu/handle/11714/3254

¹³² Centers for Disease Control and Prevention, 2020 BRFSS Data, 2020.

ages 18 years to 34 years were more likely to experience three or more ACEs compared to people 35 years and older. 133

Among adults with three or more ACEs:

- 28.6% reported ever using a prescription pain reliever in a way not directed by a doctor
- 24.9% reported they used marijuana or cannabis in the past 30 days
- 21.5% reported they binge drink
- 21.1% reported they took a prescription drug without a doctor's prescription
- 20.2% reported being current smokers
- 10.1% reported they drank heavily
- 3% reported using any illegal drug, not including marijuana, in the past 30 days¹³⁴

From 2003 to 2020, approximately 53% of Nevadans under the age of 35 years experienced at least one ACE, totaling over 1.7 million aggregate ACEs. It is estimated that 17.3% of Nevada residents ages 0 years–34 years have experienced the ACE of non-recreational opioid misuse by an immediate family member. 38% of all Nevada residents have experienced at least one ACE related to the opioid crisis. 135

Enhanced supports utilizing evidence-based practices, such as home visitation and strategies to address trauma and ACEs, are necessary for children and families impacted by substance misuse and SUDs including OUD or stimulant use disorder. Growing evidence shows that providing a family-focused approach will have beneficial effects on family members to support the recovery process and build resiliency and protective factors within the family structure. Family-focused programs being implemented in Nevada include SUD prevention and treatment, in-home skills-based parenting programs that include skills training, education, and counseling, Kinship Navigator Programs, residential parent-child substance use treatment programs, and developmentally appropriate transition supports with older youth and adolescents. ¹³⁶

Additionally, addressing unmet social needs is important to build stability among families. Housing, income, and employment instability worsen risk factors related to substance misuse and SUDs. The 2019 system-wide assessment using SAMHSA's CAST identified that

¹³³ Starcevich, K., Zhang, F., Clements-Nolle, K., Zhang, F., & Yang, W. University of Nevada, Reno. (n.d.). 2018 and 2020 Nevada Behavioral Risk Factor Surveillance System (BRFSS): Adverse Childhood Experiences (ACEs) Special Report.

¹³⁴ Starcevich, K., Zhang, F., Clements-Nolle, K., Zhang, F., & Yang, W. University of Nevada, Reno. (n.d.). 2018 and 2020 Nevada Behavioral Risk Factor Surveillance System (BRFSS): Adverse Childhood Experiences (ACEs) Special Report.
https://dpbh.nv.gov/uploadedFiles/dpbh.nv.gov/content/Programs/ClinicalSAPTA/Meetings/5c%20-%20BRFSS%2018%2020%20ACEs%20report_8-17-21.pdf

¹³⁵ NRS 433.736. "Requirements and procedures for statewide needs assessment." Available at: https://www.leg.state.nv.us/NRS/NRS-433.html#NRS433Sec736

¹³⁶ Nevada Center for the Application of Substance Abuse Technologies, Nevada State Opioid Response, and Nevada Department of Health and Human Services, Nevada State Opioid Response Grant II, Year 1: September 20, 2020-September 29, 2021, Annual Performance Progress Report, 2021.

housing vouchers and affordable housing programs are needed in the Northern and Southern regions of Clark County and Washoe County.¹³⁷

Suicide Prevention

Suicide prevention efforts are an important part of Nevada's overall prevention strategy due to the complex relationship between childhood trauma and ACEs, depression and substance use, and intentional overdose. Nevada has implemented several initiatives to prevent suicide. Two coordinator positions within the Nevada Office of Suicide Prevention were established to collaborate with hospitals throughout the state to initiate the adoption and implementation of Zero Suicide and to begin to introduce the new crisis continuum to communities. The coordinators provided technical assistance to nine of 12 hospital systems from April 2021 to August 2021. They also held Community of Practice meetings monthly to provide formalized technical assistance for participating hospital systems and personalized intensive technical assistance. More work remains to be done to fully implement the Zero Suicide Initiative.

School-Based Education

Preventing opioid misuse among youth is critically important, as early initiation of substance use is a risk factor for developing a SUD.¹³⁹ Analysis of adolescent data from the NSDUH from 2004 to 2011 shows that youth initiating non-medical use of prescription opioids at 10 years to 12 years old had the highest risk of transitioning to heroin use in young adulthood, and the most frequently reported initiation age of non-medical prescription opioid use was 16 years to 18 years old.¹⁴⁰

Alarmingly, drug overdose and poisoning deaths among youth 18 years and younger have increased in Nevada by 550% between 2019 and 2020. 141 During the same time period, nationwide drug overdose deaths and poisonings among children and adolescents have increased by 83.6%. Drug overdose and poisoning is currently the third leading cause of death among children and adolescents in the United States. 142 Rates of illicit drug use among youth in Nevada are slightly higher than the national average, with 8.35% of Nevadan youth ages 12 years to 17 years reporting they used an illicit drug in the past month, compared to 7.71% of youth nationwide. 143 Additionally, compared to the national average, youth in Nevada report lower perceived risk of harm from using cocaine monthly and trying heroin (see Table 5.1). 144

¹³⁷ State of Nevada Department of Health and Human Services, Division of Public and Behavioral Health, Nevada Substance Abuse Prevention and Treatment Agency. Capacity Assessment Report: Nevada, 2019.

¹³⁸ See Note 135 above.

¹³⁹ US Department of Health and Human Services, Office of the Surgeon General. Facing Addiction in America: The Surgeon General's Report on Alcohol, Drugs, and Health, 2016. Available at: https://addiction.surgeongeneral.gov/sites/default/files/surgeon-generals-report.pdf

¹⁴⁰ Cerda, M., Santaella, J., Marshall, B. D., Kim, J. H., & Martins, S. "Nonmedical Prescription Opioid Use in Childhood and Early Adolescence Predicts Transitions to Heroin Use in Young Adulthood: A National Study," *Journal of Pediatrics*, Volume 167 Issue 3 (2016), pp. 605-12. e1-2.

¹⁴¹ State of Nevada Department of Health and Human Services. Nevada State Unintentional Drug Overdose Reporting System: Report of Deaths 2019 to 2020 – Statewide, 2020. Available at: https://nvopioidresponse.org/wp-content/uploads/2019/05/sudors_report_2019_2020.pdf

¹⁴² Goldstick, J. E., Cunningham, R. M., & Carter, P. M. "Current Causes of Death in Children and Adolescents in the United States," *New England Journal of Medicine*, Volume 386 (2022), pp. 1955–1956.

 ¹⁴³ Substance Abuse and Mental Health Services Administration. 2019–2020 National Survey on Drug Use and Health: Model-Based Prevalence Estimates (50 States and the District of Columbia), 2021. Available at: https://www.samhsa.gov/data/report/2019-2020-nsduh-state-prevalence-estimates
 144 Ibid.

	Percentage of those ages 12 years–17 years		Percentage of those ages 18 years and older	
	Nevada	United States		United States
Perceive great risk from using cocaine monthly	51.59	53.29	69.3	70.08
Perceive great risk from				

Table 5.1, 2019–2020 NSDUH: Perceived Risk Estimates¹⁴⁵

In 2017, the Washoe County School District reported that approximately 35% of students in grades nine to 12 lived with someone who misused alcohol, had an alcohol use disorder, or misused drugs. 146 Family history of substance use is a risk factor for high-risk substance use among youth. 147 To reduce substance use-related harms among youth, the Healthier Nevada Youth Educational Modules, a substance misuse prevention curriculum, was created by medical students from University of Nevada, Reno School of Medicine. The curriculum was implemented in the Washoe County School District with students in grades nine to 12 and was designed to educate youth on SUDs, the opioid epidemic, and naloxone.

To assess the impact of the curriculum on students' knowledge and attitudes related to substance use and comfort discussing substance use-related issues with health care providers, a pre- and post-survey was administered. Results from the survey, conducted with 682 students, showed that the curriculum substantially increased students' knowledge and awareness about SUDs, the opioid epidemic, and naloxone. Prior to receiving the curriculum, 65% of students reported their understanding and awareness of naloxone was very poor or poor, and 33% reported their understanding of the opioid epidemic was very poor or poor. Following the presentation of the curriculum, only 6% of students reported their understanding and awareness of naloxone was very poor or poor, and 3% reported their understanding of the opioid epidemic was very poor or poor. Students' comfort level discussing substance use-related issues with healthcare providers also improved following the curriculum presentation. 28% of students strongly agreed they would feel comfortable discussing substance use-related information with their doctor following receiving the curriculum, compared to 19% prior to receiving the curriculum presentation. 148

In Lyon County, prevention efforts in schools are aided by youth-led peer-to-peer prevention teams, as well as school resource officers, who are also community health workers, as part of their effort to approach treatment and prevention as whole person, integrated care, and to include nutrition and wellness activities as part of prevention and harm reduction. The Healthy Communities Coalition of Lyon and Storey Counties used similar data to other local coalitions of YRBS and community stakeholder data to develop recommendations around local partnerships, local educational efforts in the school and the community on prevention

trying heroin

¹⁴⁵ lbid

¹⁴⁶ Rescigno, M., Allen, A., & Meyer, D. "Substance Use and Addiction Education for Northern Nevada Youth," Pediatrics, Volume 147 (2021), pp. 222–223.

¹⁴⁷ Centers for Disease Control and Prevention, "High-Risk Substance Use Among Youth," 2020. Available at: https://www.cdc.gov/healthyyouth/substance-use/index.htm

¹⁴⁸ See Note 145 above.

and opportunities for treatment, and the importance of cross-section participation in the coalition and delivering services to the community.¹⁴⁹

Other school-based prevention opportunities in Nevada have also been identified. The Prevention, Advocacy, Choices, Teamwork (PACT) Coalition identified several prevention needs in Southern Nevada, including engaging students in high-risk environments in after-school programming for youth empowerment, and implementing strategies to reduce binge drinking and drug use among youth ages 18 years to 21 years. ¹⁵⁰ Additionally, the 2019 system-wide assessment using SAMHSA's CAST included a review of prevention capacity across several categories, including school-based prevention programs. Among the five regions assessed, only one was rated to have sufficient capacity for school-based prevention programs (Southern Rural Behavioral Health Region). ¹⁵¹

Public Education

Funding supported by the CDC's Prevention for States program has supported a prescription awareness campaign titled, Wake up Nevada. Additional efforts include the Southern Nevada Health District's (SNHD's) OD2A project in collaboration with the PACT Coalition called Back to Life, a targeted campaign to reduce naloxone stigma among law enforcement. Several additional opportunities for public education efforts have been identified through local data collection and coalition efforts focused on preventing substance use-related harms. The 2020 Clark County Community Perceptions of Drug Use and Harm Reduction Survey identified two areas of action in the public education category. 152 Based on survey data, both educational prevention initiatives in the community for youth and providers and community awareness initiatives on how to prevent drug use and misuse and reduce stigma should be implemented in communities. Additionally, the PACT Coalition identified the need to work with cross-system agencies, such as educational institutions, first responders, and law enforcement, to leverage opportunities for community-level change. Efforts noted included developing and strengthening linkages to available resources. Preventing prescription drug use for non-medical purposes, with or without a prescription, was also identified as a priority by the Coalition. 153

Despite demonstrated needs related to primary prevention programming, public perception supporting the use of State resources to promote prevention appears to be limited according to the 2020 Clark County Community Perceptions of Drug Use and Harm Reduction Survey. The survey found that only 35.2% of respondents agreed or strongly agreed that taxpayer money spent to prevent the misuse of drugs is money well spent.

Provider Education

Safe and appropriate prescribing is also essential to reduce risk of opioid misuse and OUD. In 2018, Nevada's person-level prescribing rates were highest among the older population.

¹⁴⁹ Healthy Communities Coalition Lyon and Storey Counties. *Comprehensive Community Prevention Plan 2019–2021*.

¹⁵⁰ PACT Coalition. 2019–2021 Comprehensive Community Substance Abuse Prevention Plan.

¹⁵¹ State of Nevada Department of Health and Human Services, Division of Public and Behavioral Health, Nevada Substance Abuse Prevention and Treatment Agency. Capacity Assessment Report: Nevada, 2019.

¹⁵² Nevada Institute for Children's Research and Policy and the Cannon Survey Center. 2020 Clark County Community Perceptions of Drug Use and Harm Reduction Survey Report, 2020.

¹⁵³ PACT Coalition. 2019–2021 Comprehensive Community Substance Abuse Prevention Plan.

¹⁵⁴ See Note 151 above.

Nationally, approximately 26.8% of persons 65 years and older had filled at least one prescription for an opioid. The Nevada legislature passed AB 474 in 2018 to address over-prescribing of opioids, resulting in a 39% reduction in prescriptions for opioids and a 56% reduction in co-administration. The legislation also requires mandatory checking of the PDMP.

A continued challenge is the expectation of patients to receive interventions that completely eradicate pain and the establishment of pain as a fifth vital sign, the only one which is subjective. Continued education is needed for prescribers to use or refer to options other than opioids for pain management, such as chiropractic intervention, acupuncture, nerve blocking, and mindfulness and meditation.¹⁵⁶

SOR grant funding is also being used in Nevada to enhance the skill of prescribers through in-person and online trainings, webinars, and Project Extension for Community Healthcare Outcomes (ECHO) sessions. ¹⁵⁷ Project ECHO, currently offered by the University of Nevada, Reno School of Medicine, provides a biweekly clinic on alternative pain management treatments. Topics of the trainings include:

- Mental Health Implications of Pain
- Motivational Interviewing for Patients with Chronic Pain
- Emergency Department Discharge Scenarios
- Cognitive-Behavioral Therapy and Pain Management
- Strategies for Pain Patients
- How to Integrate Behavioral Health in the Primary Care Setting
- CDC Guidelines for Opiate Prescribing
- Informed Consent and Treatment Agreements

Additionally, the Pacific Southwest Prevention Technology Transfer Center (PTTC), funded by SAMHSA, is located at the Center for the Application of Substance Abuse Technologies at the University of Nevada, Reno. The PTTC provides training and technical assistance to substance use prevention, treatment, and recovery organizations in the US Department of Health and Human Services Region Nine. The PTTC is a regional resource that offers information, guidance, training, and technical assistance to increase the adoption of efforts related to preventing substance use-related harms, including opioid misuse and OUD.

Provider Collaboration

Nevada has an ongoing need for collaboration between pharmacists and physicians to reduce misuse of opioids and other prescription medications. One need is the establishment of Collaborative Practice Agreements, allowing all members of a person's care team to use

¹⁵⁵ University of Nevada, Las Vegas, Nevada Institute of Children's Research and Policy. *Comprehensive community substance abuse prevention plan*, 2019. ¹⁵⁶ Ibid.

¹⁵⁷ Nevada Center for the Application of Substance Abuse Technologies, Nevada State Opioid Response, and Nevada Department of Health and Human Services. Nevada State Opioid Response Grant II. Year 1: September 20, 2020—September 29, 2021, Annual Performance Progress Report, 2021.

and share information to improve care delivery. Communication between practitioners can also assist in consolidating information that may be shared by the patient with each practitioner to ensure medications are being prescribed and taken appropriately. This increases patient adherence and improves outcomes. Education for physicians on the corporate policies of pharmacies would also be a useful component of collaboration, as pharmacies may have policies on detailed ICD-10 codes or safety concerns about liability for overdose. Provider collaboration can also help to identify individuals who see multiple doctors to obtain prescriptions. While time constraints may inhibit communication between practitioners, telephonic communication and consistent use of the PDMP can assist in the communication and improvement of prescribing protocols.

Data Monitoring

The Prescription Drug Abuse Prevention Act, which went into effect on January 1, 2018, implemented a series of requirements that support OUD prevention efforts. The Act requires doctors and hospitals to report drug overdoses to the State, allows licensing boards access to PDMP data to review inappropriate prescribing and dispensing of controlled substances, and requires providers to conduct a risk assessment before prescribing a controlled substance. In addition, for prescriptions over 30 days, an agreement must be created with the patient, and patient utilization must be reviewed every 90 days. The system prohibits patients from receiving more than 365 consecutive days of opioid medication.

Additionally, Nevada's Office of Public Health Informatics and Epidemiology (OPHIE) collects and analyzes disease information, making recommendations concerning prevention and education in collaboration with multiple agencies in the state. The OPHIE has access to multiple databases of information and provides the National Outcome Measures data for the State's reports to SAMHSA. Collected information includes social determinants of health (SDOH) factors, such as housing, that play a role in both prevention efforts and treatment outcomes.¹⁵⁸ Data monitoring does not include other important medications, such as gabapentin, and demographic information to better identify those at-risk for misuse.

Community Prescription Drug Disposal

Evidence suggests that prescription drug disposal programs may reduce illicit drug use and unintentional drug poisoning, as well as reduce water pollution. The Churchill County Coalition has planned prescription drug roundups as an initiative, as have many of the other coalitions in the state. Prescription drug drop-off boxes at the Sheriff's Office and lockboxes in the home are common prevention initiatives either in place or planned in Churchill County. The 2019 system-wide assessment using SAMHSA's CAST found that three of five behavioral health regions in Nevada — Northern, Rural, and Southern Rural — were rated to have sufficient capacity in prescription drug disposal events and locations; however, opportunities to grow these programs exist in two regions.

¹⁵⁸ State of Nevada Department of Health and Human Services. Section 1115 Demonstration Waiver: Nevada's Treatment of Opioid Use Disorders (OUDs) and Substance Use Disorders (SUDs) Transformation Project, September 2021. Available at: https://dhcfp.nv.gov/uploadedFiles/dhcfpnvgov/content/Public/AdminSupport/MeetingArchive/PublicHearings/2021/SPA_PH_10_26_21_NV_1115_Waiver.pdf

¹⁵⁹ County Health Rankings & Roadmaps. "Proper drug disposal programs," 2017. Available at: https://www.countyhealthrankings.org/take-action-to-improve-health/what-works-for-health/strategies/proper-drug-disposal-programs

¹⁶⁰ Churchill Community Coalition. Churchill Community Coalition Comprehensive Community Prevention Plan, 2018.

¹⁶¹ State of Nevada Department of Health and Human Services, Division of Public and Behavioral Health, Nevada Substance Abuse Prevention and Treatment Agency. Capacity Assessment Report: Nevada, 2019.

Culturally Centered Prevention Efforts

Applying the Strategic Prevention Framework's principle of cultural competence, prevention programming and efforts should be developed in a culturally centered and competent manner, in partnership with members of the community the intervention or program is intended to reach. The PACT Coalition identified the need for culturally centered prevention efforts in Southern Nevada, especially for Native American communities, LGBTQ+ communities, older adults, and people who speak languages other than English. 162

Gaps in Primary Prevention¹⁶²

- Community-based prevention programs across all counties, especially for families and youth
- Full implementation of the Zero Suicide Initiative
- School-based prevention programs with measured outcomes that are implemented statewide and are culturally sensitive
- Prescription drug disposal programs
- Patient education on the addictive potential of opioids, and alternative therapies for chronic pain and chronic illness
- Education among high school students around SUDs, awareness of the opioid epidemic, and naloxone use, and attitudes about discussing these topics with health care providers
- Anxiety over seeking help, especially among veterans and tribal members
- Homeless encampment outreach
- Collaborative practice agreements and communication between prescribing providers
- Culturally competent and culturally centered prevention efforts targeted at underserved populations

¹⁶² Nevada Public Health Foundation, State of Nevada Department of Health and Human Services, and PACT Coalition. *Final Report of Nevada's Summit Proceedings*, 2019.

¹⁶³ The designation of a gap does not mean the service or program does not exist, but that it is currently insufficient in scope, geographic coverage, resources for sustainability, or populations covered

Gaps in Provider Education

- Education and monitoring with additional metrics and demographic information
- Participation in Project ECHO
- Education of patients on pain management expectations
- Utilization of/referrals to other pain management options
- Pre-treatment screening and care plans that include alternative pain management
- Insufficient screening for SUDs, especially in Medicaid managed care and in rural areas

Secondary Prevention: Identify Opioid Misuse and Potential OUDs Early and Prevent Overdose

The goal of secondary prevention is to reduce the impact of an injury or illness that has already occurred by identifying and treating the condition or injury as soon as possible, preventing re-injury or recurrence, and preventing long-term problems. ¹⁶⁴ In the context of OUD, secondary prevention includes early identification of opioid misuse and OUD and preventing opioid overdose. Examples of secondary prevention efforts include addressing stigma and discrimination, Screening, Brief Intervention, and Referral to Treatment (SBIRT), educating people engaged in opioid misuse or who have OUD, and community coalition building, among others.

Addressing Stigma and Discrimination

Stigma and discrimination against people who use drugs and people with SUDs are persistent barriers for individuals seeking services across the continuum of care, including health care, treatment for SUDs, and harm reduction services. Stigma and discrimination also act as systemic barriers that delay or prevent the implementation of evidence-based services for people who use drugs, such as syringe services programs or Opioid Treatment Programs (OTPs). ¹⁶⁵ For example, according to the 2020 Clark County Community Perceptions of Drug Use and Harm Reduction Survey, only 35.2% of respondents strongly agreed or agreed that spending taxpayer money to prevent the misuse of drugs is money well spent.

¹⁶⁴ Substance Abuse and Mental Health Services Administration, Center for the Application of Prevention Technologies. "Primary, Secondary and Tertiary Prevention Strategies & Interventions for Preventing NMUPD and Opioid Overdose across the IOM Continuum of Care," (n.d.). Available at: https://cadcaworkstation.org/public/DEA360/Shared%20Resources/Root%20Causes%20and%20other%20research/Crosswalk%20PST_USI_models%20with%20NMUPD_PD0_%20examples_9_27_2016_revised.pdf

¹⁶⁵ Tsai, A. C., Kiang, M. V., Barnett, M. L., Beletsky, L., Keyes, K. M., McGinty, E. E., Smith, L. R., Strathdee, S. A., Wakeman, S. E., & Venkataramani, A. S. "Stigma as a fundamental hindrance to the United States opioid overdose crisis response," *PLoS Medicine*, Volume 16 Issue 11 (2019), e1002969.

Despite efforts, many people still report that stigma and the emotional toll it takes on their lives is a major barrier to recovery. Stigma in the community also makes it more difficult to reintegrate into society because obtaining housing and employment is difficult when employers and property owners do not fully understand treatment and recovery. Stigma and shame contribute to anxiety over seeking help, especially among veterans and tribal members.

A social media campaign launched in fall 2020 to address community-wide stigma and treatment awareness that will need to be assessed for effectiveness in addressing stigma as a barrier. A new campaign targeting stigma was released in late 2021 and early 2022, which should be built upon the previous campaign to improve effectiveness. It will include collecting provider testimonials and success stories from the field.¹⁶⁷

According to information provided in a 2019 report by the Nevada Public Health Training Center that summarizes Nevada's current efforts according to the Johns Hopkins Bloomberg School of Public Health recommendations, the Nevada SOR program supported a campaign to reduce stigma by increasing awareness about addiction being a disease. Nevada OD2A also partnered with Nevada Broadcasters Association to launch an anti-stigma campaign.

Finally, stigma can be a significant problem in healthcare settings, especially among providers who do not specialize in substance use care. The Nevada Minority Health and Equity Coalition reported that many respondents with lived experience reported avoiding seeking necessary healthcare because of the negative, even belittling, treatment they received from healthcare providers.

Screening and Referral for Opioid Misuse

Screening for unhealthy substance use, including opioid misuse, should occur regularly to identify and address risks of OUD and other substance use-related harms early. Nevada offers American Society of Addiction Medicine (ASAM) level 0.5 with no prior authorization, although there is a limit to one screening per 90 days. Nevada notes in its Section 1115 SUD Demonstration Waiver application that the 0.5 ASAM level of care is both early intervention and prevention. This level of care assists providers in identifying individuals to be screened for referral to treatment.

Utilization of SBIRT is necessary for ensuring that people are screened for SUDs, with brief intervention and/or referral to treatment, as appropriate. Although it is difficult to assess how much screening and referral is occurring in Nevada, Medicaid claims for SBIRT are very low, especially in managed care. According to 2020 Medicaid data, there is not likely sufficient screening for SUDs, especially under the State's Medicaid managed care system and in rural areas. Billing encounters indicate that for SBIRT, which encompasses substance use and alcohol screening, most screening is being done under fee-for-service (FFS) in Clark County (690 claims). Only 91 claims were reported for SBIRT under MCOs, almost all in Clark County. Rural areas only had 28 total SBIRT claims for the year. There is no evidence that

¹⁶⁶ Nevada Minority Health and Equity Coalition, School of Public Health, University of Nevada, Las Vegas. Voices of the Opioid Epidemic: Perspectives of Those with Lived Experience in Nevada, 2022.

¹⁶⁷ State of Nevada Division of Health Care Financing and Policy. Nevada's Sustainability Plan to Support Expansion of SUD and OUD Treatment and Recovery Provider Capacity, 2021.

¹⁶⁸ See Note 165 above.

¹⁶⁹ Data obtained from the Nevada Department of Health and Human Services on January 11, 2022.

adequate screening in primary care and other settings is being accomplished. Such low screening rates indicate a likely underutilization of screening and referral to treatment, therefore, limiting access for those who may not be aware of treatment options.

Screening is only effective when providers know to whom they should refer. A lack of knowledge of available SUD coverage benefits and treatment options has also been cited as a reason providers are not linking consumers to appropriate treatment services. This suggests a lack of sufficient provider education and sensitization on SUDs, treatment options, and benefits, such as through a targeted statewide public education campaign.

Patient Education

Offering people who misuse opioids, are at high risk of OUD, or are in the early stages of OUD prevention education and information is a secondary prevention strategy to reduce and prevent disease progression or other related harms, such as overdose. Tailored education and information interventions for friends and family of people at risk of OUD and overdose can also help to prevent future harms. A small qualitative study of people who had or were currently using opioids revealed that many were unaware of their treatment options and the resources available for payment, such as Medicaid, as well as how to access treatment and funding resources.¹⁷⁰ They expressed a lack of knowledge about the various facets of MAT, from what it is to how to access it. There are multiple training curricula available from federal agencies for use both in the public and for school systems and providers. One resource is SAMHSA, which provides tools such as the Opioid Overdose Prevention Toolkit¹⁷¹ that can assist with education and outreach.

The 2020 Clark County Community Perceptions of Drug Use and Harm Reduction Survey of 669 respondents included questions around prescribing, 12.1% of the respondents reported being prescribed an opioid drug in the past year. Of those respondents, 85.3% were in Nevada at the time the drug was prescribed, and 72.6% reported that their doctor and/or pharmacist provided them with information regarding the risks of becoming addicted to opioids.

Community Coalition Building

Community coalitions that bring together diverse stakeholders are excellent vehicles to help implement the five steps in the Strategic Prevention Framework: assessment, capacity, planning, implementation, and evaluation. Community coalitions can identify specific communities' prevention needs, engage community members in prevention efforts, build resource capacity, and successfully implement prevention programs in a manner that is culturally relevant to the community being served. There are several examples of community coalitions in Nevada that have developed and advanced efforts to prevent and address opioid misuse and OUD-related harms.

The Douglas County's Community Prevention Plan utilized several different data sources, including the YRBS, local suicide completion data, and local data on ED visits and inpatient hospitalizations for SUD and behavioral health to develop a prevention plan that includes

¹⁷⁰ Nevada Public Health Training Center. Overdose Data to Action (OD2A): Formative research to investigate barriers and facilitators to accessing services among current and former opioid users in Nevada: Report of Key Findings and Recommendations, 2021.

¹⁷¹ Substance Abuse and Mental Health Services Administration. *Opioid Overdose Prevention Toolkit*, accessed February 2022. Available at: https://www.sambsa.gov/resource/ebp/opioid-overdose-prevention-toolkit

targeted education interventions. Planned interventions include education to families and individuals needing behavioral health services through health fairs and public media campaigns, education for providers on crisis intervention and trauma-informed care, and public presentations specific to high-risk populations.¹⁷²

The Partners Allied for Community Excellence (PACE) Coalition, serving Elko, Eureka, and White Pines Counties, also used YRBS data, community stakeholder input, and the matrix of Risk and Protective Factors from the National Institutes of Health and the National Institute on Drug Abuse to organize information and set priorities for activities, including prevention and education. Early intervention and prevention efforts present as one of the Coalition's priorities and include engagement such as office space in the Elko County School District to assist the School Resource Officer Program, participation in PACE rural provider meetings from the Head Start of Northeastern Nevada, work with the Head Start in Ely, and work with charter schools in the area. The Coalition has identified the need to improve its relationship with the Great Basin College for prevention efforts. They also fund training and resources for school resource officers, who also provide real-time data on substances seized within schools.¹⁷³

The Join Together Northern Nevada Coalition also used YRBS data and key informant interviews in developing a needs assessment and plan around relapse prevention and community resource deployment. The Coalition formed priorities similar to the other coalitions, including standardized initiatives in schools and inclusiveness in messaging to include community partners, parents, youth, and people who previously used opioids. Plans to do so include programming in school twice a year, workshops about drugs and paraphernalia, and public education campaigns, especially about the dangers of marijuana, which was a key risk in the community. The Coalition noted that funding for opioid campaigns has not been effective, as there is now increased stigma around the use of opioids in the community's perception.¹⁷⁴

Frontier Community Coalition also found that interventions in the school present an essential part of prevention efforts for Humboldt, Lander, and Pershing Counties. Efforts noted included ensuring that formal parent education classes have recommendations for monitoring children and clear communication with children. Other options noted included exploring opportunities to include parenting messages during events where parents naturally gather, such as sporting events and school orientation, as well as documenting that opportunities for a more significant number of children to become involved with peers in a positive social setting, and working toward a common goal will reduce substance abuse rates. Also of note was a desire of surveyed stakeholders for opportunities to visit larger communities to help young people understand where they may fit into the larger world and help them set future goals, as was collaboration with school districts to support tutoring programs to help increase academic performance. Another item of note was to organize alcohol-free events to help people create positive connections with one another and for youth to see positive examples of adult behavior.¹⁷⁵

¹⁷² Partnership Douglas County. Douglas County's Community Prevention Plan 2019.

¹⁷³ PACE Coalition Serving Elko, Eureka, and White Pine. Comprehensive Community Prevention Plan 2020–2023.

¹⁷⁴ Join Together Northern Nevada. Comprehensive Community Prevention Plan for Washoe County 2020–2022.

¹⁷⁵ Impact and Frontier Community Coalition. Comprehensive Community Prevention Plan 2020–2023.

The CARE Coalition also identified education and targeting youth as critical components in an effective prevention program, as youth are one of the most vulnerable populations for substance use, especially marijuana. They also noted a lack of funding as a barrier to deliver prevention services effectively. The Coalition suggested reaching out to specific agencies willing to assist in substance misuse prevention for direct funding. State and grant funding may require a greater lift for application and wait time to receive funds. Increased partnership with other agencies to address SDOH, such as housing and transportation, was noted as a priority, as was providing education and resources to vulnerable populations such as LGBTQ+ individuals, Native Americans, and the elderly, in addition to the youth population. 176

The Churchill Community Coalition also found that a community-wide system of programs and services were a key resource in the Coalition's prevention plan for Churchill County. The Coalition flagged the need to support research-based programming with the goal of reducing risk factors and increasing protective factors. Education and marketing also presented as tools for prevention planning, including a counter/truth marketing campaign to "glamorize and reaffirm teen sobriety is the norm."

Similar results were found by the Nevada Minority Health and Equity Coalition report from forums and interviews with 51 people with lived experience. Not only did people in more rural areas report less knowledge of the risks of prescription opioids and recovery resources, but family members of people who were in treatment experienced a great deal of anxiety due to a lack of understanding of MAT and other recovery and treatment options. Overall, participants underscored the need for more public education and community understanding of the nature of addiction and the treatment process to combat stigma. Encouragement and a sense of community were felt to be necessary for the public to better respond to addiction and decrease stigma.

¹⁷⁶ CARE Coalition. *Comprehensive Community Action Plan.* 2019

¹⁷⁷ Churchill Community Coalition. Churchill Community Coalition Comprehensive Community Prevention Plan, 2018.

¹⁷⁸ Nevada Minority Health and Equity Coalition, School of Public Health, University of Nevada, Las Vegas. Voices of the Opioid Epidemic: Perspectives of Those with Lived Experience in Nevada, 2022.

Gaps in Secondary Prevention¹⁷⁹

- Broad adoption and implementation of SBIRT models, including in primary care and other community-based health care settings
- School-based secondary prevention
- Trainings for people and their family members who use or misuse opioids and/or have experienced a nonfatal overdose, including overdose prevention and reversal strategies
- Programs to decrease stigma among medical providers
- Programs to decrease stigma among community members likely to interact with people in recovery
- · Statewide programs to address stigma in the public
- Education on treatment options for OUDs
- Education for family members on treatment of OUDs

Tertiary Prevention: Reducing Harm and Restoring Health

Tertiary prevention involves limiting harm from substance dependence through effective rehabilitation and long-term aftercare. Tertiary prevention is generally offered through specialized outpatient or residential programs focused on restoring a person's health to the most optimal level that can be achieved and is then maintained through sustained supports over time. This section is primarily focused on harm reduction efforts while specialized outpatient and residential services are discussed in the prior section regarding access to treatment.

Community Perceptions Regarding Harm Reduction

Fifty-one individuals from Nevada participated in a Community-Based Participatory Research (CBPR) project by Nevada Minority Health and Equity Coalition, as one of the requirements for this Needs Assessment in SB 390.¹⁸⁰ CBPR is a unique framework for gathering information from those in the community with lived experience, ensuring community members are empowered to not only respond with the requested information, but to also work as partners in both the research and resulting efforts toward improving health and impacting change in their communities. Urban respondents made up 75% of the participants, while 23.5% were from rural areas. In the area of harm reduction, participants reported they found harm reduction resources useful. However, barriers in urban areas included limited

¹⁷⁹ The designation of a gap does not mean the service or program does not exist, but that it is currently insufficient in scope, geographic coverage, resources for sustainability, or populations covered.

¹⁸⁰ Nevada Minority Health and Equity Coalition, School of Public Health, University of Nevada, Las Vegas, Voices of the Opioid Epidemic: Perspectives of Those with Lived Experience in Nevada, 2022.

hours of operation and lack of education for the use of naloxone. In rural areas, participants reported a significant lack of education on harm reduction resources and methods, harm reduction resources lacking privacy from the public and from law enforcement, and lack of education on the addictive potential of opioids, and alternative therapies for chronic pain and chronic illness.

Harm Reduction Resources

Syringe Service Programs

Nevada has made progress in Integrated Opioid Treatment and Recovery Centers (IOTRCs), which build services around individuals, allowing for a more integrated care model that addresses SDOH and other comprehensive treatment needs. 181 Other innovative practices in harm reduction include peer support services and syringe vending machines. In 2013, syringe service programs (SSPs) were enacted, two of which serve Nevada's urban centers through mobile and storefront exchange, Trac B and Change Point. SNHD supports Trac B on efforts, including vending expansion and technical assistance for other jurisdictions to implement public health vending, collaboration on outreach, rural expansion of harm reduction initiatives, linkage to care and peer support services, and alliance work, but does not fund the purchase of syringes. The syringe vending machines have allowed conversations with individuals around harm reduction and treatment. However, results of the 2019 statewide assessment using SAMHSA's CAST indicate needle exchange capacity is low relative to need in all regions of the state. 182 Qualitative data from a 2020 Clark County Community Perceptions of Drug Use and Harm Reduction Survey underscores this finding, with approximately one in four (25.1%) respondents reporting seeing discarded needles in their community. However, respondents of the survey did not link needle exchanges with positive outcomes. In the same survey, half of the respondents (50.0%) agreed or strongly agreed that a needle exchange program would increase the number of discarded needles on the street that some drug users can reuse, and 32.2% of respondents agreed or strongly agreed that needle exchange programs would increase overall injection use in the community. Nevada needs both expanded syringe exchange programs and efforts to educate the public on the true impact and benefit of such programs.

Peer Supports for Harm Reduction

Peer supports are an essential component of tertiary prevention and recovery programs for SUDs. Peer supports promote a workforce that can build relationships with individuals to encourage harm reduction efforts and understanding of issues such as stigma, allowing for self-determination in the harm reduction, treatment, and recovery process. Peer support services can also assist with outreach to underserved populations and promote an increase in cultural competency through their lived experiences. Expansion of peer supports would allow for greater outreach to individuals living with SUDs, although implementation especially

¹⁸¹ Nevada Institute of Children's Research and Policy, University of Nevada. Comprehensive Community Substance Abuse Prevention Plan, 2019.

¹⁸² Nevada Department of Health and Human Services, Division of Public and Behavioral Health, *Nevada Substance Abuse Prevention and Treatment Agency Capacity Assessment Reportorganization: Nevada*, 2019.

in rural and frontier areas can be challenging due to lack of available providers and programming.¹⁸³

Overdose Reversal

The Nevada Rural Opioid Overdose Reversal grant provided Desert View Hospital and five other critical access hospitals, Project ECHO Nevada, Nevada Rural Hospital Partners, and DHHS the resources needed to train emergency medical providers on the administration of naloxone after SB 459 authorized its use by first responders. Opioid State Targeted Response (STR)/SOR grants have funded naloxone and overdose education for first responders.

Naloxone is currently available without a prescription, and community-based organizations can distribute naloxone for free. Nevada, in partnership with Salesforce, implemented an innovative naloxone inventory management program, the Naloxone Virtual Dispensary, that ensures that naloxone is available statewide. Naloxone is funded primarily through federal grants. It is required to be available at all Integrated Outpatient Treatment and Recovery Centers and Certified Community Behavioral Health Centers. The State has also successfully collected data on naloxone distribution, including to whom naloxone is being distributed. In 2018, Nevada developed a provider's guide to prescribing naloxone. Nevada has made great strides in ensuring naloxone is available and that providers and first responders know how to use it. However, a survey of people with current or past OUD identified that individuals in the community, especially those experiencing homelessness, need more education about naloxone and how to use it. 186

¹⁸³ Nevada Public Health Foundation, State of Nevada Department of Health and Human Services, and PACT Coalition, *Final Report of Nevada's Summit Proceedings*, 2019.

¹⁸⁴ State of Nevada Division of Health Care Financing and Policy. Substance Use Disorder & Opioid Use Disorder in Nevada: Policy Analysis and Infrastructure Assessment Report, 2020.

¹⁸⁵ State of Nevada Division of Public and Behavioral Health. Naloxone for Opioid Safety: A Nevada Provider's Guide to Prescribing Naloxone to Patients Who Use Opioids, 2018. Available at: https://dpbh.nv.gov/uploadedFiles/dpbhnvgov/content/Resources/opioids/naloxone_toolkit_color.pdf

¹⁸⁶ Nevada Public Health Training Center, Overdose Data to Action (OD2A): Formative research to investigate barriers and facilitators to accessing services among current and former opioid users in Nevada: Report of Key Findings and Recommendations, 2021.

Gaps in Tertiary Prevention and Harm Reduction¹⁸⁷

- Limited hours of operation for harm reduction services
- Community education for the use of Naloxone
- Education on harm reduction resources and methods in rural areas
- Privacy from the public and from law enforcement when using harm reduction resources, especially in rural areas
- Education in encampment communities
- Needle exchange capacity is low relative to need in all regions of the state
- Prohibitive prior authorization requirements for peer recovery support services

Treatment of OUD

Access to treatment and service utilization can be difficult to measure statewide across all payers, and particularly hard to estimate for special populations, such as those living in underserved communities, pregnant women, transition-age youth, people experiencing homelessness, and others who might experience disparities. Until Nevada establishes its multi-payer claims database, reliable information on the number of people with SUD or OUD diagnoses and/or receiving treatment is limited. Most gaps in treatment reported in this Needs Assessment summary are identified through the CAST results and Medicaid data provided by the Nevada DHHS Office of Analytics. Overall, the CAST identified a 70% unmet need/insufficient capacity of services statewide. 188

Treatment availability was found to be the most significant and critical need for residents with OUDs across the state. A July 2019 report estimated that 400,000 Nevadans who need substance use treatment in a year do not receive it. 190

Trends in Nevada Medicaid have identified an overall increase in SUD service utilization. The number of Medicaid members with SUD claims has steadily increased from 44,275 in 2017 to 79,940 members in 2020. 191 Of the 79,940 members, 27% had claims related to OUD. The highest numbers of members with claims related to OUD were members 25 years—34 years old. However, as of 2018, only 31.5% of those with an SUD diagnosis received treatment or

¹⁸⁷ The designation of a gap does not mean the service or program does not exist, but that it is currently insufficient in scope, geographic coverage, resources for sustainability, or populations covered.

¹⁸⁸ State of Nevada Division of Health Care Financing and Policy. Substance Use Disorder & Opioid Use Disorder in Nevada: Policy Analysis and Infrastructure Assessment Report, 2020.

¹⁸⁹ State of Nevada Department of Health and Human Services, Division of Public and Behavioral Health. *Nevada Substance Abuse Prevention and Treatment Agency Capacity Assessment Report: Nevada*, 2019.

¹⁹⁰ See Note 187 above.

¹⁹¹ Data received from the State of Nevada Department of Health and Human Services Office of Analytics, January 7, 2022.

recovery services, indicating a lack of access or engagement despite an increase year to year. 192

Statewide from 2015 to 2020, the number of individuals diagnosed with an OUD increased from 7,050 to 16,433 (a 133% increase). Of those individuals diagnosed with an OUD, those who received outpatient treatment increased from 37% to 47%. This increase could be due in part to the expansion of Medicaid eligibility in 2014, in addition to overall increases in opioid use over recent decades. People of American Indian and Alaskan Native ethnicity account for 1.1% to 1.3% of OUD diagnoses, 0.3% to 0.5% of those in outpatient treatment, and 0.1% to 0.2% of those on MAT, indicating an underutilization of outpatient services.

Trends are difficult to identify because recent data reflect utilization during the COVID-19 PHE restrictions, as mentioned in the prior section. Treatment utilization in Nevada's Substance Abuse Prevention and Treatment Agency (SAPTA) facilities specializing in SUDs fell by 31% between 2019 and 2020, likely due to COVID-19 restrictions and concerns in the community about the transmissibility of the virus. Not only has the PHE exacerbated mental health and substance use issues, it has also likely contributed to a pent-up demand now that vaccines are available and treatment providers have increased their in-office availability.

General Treatment Issues

Special Populations and Health Equity

Minority Populations

Nevada is currently lacking sufficient data to draw strong and actionable conclusions about disparities in access and treatment for minority populations. However, Medicaid data suggests decreased treatment for Hispanic and Black Nevadans. Approximately 84% of Medicaid members receiving SUD and OUD services were white, 9% were Black, 1% were American Indian/Alaskan Native, and 15% identified as Hispanic. Since Black Nevadans make up 12.1% (versus 9% receiving treatment) of the total population and Hispanics 28.7% (versus 15% receiving treatment), there is likely a significant disparity based on available data. 194 It is not clear why such disparities might exist.

Although Nevada-specific statewide data is not available, literature reviews and national data suggest significant disparities for racial/ethnic minority youth. In a national study, Black youth with SUDs reported having received fewer specialty services. ¹⁹⁵ Both Black and Hispanic youth reported receiving fewer informal treatment supports due to several possible factors involving providers, environmental context, and community resources.

Health disparities are likely a significant gap. More detailed data on SUD in these populations could clearly point to effective strategies to better address unmet prevention, treatment, and recovery needs. Nevada's Office of Minority Health and Equity was recently awarded funds

¹⁹² See Note 187 above.

¹⁹³ Data received from the State of Nevada Department of Health and Human Services Office of Analytics, January 7, 2022.

¹⁹⁴ Ideally these comparisons should be made within the Medicaid population rather than comparing treatment within Medicaid to the entire population.

¹⁹⁵ Alegria, M.I., Carson, M., et al. "Disparities in Treatment for Substance Use Disorders and Co-Occurring Disorders for Ethnic/Racial Minority Youth," Journal of the American Academy of Child & Adolescent Psychiatry, Volume 50 Issue 1 (2011).

by DHHS to continue to build health equity, which will need to be based on strong and informative health equity data.

American Indian/Alaskan Native Populations

Nevada has 27 federally recognized tribes, with 32 reservations or colonies. ¹⁹⁶ 97% of Nevada's Tribal Nations are rural. American Indian/Alaska Natives (Al/AN) make up 1.2% of Nevada's population. Al/AN experience a variety of risk factors for SUDs, including higher unemployment, lower four-year high school graduation rates, and lower annual household income. According to United States Census Bureau aggregate data (2015–2019), the median income among those living on tribal lands is lower and unemployment rates and poverty rates are higher compared to Nevada overall. All these factors tend to increase the likelihood of health disparities.

The health care delivery system for Nevada and parts of Utah and Arizona are overseen by the Phoenix Area Indian Health Service (PAIHS). The system includes healthcare facilities operated by local tribes and Al/AN health programs and encompasses primary care, tertiary care, and specialty services. PAIHS is leading numerous behavioral health-related initiatives. Four health facilities or service units offer either purchased/referred treatment in the local community (Schurz Service Unit) or directly provided treatment in the community that involves some level of substance use-related interventions. There are also two substance use treatment facilities, one of which is for males aged 12 years—18 years.

One of the efforts made by Nevada to address the opioid epidemic in the Tribal Nations was to offer two requests for applications (RFAs) offered through the SOR grant to increase available substance use services. There were no responses from tribal organizations to the RFAs, but the SOR team continues to have ongoing conversations with interested tribal clinics about increasing the accessibility of MAT services, various training opportunities, and support for implementation. The SOR team participates in the Statewide Tribal Consultation on request and maintains relationships with organizations currently distributing naloxone to their communities. The lack of response to the SOR RFAs indicates an opportunity to further engage with the Tribal Nations to determine what sort of funding or technical assistance might be the most well received by the population.

The SOR II Tribal Needs Assessment found that there are no mutual support meetings (e.g., Alcoholics/Narcotics Anonymous) in Las Vegas or Northern Nevada that are Al/AN-specific or located in tribal locations. They did find that Elko, Garnerville, and Owyhee communities near tribal areas did have meetings available. Additionally, only four of the 14 Indian Health Service clinics have a practitioner who is DATA 2000 waivered. Residents of other areas without waivered providers need to drive long distances to receive MAT treatment.

¹⁹⁶ State of Nevada Division of Health Care Financing and Policy. Substance Use Disorder & Opioid Use Disorder in Nevada: Policy Analysis and Infrastructure Assessment Report, 2020.

¹⁹⁷ Ibid

¹⁹⁸ Nevada Center for the Application of Substance Abuse Technologies, Nevada State Opioid Response, and Nevada Department of Health and Human Services, Nevada State Opioid Response Grant II, Year 1: September 20, 2020-September 29, 2021, Annual Performance Progress Report, 2021.
¹⁹⁹ Ibid.

Pregnant Women

Pregnant women in Nevada are much less likely to receive needed opioid treatment. One study found that only 15% of women with an OUD who are covered under Medicaid received treatment. The underlying causes of a lack of treatment are complex and difficult to measure. Most often, the barriers to treatment for pregnant women include a lack of providers willing to provide MAT to pregnant women due to perceived and actual risks, stigma, and fear of losing custody of the child or other children in the household. During the June 2022 meeting of the ACRN, a provider of comprehensive specialty services for pregnant women reported that their services are underutilized, likely because of stigma in the community, both on the part of referral sources and individuals needing treatment. ²⁰¹

Youth

Programming targeted to young adults and transition-age youth is lacking. There is only one facility for youth treatment in the state outside of the PAIHS. Additionally, adolescent beds, certified to treat co-occurring disorders, are lacking. Nevada currently ranks number 51 in the nation among states and US Territories for the prevalence of mental health disorders and access to treatment. ²⁰² SAPTA performed a needs assessment and found there is a critical need for treatment for youth with co-occurring disorders, especially for inpatient facilities, as there is only one in the state that treats youth, making this a difficult service to access for both youth and their families. ²⁰³

The University of Nevada, Reno School of Social Work was awarded a grant to train primary care and other providers on key elements needed to work with children, adolescents, transition-age youth, and their families.²⁰⁴ However, shortages of providers to treat substance use in youth remain and are especially problematic in rural areas. A 2019 Nevada DHHS survey found that state- and community-level stakeholders prioritized young adults and transition-aged youth as among the highest risk for substance use.

While data on youth treatment and follow-up in the juvenile justice system in Nevada is sparse, one national study found that about half of the youth who had been in detention did not receive needed treatment for substance use.²⁰⁵

Rural and Frontier Nevada Residents

Rural and frontier areas are greatly impacted by the lack of local treatment programs while also experiencing higher rates of youth alcohol use, opioid prescribing, and prescription-related overdose deaths. The State is investigating the purchase of mobile RVs to increase the presence of MAT opportunities in high-need communities. Both residential treatment programs and outpatient MAT are concentrated in urban areas of Nevada. A lack of transportation, especially for the long distances people must travel for specialized

²⁰⁰ State of Nevada Division of Health Care Financing and Policy. Substance Use Disorder & Opioid Use Disorder in Nevada: Policy Analysis and Infrastructure Assessment Report, 2020.

²⁰¹ State of Nevada Department of Health and Human Services. "Advisory Committee for a Resilient Nevada (ACRN)." Available at: https://dhhs.nv.gov/Programs/Grants/Advisory_Committees/ACRN/Home/

²⁰² See Note 199 above.

²⁰³ State of Nevada Division of Health Care Financing and Policy. Substance Use Disorder & Opioid Use Disorder in Nevada: Policy Analysis and Infrastructure Assessment Report, 2020.

²⁰⁴ Ibid.

²⁰⁵ Welty, L., Harrison, M., Abram, K., et. Al. "Health Disparities in Drug and Alcohol-Use Disorders: A 12-year Longitudinal Study of Youths After Detention," *American Journal of Public Health*, Volume 16 (2016), pp. 872–880.

treatment, only exacerbates the disparity. The Nevada Infrastructure Assessment Report summarized that rural and frontier residents have "little to no access to mental health services."²⁰⁶

Services for Co-Occurring Mental Health and SUDs

Access to mental health care also impacts opioid treatment access and recovery, making the capacity of the mental health treatment system important to the State's opioid response. Unfortunately, Nevada has been ranked number 42 compared to all other states for low access to care and high prevalence of mental illness in adults.²⁰⁷ For youth, Nevada is ranked number 51 in the country for mental health prevalence and treatment access.

SAMHSA reports that over a third of people who seek treatment for opioid use have a co-occurring mental health diagnosis.²⁰⁸ Additionally, people who have both an OUD and a comorbid mental health condition are at higher risk of self-harm, especially when they have previously experienced trauma.

Although mental health and SUDs co-occur at a high rate, not all providers of SUD services are willing or trained to simultaneously treat both mental illness and SUDs, leaving people with co-occurring disorders at a disadvantage when seeking treatment. Fortunately, Nevada SAPTA offers certifications to providers who meet specific criteria for treating co-occurring disorders, with 108 such certified facilities for adults and only 39 for adolescents. This type of certification can help individuals identify treatment providers who will better meet their needs.

However, according to numerous reports, there are still not enough of these certified providers to meet community needs. The Nevada Minority Health and Equity Coalition qualitative study noted that respondents with lived substance abuse experience reported the need for more mental health treatment during and after MAT to improve recovery outcomes.²⁰⁹ A State needs assessment also identified the critical need for the treatment of youth with co-occurring disorders.²¹⁰

Finally, although some efforts have been made, such as the expansion of individuals able to be served by the Las Vegas-based Eighth Judicial MAT Re-Entry Court to include those with a stimulant disorder, interventions for people who use multiple substances should be available statewide. Continued focus on solely addressing OUDs will not be as effective if treatment protocols for co-occurring use of stimulants and other substances are not a part of an integrated treatment approach.

Evidence-Based Care

While access to treatment is essential, it is also important that the treatment available be evidence-based and oriented toward evaluating outcomes for treatment recipients. Nevada

²⁰⁶ State of Nevada Division of Health Care Financing and Policy. Substance Use Disorder & Opioid Use Disorder in Nevada: Policy Analysis and Infrastructure Assessment Report, p. 76, 2020.

Mental Health America. "The State of Mental Health in America," 2021. Available at: https://mhanational.org/issues/state-mental-health-america

²⁰⁸ Substance Abuse and Mental Health Services Administration. *Treatment Improvement Protocol (TIP)* 42: Substance Use Disorder Treatment for People with Co-Occurring Disorders, 2020.

²⁰⁹ Nevada Minority Health and Equity Coalition, School of Public Health, University of Nevada, Las Vegas. *Voices of the Opioid Epidemic: Perspectives of Those with Lived Experience in Nevada*. 2022.

²¹⁰ State of Nevada Division of Health Care Financing and Policy. Substance Use Disorder & Opioid Use Disorder in Nevada: Policy Analysis and Infrastructure Assessment Report, 2020.

lacks a standard measure or monitoring capability to ensure treatment across all settings is delivered according to evidence-based standards and that outcomes are tracked. Training in and implementation of evidence-based models is mainly left to the discretion of individual providers and agencies. However, Integrated Outpatient Treatment and Recovery Centers and Certified Community Behavioral Health Clinics are comprehensive treatment provider types that are required to have training in evidence-based practices and monitor outcomes.

Discharge and Transition of Care

The 2020 Medicaid data shows a need for improvement in both seven-day and 30-day Healthcare Effectiveness Data and Information Set measures of follow-up after an ED visit for alcohol and other drug use or dependence. While the average national Medicaid managed care rates were 13.8 for seven-day follow-up and 20.2 for 30-day follow-up in 2020, Nevada's MCOs ranged 10 to 16.9 for seven-day follow-up and 14.7 to 22.2 for 30-day follow-up, with a trend downward since the second quarter of 2020. The downward trend in the second quarter is consistent with the timing of the COVID-19-related PHE restrictions and the associated drop-in outpatient services. For Medicaid FFS, which is mostly in the rural counties, rates were flat at a range of 8.5 to 11.3 for seven-day follow-up and 13.2 to 17.4 for 30-day follow-up, with the highest rates in the third quarter of 2020. Additionally, readmissions among beneficiaries with a SUD totaled 1,933 among FFS Medicaid and 2,732 for Medicaid members in managed care. This data should be carefully interpreted due to the timing of the COVID-19 PHE. It generally supports the need for better discharge planning and transition for the SUD population.

Qualitative data also supports this need. The 2021 study of people with lived experience with opioids reported a significant need for better coordination among different levels of treatment programs and better supports upon discharge back to the community.²¹²

Workforce Shortages

The National Drug Helpline cited factors contributing to the risk of overdose fatalities, such as reduced access to treatment programs, including EDs, and lost healthcare capacities due to staff falling sick, among others. The COVID-19 PHE has amplified the workforce shortage across sectors. Rural health development continues to be limited by staffing shortfalls and limited resources while states are trying to expand MAT services. Nevada continues to lack behavioral health and medical providers, especially in the rural and frontier areas. All but one of Nevada's counties (Washoe) are designated Mental Health Professional Shortage Areas.

Workforce shortages present a key risk factor for individuals seeking treatment. Federal data from 2021 indicates that over 2,445,000 Nevadans live in designated mental health care Health Provider Shortage Areas (HPSAs), with 52 HPSA designation areas as measured by available psychiatrists.²¹⁴ Only 35.4% of the estimated need for mental health providers is

²¹¹ Data received from the State of Nevada Department of Health and Human Services, April 2022.

²¹² Nevada Public Health Training Center. Overdose Data to Action (OD2A): Formative Research to Investigate Barriers and Facilitators to Accessing Services Among Current and Former Opioid Users in Nevada: Report of Key Findings and Recommendations, 2021.

²¹³ Nevada Public Health Foundation, Nevada Department of Health and Human Services, and PACT Coalition. *Final Report of Nevada's Summit Proceedings*, 2019.

²¹⁴ Kaiser Family Foundation. "Mental Health Care Professional Shortage Areas (HPSAs)," accessed for September 30, 2021. Available at: <a href="https://www.kff.org/other/state-indicator/mental-health-care-health-professional-shortage-areas-hpsas/?currentTimeframe=0&sortModel=%7B%22colld%22:%22Location%22,%22sort%22:%22desc%22%7D

currently being met, with 111 additional providers needed in order to remove the HPSA designation.²¹⁵ HRSA estimates that by 2030, the national supply of adult psychiatrists will decrease by 20%, which indicates a trend in the wrong direction compared to Nevada's needs.²¹⁶ Additionally, 100% of all Nevada counties (except Washoe) are designated mental health care shortage areas, again as pertains primarily to psychiatrists.²¹⁷

While nationally, the average number of SUD providers is 32 per 1,000, Nevada currently averages 11 providers per 1,000.²¹⁸ HRSA estimates that by 2030, the national supply of addiction counselors will only increase by 3%, and demand is expected to increase by 15%.²¹⁹ The lack of providers presents challenges when individuals attempt to access services and support.

With more providers also concentrated in urban areas, access limitations experienced by rural residents are even more pronounced. At the June 2022 ACRN meeting, one rural community leader reported that rural areas lack paid internship opportunities that would not only keep local residents in the areas as they train and work but promote more people choosing to work in behavioral health because they do not have to relocate to complete their training. ²²⁰

CAST results indicated a significant shortage in outpatient treatment capacity for psychiatrists and psychologists throughout Nevada. Northern and Rural Behavioral Health Regions reported significant deficits in licensed counselors. The CAST report suggested that the shortages varied by region, with poverty and insurance status limiting available providers in urban areas and distance to providers/provider availability limiting capacity in rural and frontier areas.

Telehealth

Telehealth offers opportunities to close some of the gaps in access to care in rural and frontier areas if those areas have access to technology and internet service in their homes or nearby. Nevada providers and other entities have awarded numerous federal grants to strengthen telehealth infrastructure.²²²

Nevada is considered to have progressive telehealth regulations.²²³ AB 181, filed in September of 2020, ensures that any insurer or other organization providing health coverage through Medicaid provides benefits for mental health or SUDs at fair coverage as that of medical and surgical needs. SB 5, effective October 1, 2021, has instituted the requirement that telehealth data is collected and analyzed to improve equity. The federal SUPPORT Act

²¹⁵ The calculation of HPSA is primarily based on psychiatrist availability, not on other mental health providers such as psychologists, clinical social workers, psychiatric nurse practitioners, and marriage and family therapists.

²¹⁶ Health Resources & Services Administration Health Workforce. "Behavioral Health Workforce Projections," accessed April 2022. Available at: https://bhw.hrsa.gov/data-research/projecting-health-workforce-supply-demand/behavioral-health

²¹⁷ State of Nevada Division of Health Care Financing and Policy. Substance Use Disorder & Opioid Use Disorder in Nevada: Policy Analysis and Infrastructure Assessment Report, 2020.

²¹⁸ Ibid.

²¹⁹ See Note 215 above

²²⁰ State of Nevada Department of Health and Human Services. "Advisory Committee for a Resilient Nevada (ACRN)." Available at: https://dhhs.nv.gov/Programs/Grants/Advisory_Committees/ACRN/Home/

²²¹ State of Nevada Department of Health and Human Services, Division of Public and Behavioral Health, *Nevada Substance Abuse Prevention and Treatment Agency Capacity Assessment Report: Nevada*, 2019.

²²² State of Nevada Division of Health Care Financing and Policy. Substance Use Disorder & Opioid Use Disorder in Nevada: Policy Analysis and Infrastructure Assessment Report, 2020.

²²³ Ibid

Section 2001 now allows people covered by Medicare to receive telehealth services in their homes rather than having to travel to a facility. This incentivizes more providers to continue or expand their telehealth services, benefiting the rural and frontier communities. Telehealth in Nevada is a strength that could be built upon to bolster treatment access in all areas of the state. COVID-19 flexibilities further promoted the use of telehealth, with the additional benefit of increasing access in rural communities through suspension of the telephonic restrictions, allowing telehealth for group therapy and allowing people to receive telehealth in their homes.

Outpatient Treatment

Certified Community Behavioral Health Clinics

Nevada is expanding its Certified Community Behavioral Health Clinic (CCBHC) capacity, with six CCBHCs under the Medicaid State Plan, three under a Centers for Medicare & Medicaid Services (CMS) demonstration, and six supported by a SAMHSA grant. CCBHCs offer critical outpatient services that can fill gaps in the service system, including opioid treatment, physical and behavioral health care integration, and 24/7 crisis services. The CCBHCs are expected to improve the quality of community-based treatment through attention to data-based outcomes and monitoring and additional training requirements in best practice treatment models. However, currently, the CCBHCs do not cover every geographical area. Many providers are relatively new to this model, so over time, the impact on individuals with OUD is likely to increase as they gain more experience and more clients.

IOTRCs

The State has built a hub-and-spoke infrastructure through IOTRCs. Nevada has three hubs with nine locations and more than 190 spokes serving the counties of Clark, Washoe, Elko, and Carson City. More than 4,000 patients are receiving OUD treatment and recovery support services through this system.²²⁴

IOTRCs provide regional expertise and comprehensive outpatient services, including MAT, referral to community resources, care coordination, and recovery supports. IOTRC hubs can only be Federally Qualified Health Centers (FQHCs), CCBHCs, and OTPs. ²²⁵ The intent for IOTRCs is that individuals need to come to the central hub on a minimal basis while receiving MAT, with other treatment and support resources at the spokes of the hub frequently utilized. The spokes will be in more areas, making it more likely that they will be closer to the individual's home to make adherence to treatment accessible where issues such as childcare or transportation may present a challenge.

While IOTRCs play an essential role in improving access, reports indicate that there may not be sufficient spokes in rural and frontier areas and that reimbursement and overall infrastructure need to be enhanced.

²²⁴ State of Nevada Division of Health Care Financing and Policy. Substance Use Disorder & Opioid Use Disorder in Nevada: Policy Analysis and Infrastructure Assessment Report, 2020.

²²⁵ State of Nevada Division of Health Care Financing and Policy, Nevada's Sustainability Plan to Support Expansion of SUD and OUD Treatment and Recovery Provider Capacity, 2021.

MAT

Qualitative data from the study conducted by the Nevada Minority Health and Equity Coalition also indicates difficulty accessing MAT services, especially in rural areas and on reservations. In 2020, the Nevada State Medicaid Services Manual was updated to include a separate chapter for MAT services, making information on providing the service more accessible to interested providers and signaling the increasing dedication of Nevada to opioid treatment services. OTP and Office-Based Opioid Treatment (OBOT) services are not widely available in rural and frontier areas, in part, because the volume of the population in these areas is too small to sustain brick-and-mortar programs and to indicate a need for IOTRC expansion.

Opioid Treatment Programs

Nevada has 15 OTPs offering MAT in outpatient settings, but only in Clark, Washoe, and Carson City Counties, leaving 13 counties without any OTP. In a state survey, most OTPs reported that they have additional treatment capacity, indicating that either the people who need treatment are not able to access it (due to transportation, lack of knowledge of the system, or stigma) or the treatment programs are not located in the areas where residents need them.

Office-Based Opioid Treatment

Thirteen counties in Nevada have OBOT. Only Nevada's urban areas, Carson City, Clark, and Washoe Counties, have more than 10 providers, and eight of the 13 counties have fewer than five providers. Pevada's analysis of OBOT providers found that only a few of the OBOT providers were prescribing up to their DATA 2000 waiver capacity. The most significant barriers to serving more people were reimbursement, lack of time, and referrals. In addition, only about one-fourth of the OBOTs that responded to the State's survey reported offering counseling, which is a best practice for MAT. Additionally, at least part of every county in Nevada is designated as a HPSA, so the baseline availability of providers who could potentially become DATA 2000 waivered is lacking.

²²⁶ Nevada Minority Health and Equity Coalition, School of Public Health, University of Nevada, Las Vegas. *Voices of the Opioid Epidemic: Perspectives of Those with Lived Experience in Nevada*, 2022.

²²⁷ See Note 223 above.

²²⁸ State of Nevada Division of Health Care Financing and Policy, Substance Use Disorder & Opioid Use Disorder in Nevada: Policy Analysis and Infrastructure Assessment Report, 2020.

Figure 6. Distribution of OBOT²²⁹



²²⁹ State of Nevada Division of Health Care Financing and Policy, *Substance Use Disorder & Opioid Use Disorder in Nevada: Policy Analysis and Infrastructure Assessment Report*, 2020.

Gaps in Outpatient Treatment²²⁹

- · Data on equity and disparities in treatment outcomes for racial and ethnic minorities
- Provider availability for pregnant women with OUD
- Treatment/provider availability for individuals with co-occurring disorders, especially youth, and serving youth in inpatient and residential facilities
- Access to mental health care as compared with disease prevalence and demand for treatment
- Residential and outpatient MAT programs in rural and frontier areas
- Transportation to treatment and recovery supports, especially in rural and frontier areas and for non-Medicaid populations
- Withdrawal management services with seamless transfer to treatment after detoxification
- Utilization of existing OTPs to capacity
- Availability of OTPs in most counties
- OBOT in rural and frontier areas
- Counseling for individuals receiving OBOT
- Psychiatrists and psychologists specializing in SUD psychotherapy
- Outpatient detoxification and licensed drug and alcohol counselors in rural regions
- MAT and other treatment interventions in justice facilities
- Evidence-based treatment protocols for those using multiple substances and for those with co-occurring mental health and physical health disorders

Inpatient, Residential, and Detoxification/Withdrawal

Higher levels of care, such as inpatient, withdrawal management, and residential services, can also be particularly skewed toward urban areas and difficult to expand due to infrastructure costs. The CAST inpatient categories of short-term rehabilitation (less than 30 days) and long-term rehabilitation (more than 30 days) were identified as lacking capacity relative to need in all regions of the state.²³¹ In June 2021, the State reported having 929

²³⁰ The designation of a gap does not mean the service or program does not exist, but that it is currently insufficient in scope, geographic coverage, resources for sustainability, or populations covered.

²³¹ State of Nevada Department of Health and Human Services, Division of Public and Behavioral Health, *Nevada Substance Abuse Prevention and Treatment Agency Capacity Assessment Report: Nevada*, 2019.

licensed residential and withdrawal management inpatient/residential beds classified as Institutions for Mental Disease (IMD), 95% of which are in Las Vegas, Reno, or Carson City. Nevada identified that 86% of withdrawal management and residential treatment beds are not eligible for Medicaid reimbursement for most adults under 65 years, due to their classification as IMDs under federal regulations. ²³² In the absence of these services for many Medicaid beneficiaries, beneficiaries have likely defaulted to either more expensive and potentially less effective care through multiple ED visits and regular inpatient hospital stays or under-treatment and less recovery, resulting in higher crisis utilization.

In 2021, Nevada's plan to address significant gaps in the substance use system through the 1115 waiver for SUD services was submitted for approval to CMS. ²³³ The pending waiver includes adding residential and withdrawal management services for SUD (ASAM levels 3.1: Clinically Managed Low-Intensity Residential Program, 3.2: Clinically Managed Residential Withdrawal Management, 3.5: Clinically Managed Medium Intensity Residential Program, and 3.7: Medically-Monitored Inpatient Programs). Currently, 86% of Nevada's withdrawal and inpatient resources are not reimbursable by Medicaid because of the federal IMD exclusion. The waiver also opens the 929 IMD beds for Medicaid payment for an average stay of 30 days for beneficiaries between the ages of 22 years–64 years, a previously excluded benefit for IMDs, and provides case management for beneficiaries in IMD facilities which do not have a co-occurring mental health diagnosis (co-occurring diagnoses are already eligible for case management). Pending approval, the waiver's effective date could be January 1, 2023. While the release only affects care funded by Medicaid, expanded funding for these services is likely to result in better sustainability and growth options for those already established.

Although the State is addressing gaps in substance use services related to the need for community-based residential treatment and withdrawal management, implementation is not likely to begin until 2023 and is mostly focused on Medicaid beneficiaries. Resources may be needed to help with the infrastructure providers will need to create or expand into the new services anticipated to be approved under the 1115 SUD waiver.

²³² State of Nevada Department of Health and Human Services. Section 1115 Demonstration Waiver Nevada's Treatment of Opioid Use Disorders (OUDs) and Substance Use Disorders (SUDs) Transformation Project, September 2021. Available at: https://dhcfp.nv.gov/uploadedFiles/dhcfpnvgov/content/Public/AdminSupport/MeetingArchive/PublicHearings/2021/SPA_PH_10_26_21_NV_1115_Waiver.pdf
https://dhcfp.nv.gov/uploadedFiles/dhcfpnvgov/content/Public/AdminSupport/MeetingArchive/PublicHearings/2021/SPA_PH_10_26_21_NV_1115_Waiver.pdf
https://dhcfpnvgov/content/Public/AdminSupport/MeetingArchive/PublicHearings/2021/SPA_PH_10_26_21_NV_1115_Waiver.pdf
<a href="https://dhcfp.nv.gov/uploadedFiles/dhcfpnvgov/content/Public/AdminSupport/MeetingArchive/PublicHearings/2021/SPA_PH_10_26_21_NV_1115_Waiver.pdf

Gaps in Inpatient, Residential, and Detoxification/Withdrawal

- Short- and long-term rehabilitation in all regions of the state
- Funding for withdrawal and residential treatment beds for Medicaid beneficiaries (ages 22 years–64 years) and the uninsured
- Supports for people who have completed detoxification but are awaiting treatment
- Short-term rehabilitation (< 30 days) and long-term rehabilitation (30+ days) statewide
- Access to inpatient, residential, and withdrawal management services in rural areas
- Funding for infrastructure to expand withdrawal and other levels of care

Crisis Services

In addition to inpatient and outpatient, a robust continuum of crisis services is essential for responding to opioid-related crises and ensuring recipients are effectively connected to treatment after the crisis. Significant gaps do exist across the state with respect to crisis services, as indicated in the Nevada Crisis Care Response System: Assets and Gaps report. One indicator of the need for better community-based crisis response capacity is ED utilization for substance use problems, which are not best addressed in that setting. Most recently, Medicaid data from the first quarter of 2021 shows a rate of 352.1 per 1,000 FFS beneficiaries and 408.4 under managed care. In Medicaid, 2,408 people received a crisis service outside of the ED or inpatient setting in 2020. Nevada's crisis system could be enhanced to decrease some of the ED utilization for substance use and increase crisis response capacity.

In addition to mental health and substance use comorbidity, opioid use alone creates crises that can be addressed by the behavioral health crisis system. Along with the work accomplished to implement 988 by the summer of 2022, and implementation of crisis stabilization units (CSUs), expansion of mobile crisis teams that are trained in harm reduction and can carry naloxone are also essential to addressing the opioid crisis.

9-8-8 Crisis Hotline

As recommended by SAMHSA's National Guidelines for Behavioral Health Crisis Care Best Practice Toolkit, ²³⁶ Nevada has done a great deal of work to assess and improve the current crisis system. Planning is underway for the State's new 988 framework, for a consistent evidence-based model for mobile crisis that includes a multi-disciplinary team of clinicians and peers and 24/7 in-person response, and for CSUs. Nevada already has a robust regional crisis call system through Crisis Support Services of Nevada, but the system cannot independently dispatch mobile crisis-type teams. There are crisis lines specific to regions

²³⁴ State of Nevada Department of Health and Human Services. Nevada's Crisis Care Response System: 2020 Statewide Assets and Gaps Analysis, 2020.

²³⁵ Data received from the State of Nevada Department of Health and Human Services, January 10, 2022.

²³⁶ Substance Abuse and Mental Health Agency, National Guidelines for Behavioral Health Crisis Care: Best Practice Toolkit, 2020.

and targeted to children and adolescents that have the ability to dispatch specialized child mobile crisis teams in Reno and Las Vegas. Furthermore, the mobile crisis element of CCBHCs is dispatched by their local CCBHC crisis line rather than through one of the other crisis lines, unless they happen to be contacted by 911 for co-response with law enforcement. Nevada is progressing in its system by planning for a more robust 988 service that is comprehensive, a single point of contact for behavioral health crisis, and can potentially dispatch mobile crisis teams across the state. The crisis line is intended to address both substance use and mental health crises.

Mobile Crisis Teams

Nevada's CCBHCs fill gaps in mobile crisis in more populated regions, and many carry naloxone and other harm reduction tools and educational materials. The State's efforts to increase the availability of mobile crisis services, along with additional resources, to the whole community should help decrease ED utilization and help those in a SUD-related crisis to connect to treatment and recovery resources. However, Nevada's CCBHCs are in various stages of refinement of their mobile crisis teams, are not yet serving their communities to the capacity needed, and are not uniformly covering rural and frontier areas. Therefore, Nevada lacks a consistent and coordinated, in-person, evidence-informed 24/7 statewide mobile crisis response system. Such a response system is essential for saving lives in overdose situations, as well as ensuring people receive appropriate follow-up care.

Nevada has some innovative mobile crisis-type teams, including child mobile crisis teams that can respond in person in Reno and Las Vegas. However, their capacity is limited and backed up by telephonic crisis line resources. Rural areas of Nevada have access to telephonic and tele-video crisis care for adults and children, but the intervention is more like that of a crisis call center.

Law enforcement co-responder models with embedded behavioral health clinicians exist in Douglas and Lyon counties, Sparks City, Carson City, and Reno, but in most cases the behavioral health clinician is dressed in a uniform, which is not a preferred model of response, and due to limited team hours, the response is not usually immediate. Two agencies have developed and are staffing Mobile Recovery Outreach Teams to engage within emergency rooms and community agencies in Northern and Southern Nevada through SOR funding.²³⁷

Las Vegas has a unique ambulance-based mobile crisis model through Las Vegas Fire and Rescue that is available only in a specific downtown area and is available nearly 24 hours per day. Due to the paramedics' advanced scope of practice, transportation can be offered directly to behavioral health facilities rather than going through an ED for medical clearance, but it is limited in capacity. Reno has recently implemented a similar program.

Overall, the current in-person response resources have limited capacity to respond quickly and robustly to everyone in their local communities. Some current in-person crisis teams (CCBHCs in particular) appear to be underutilized at this time, with low per-month requests for mobile services compared to the size of the population where they are located. If more people took advantage of this resource, the community needs would quickly outstrip the

²³⁷ Nevada Center for the Application of Substance Abuse Technologies, Nevada State Opioid Response, and Nevada Department of Health and Human Services. Nevada State Opioid Response Grant II, Year 1: September 20, 2020-September 29, 2021, Annual Performance Progress Report, 2021.

teams' capacities. In areas such as Southern Nevada, where there is no in-person mobile crisis response, resources are needed to set up models that can adequately serve the sparsely populated, but expansive, geographic region. As the providers and the State increase education to the community about this resource, providers of mobile crisis may need assistance increasing their own capacity to respond. Additional staff, which is difficult to find due to workforce shortages, training, and adjustment to a "firehouse model" where staff is available 24/7/365, are challenges with which providers are likely to need technical assistance. Reimbursement for current crisis codes is not likely to support this always-available, in-person model.

SB 390 affirmed the State's commitment to expanding its mobile crisis system and included the requirement that peers be an essential part of mobile crisis teams.²³⁸ Therefore, more peers will be necessary to help staff these teams than the State currently has available.

Crisis Stabilization Units

Nevada is currently working on developing and expanding CSUs, the "somewhere to go" element of the Crisis Now model of comprehensive crisis services. Ensuring these units can serve individuals with OUDs is essential for rounding out the mobile crisis response system. CSUs only exist in urban areas, and they offer one bed per 100,000 residents rather than the recommended three beds per 100,000 residents. Urban areas have the infrastructure to expand to the recommended three beds per 100,000 residents likely needed to serve local residents. ²³⁹ The Rural, Clark, Southern, and Washoe Behavioral Health Regions lack dedicated acute stabilizations units within a reasonable distance from most residents. Instead, residents are transported long distances to facilities by limited public safety resources (ambulances and flight) at great cost. Nevada calculated that 123 crisis beds are needed to adequately serve the state. Due to the rural and frontier nature of Nevada, they would need to be somewhat geographically distributed.

Secure Behavioral Health Transportation

One intervention Nevada has undertaken to address SDOH as a barrier has been to enable non-emergency Secure Behavioral Health Transport in the Medicaid State Plan to transport a person in a mental health crisis or other behavioral health condition to be taken to a treatment site. This effort should assist in increasing available transportation access to individuals who require a treatment intervention but do not need an ambulance for transport. However, as of the publication date of this report, no providers have been certified to provide this service, although a few are in the application process.

²³⁸ Senate Bill 390. Available at: https://www.leg.state.nv.us/App/NELIS/REL/81st2021/Bill/8095/Text

²³⁹ State of Nevada Department of Health and Human Services. Nevada's Crisis Care Response System: 2020 Statewide Assets and Gaps Analysis, 2020.

²⁴⁰ Nevada Division of Health Care Financing and Policy. *Nevada's Sustainability Plan to Support Expansion of SUD and OUD Treatment and Recovery Provider Capacity*, 2021.

Gaps in Crisis Services

- Statewide, consistent and coordinated, in-person, 24/7 mobile crisis response system
- Single point of contact for behavioral health crises
- Dispatch independent mobile crisis teams through central crisis call center
- Mobile crisis teams that are trained in harm reduction and carry naloxone
- CSUs, especially accessible to rural and frontier areas
- Staffing for crisis system

Treatment in Criminal Justice Settings

Criminal justice programming presents another area of need. Access to MAT and other treatment interventions within the jails and prisons is very limited, and individuals transitioning from incarceration to the community have limited access to treatment or care management in the community.²⁴¹ Although progress has been made through drug treatment courts and similar interventions, these opportunities are not uniformly available in all criminal detention centers.

Drug Courts

Drug courts can improve SUD treatment and recovery in the criminal justice population. MAT is utilized across all courts with opioid programming and is now considered the standard of care. Youth offender and reentry programs have been incorporated into drug courts, addressing the needs of youth as well as adults. A strong relationship between probation/parole and the courts ensures access to treatment, case management, and supports necessary to maintain recovery. Drug courts have also become increasingly invested in trauma-informed care and SDOH to allow judges a full picture of the needs of the individual and to assist in a focus on recovery rather than punishment. For the Washoe County Second Judicial Court, 92% of graduates of the State recidivism program remained arrest-free. A gap in services currently exists for this population, as drug courts and services ranging from treatment to housing are not universally available, leading to a cycle of relapse and oftentimes re-incarceration.

Reentry and Post-Release

Engagement during incarceration is crucial, as individuals incarcerated are in a forced state of abstinence and, therefore, are more likely to relapse and overdose upon release. A warm handoff makes a significant difference, as does the education of and the relationship with

²⁴¹ State of Nevada Division of Health Care Financing and Policy, Substance Use Disorder & Opioid Use Disorder in Nevada: Policy Analysis and Infrastructure Assessment Report, 2020.

²⁴² Nevada Overdose to Action and University of Nevada School of Community Health Sciences. Nevada's Overdose Landscape Presentations, July 7, 2021.

parole and probation officers about the needs of an individual struggling with substance use upon release.

Insufficient support upon reentry presents a leading cause of relapse and opioid overdose. Among Hispanic Nevadans who died of opioid overdoses, 5% had been recently released from the criminal justice system. A small qualitative study of people who are currently using or have used opioids indicated that some individuals experience a lack of community-based, accessible resources post-release, which they feel contributes to the cycle of drug use and justice involvement. He survey concluded that there is a significant need for transitional and clinical services for the justice population, citing long waiting lists, poor coordination in programs, an overall lack of programs, difficulties reinstating Medicaid, and other challenges people leaving justice settings have in transitioning to care and housing in the community. Washoe County and Mineral County jail facilities have implemented a program for naloxone distribution upon release, and Washoe County provides naloxone to parole officers trained in harm reduction. However, these programs are not statewide, and consistent warm handoffs with the community are still needed.

Public Perception of Justice-Based Interventions

The 2020 Clark County Community Perceptions of Drug Use and Harm Reduction Survey, which included 669 respondents, included questions regarding public perceptions of drug misuse and justice involvement. The respondents agreed or strongly agreed that youth who use drugs are likely to commit crimes, and 54.9% of respondents agreed or strongly agreed that nonviolent criminal drug offenders should have access to various drug rehabilitation programs in Nevada. Half of the respondents (50.5%) agreed or strongly agreed that Southern Nevada should have a program that allows individuals to go to drug treatment therapy rather than jail if they have committed a nonviolent minor crime. Only 48.7% agreed or strongly agreed that treatment should be available to all individuals who misuse drugs. This data highlights the need for public education and sensitization to the importance and impact of treatment and prevention services for individuals re-integrating into the community post-incarceration. Without public support, funding to fully implement these important programs will be difficult to obtain.

²⁴³ Larson Institute/Nevada Overdose to Action. 2020 Hispanic/Latinx Overdose, 2021.

²⁴⁴ Nevada Public Health Training Center. Overdose Data to Action (OD2A): Formative research to investigate barriers and facilitators to accessing services among current and former opioid users in Nevada: Report of Key Findings and Recommendations, 2021.

²⁴⁵ Nevada Institute for Children's Research and Policy and the Cannon Survey Center. 2020 Clark County Community Perceptions of Drug Use and Harm Reduction Survey Report, 2020.

²⁴⁶ The designation of a gap does not mean the service or program does not exist, but that it is currently insufficient in scope, geographic coverage, resources for sustainability, or populations covered.

Gaps in Treatment in the Criminal Justice System²⁴⁵

- Post-release bridging services to offer engagement during incarceration and transitional support into the community
- Knowledge base of probation/parole offices on the needs of individuals on release/community reentry regarding treatment support options and harm reduction
- Statewide availability of drug courts and transitional/reentry services and supports ranging from treatment to housing
- Public support for treatment and prevention services for individuals re-integrating into the community post-incarceration
- Access to MAT and other treatment interventions within the jails and prisons

Recovery Supports

A Recovery Oriented System of Care "...is a coordinated network of community-based services and supports that is person-centered and builds on the strengths and resiliencies of individuals, families, and communities to achieve abstinence and improved health, wellness, and quality of life for those with or at risk of alcohol and drug problems." Recovery supports are an essential component of relapse prevention, as well as for good treatment engagement and outcomes. Overall, Nevada's 2019 assessment identified that the category of recovery has a 63% unmet need/insufficient capacity statewide. 248

Recovery supports vary greatly by region, as they are often less structured, less formal, and tailored to individual support needs. There are several recovery resources funded by grants and State funds across the state. Foundation for Recovery offers outreach in several settings, including women in Washoe County Corrections, local and rural hospitals in Northern Nevada, and in the community focused on populations experiencing homelessness. SOR funding has provided support for two peer-led programs, mobile recovery teams, peer recovery support services, and peer-led warm lines. Within these services, individuals are helped with housing, employment, transportation, legal issues, and other supports that promote recovery and well-being. While impressive, these programs are limited in scope and availability. The State also appears to lack statewide community-based recovery supports such as recovery centers. Documents reviewed did not mention recovery supports targeted at children, adolescents, or transition-age youth.

²⁴⁷ Substance Abuse and Mental Health Services Administration. *Recovery-Oriented Systems of Care Resource Guide*, 2010. Available at: https://www.samhsa.gov/sites/default/files/rosc_resource_guide_book.pdf

²⁴⁸ State of Nevada Division of Health Care Financing and Policy. Substance Use Disorder & Opioid Use Disorder in Nevada: Policy Analysis and Infrastructure Assessment Report. 2020.

²⁴⁹ State of Nevada Division of Health Care Financing and Policy. Substance Use Disorder & Opioid Use Disorder in Nevada: Policy Analysis and Infrastructure Assessment Report. 2020.

Nevada's June 2019 Statewide assessment using SAMHSA's CAST reviewed the capacity of recovery supports and identified needs, which varied by region, in the following categories:²⁵⁰

- Religious or spiritual advisors
- 12-step groups
- Transportation
- Employment support
- Educational support for those who have completed treatment
- Parenting education
- Assistance obtaining housing
- Assistance obtaining health insurance

A lack of capacity was identified for religious or spiritual advisors in all regions of the state, and the categories of employment support for those receiving treatment, assistance obtaining housing, and assistance obtaining health insurance were also noted to lack capacity relative to need in four out of five behavioral health regions of the state. ²⁵¹ Twelve-step groups, transportation for those receiving treatment, and parenting education for individuals with an SUD were identified as having adequate capacity at the state level, with a few regions noting gaps in those categories. Overall, the CAST prioritized housing and transportation as the most significant, foundational needs, considering that other recovery supports were being addressed by other entities. A small qualitative study of current and former opioid users indicated that the various treatment and support programs are fragmented and inadequate for the complexities of SUD. ²⁵² These individuals expressed a desire to be more integrated into the community and identified a need for more employment support, volunteer opportunities, recovery centers, and faith-based organizations to round out a recovery-oriented system of care.

The qualitative study of Nevadans with lived experience noted that peer supports are essential, not only in gaining trust for those in treatment, but also in offering recovery employment or volunteer opportunities. ²⁵³ They additionally noted that upon discharge from treatment, they were not educated on resources that would help maintain recovery.

Peer Support

Peer and Recovery Support Specialists (PRSS) have increasingly been shown to be an effective component of a substance use treatment continuum and should be woven

²⁵⁰ State of Nevada Department of Health and Human Services, Division of Public and Behavioral Health. *Nevada Substance Abuse Prevention and Treatment Agency Capacity Assessment Report: Nevada*, 2019.

²⁵¹ See Note 248 above.

²⁵² Nevada Public Health Training Center. Overdose Data to Action (OD2A): Formative research to investigate barriers and facilitators to accessing services among current and former opioid users in Nevada: Report of Key Findings and Recommendations, 2021.

²⁵³ Nevada Public Health Training Center. Overdose Data to Action (OD2A): Formative research to investigate barriers and facilitators to accessing services among current and former opioid users in Nevada: Report of Key Findings and Recommendations, 2021.

throughout prevention, treatment, and recovery. In Nevada, peer supports have also been highlighted as a priority area for supporting pregnant and postpartum women and as a vital component of a successful crisis care response system, and prioritized by those with lived experience as an area of recommended growth:

- The Perinatal Health Action Plan, Goal 1, Primary Priority 1: Development of Services, includes advocacy for the development of programs that build in peer support, removal, or modification of prior authorization requirements for peer recovery support services to increase access to care, promotion of 24/7 peer-led warm lines, and continued State support of scholarships for peer recovery and support specialists working towards certification.²⁵⁴ These issues are also noted more generally in the 2020 "Substance Use Disorder & Opioid Use Disorder in Nevada: Policy Analysis and Infrastructure Assessment Report"²⁵⁵ and flagged for expansion in the related 2021 plan to expand capacity, "Nevada's Sustainability Plan to Support Expansion of SUD and OUD Treatment and Recovery Provider Capacity."²⁵⁶
- The 2020 report, "Nevada's Crisis Care Response System: Assets and Gaps,"²⁵⁷ highlights peers as an element of a successful crisis response system through employment in Mobile Crisis Teams and Crisis Stabilization Facilities. Peer involvement in mobile crisis response was noted as a gap in Northern Behavioral Health Region counties, whereas Washoe County was highlighted as having peer support integrated in all but one crisis stabilization facility, although peers are not yet integrated into mobile response teams. The Southern Region was also flagged as lacking in mobile crisis response overall, as well as lacking in peer resources. For call center hubs, the need for peer staffing was highlighted as a priority by the Northern and Rural regions. Overall, the significant role of peers was noted as one of the top three gaps in essential principles and practices in all regions of the state.
- Themes identified through the 2022 report "Voices of the Opioid Epidemic, Perspectives
 of Those with Lived Experience in Nevada"²⁵⁸ include the recommendation for peer
 support for individuals who use/used and for families of those who use/used, as well as
 increasing availability of support groups to help both individuals who use/used and for
 families of those who use/used.

The second round of SOR funding expanded peer support services, resulting in 608 new clients receiving peer support assistance. Nevada is using SOR funding to place PRSS in the hospitals to assist with opioid emergencies. The first hospital to implement this was in Reno in June 2021, with brief mid-day shifts on weekends. By the end of the first month of services, day shifts were added. In August 2021, the team expanded operations in the hospital to provide 24/7 support. The team received 177 referrals or handoffs from the

Mercer 80

Those with Lived Experience in Nevada. 2022

²⁵⁴ State of Nevada Department of Health and Human Services. Perinatal Health Initiative & SUPPORT Act, 2020.

²⁵⁵ State of Nevada Division of Health Care Financing and Policy. Substance Use Disorder & Opioid Use Disorder in Nevada: Policy Analysis and Infrastructure Assessment Report, 2020.

²⁵⁶ State of Nevada Division of Health Care Financing and Policy. Nevada's Sustainability Plan to Support Expansion of SUD and OUD Treatment and Recovery Provider Capacity, 2021.

²⁵⁷ State of Nevada Department of Health and Human Services. Nevada's Crisis Care Response System: 2020 Statewide Assets and Gaps Analysis, 2020. ²⁵⁸ Nevada Minority Health and Equity Coalition, School of Public Health, University of Nevada, Las Vegas. Voices of the Opioid Epidemic: Perspectives of

²⁵⁹ Nevada Center for the Application of Substance Abuse Technologies, Nevada State Opioid Response, and Nevada Department of Health and Human Services. Nevada State Opioid Response Grant II, Year 1: September 20, 2020–September 29, 2021, Annual Performance Progress Report, 2021.

hospitals, completed 133 assessments, referred 109 people to treatment, transported 73 people to treatment, and successfully followed up with 49 people. The hospital has shown openness and acceptance of the team, with physicians, nurses, and a hospital Alert Team requesting the PRSS opinion in developing treatment plans and discharge plans. A second hospital, in Las Vegas, began using this model in November of 2021. Additionally, a peer warm line in Southern Nevada helps connect individuals to care, support, and information. ²⁶⁰

Gaps in Recovery Support²⁶⁰

- Access to desired peer supports for pregnant and postpartum women
- Statewide availability of peer supports throughout the treatment and recovery system

Social Determinants of Health

SDOH are "...conditions in the places where people live, learn, work, and play that affect a wide range of health risks and outcomes." SDOH factors include financial resources, social and community factors, education access and quality, health care access and quality, and the neighborhood and environment in which a person lives, including transportation, crime, and environmental quality. SDOH play an important part in health outcomes, and outcomes related to substance use prevention and treatment are no exception.

The 2019 Nevada State Health Needs Assessment flagged SDOH as a factor in SUD outcomes across all counties. SDOH barriers included lack of transportation, quality education, and vocational opportunities, while housing and lack of internet access were also highlighted. A small qualitative study of 35 Nevadans with current or past opioid use reporting a lack of housing, transportation, food insecurity, and financial difficulties accessing services as barriers to recovery confirmed the importance of SDOH. People who have been involved in the justice system can also experience significant barriers to accessing post-release resources, such as housing, which can contribute to the cycle of drug use and justice involvement. A such as housing, which can contribute to the cycle of drug use and justice involvement.

The Nevada Minority Health Equity Coalition's qualitative study reiterated the importance of transportation, work, and stable housing in recovery. Respondents with lived experience were unanimous in their agreement that housing "is one of — if not the most — important indicator of success through recovery." Participants reported difficulty obtaining stable housing due to unfavorable background checks and long waits for housing that does not

²⁶⁰ Ibid..

²⁶¹ Centers for Disease Control and Prevention. "About Social Determinants of Health (SDOH)," accessed May 2022. Available at: https://www.cdc.gov/socialdeterminants/about.html

²⁶² State of Nevada Department of Health and Human Services, Division of Public and Behavioral Health. *Nevada Substance Abuse Prevention and Treatment Agency Capacity Assessment Report: Nevada*, 2019.

²⁶³ Nevada Public Health Training Center. Overdose Data to Action (OD2A): Formative research to investigate barriers and facilitators to accessing services among current and former opioid users in Nevada: Report of key findings and recommendations, 2021.

²⁶⁴ Nevada Minority Health and Equity Coalition, School of Public Health, University of Nevada, Las Vegas. Voices of the Opioid Epidemic: Perspectives of Those with Lived Experience in Nevada, 2022.

require background checks. They also noted that recovery takes a significant investment of time and requires consistency, as does holding down a job, and many times, treatment and work requirements conflict with each other, putting income for housing at risk. Lack of transportation to treatment centers and an inability to pay for public transportation are further barriers. Additionally, participants cited the lack of a telephone and/or internet as major barriers to public education and communication with both caseworkers and family members, both of which could have increased their access to treatment and additional recovery supports.

Gaps in housing and transportation present a key issue for the population of individuals experiencing homelessness, as a lack of the necessities can prevent self-care, both regarding managing their own physical health and in mental health and substance use treatment engagement.

Nevada does have a non-emergency medical transportation benefit for the Medicaid population. However, transportation resources for individuals not covered under Medicaid are less available. In addition, tenancy supports have been explored as a potential method to assist individuals in recovery to remain in stable housing.

Gaps in SDOH²⁶⁵

- Lower income and higher unemployment and poverty for those living on tribal lands
- Housing vouchers and housing assistance for at-risk populations (especially Northern and Southern regions and Clark and Washoe Counties)
- Transportation for both treatment and recovery support activities
- Employment for those receiving treatment
- Volunteer and vocational opportunities for those in recovery
- Internet access for people engaging in treatment
- Financial resources for people in treatment and recovery

²⁶⁵ The designation of a gap does not mean the service or program does not exist, but that it is currently insufficient in scope, geographic coverage, resources for sustainability, or populations covered.

Section 6

Recommendations

The preceding needs assessment qualitative and quantitative findings from all seventeen counties representing Nevada's rural, frontier, and urban communities, as well as Native American tribes, informed the following list of recommendations. The recommendations were further developed using results from a survey of Nevada State agencies and through feedback and public input from the ACRN and SURG. The Johns Hopkins School of Public Health Principles for the Use of Funds from the Opioid Litigation document, as well as the nine core abatement strategies developed by Johns Hopkins, were used as additional guides for this assessment and planning process. Recommendations resultant from Nevada's prior work with the Johns Hopkins framework can be found in Appendix C.

Nevada has chosen to align efforts to expend bankruptcy or settlement recoveries with the five Principles for the Use of Funds from the Opioid Litigation developed by Johns Hopkins School of Public Health:²⁶⁶

- · Spend money to save lives.
- · Use evidence to guide spending.
- Invest in youth prevention.
- Focus on racial equality.
- Develop a fair and transparent process for deciding where to spend the funding.

The following nine core abatement strategies developed by Johns Hopkins were also critical in development of the recommendations and the subsequent Statewide Plan for the use of funds:²⁶⁷

- Broaden access to naloxone
- Increase use of medications to treat opioid use disorder
- Provide treatment and supports during pregnancy and the postpartum period
- Expand services for neonatal opioid withdrawal syndrome
- Fund warm handoff programs and recovery services
- Improve treatment in jails and prisons

²⁶⁶ Johns Hopkins Bloomberg School of Public Health. *Principles for the Use of Funds from the Opioid Litigation*, 2021. Available at: https://opioidprinciples.jhsph.edu/wp-content/uploads/2021/01/Litigation-Principles.pdf

²⁶⁷ Johns Hopkins Bloomberg School of Public Health. *Primer on Spending Funds from the Opioid Litigation: A Guide for State and Local Decision Makers*, 2021.

- Enrich prevention strategies
- Expand harm reduction programs
- Support data collection and research

To further ensure that the decision-making process for funding projects was fair and transparent, Mercer was contracted to develop a rating system to indicate the urgency, feasibility, and potential impact the following recommendations could have on the intended populations. The "Total Score" listed at the end of each recommendation reflects the overall priority based on urgency, feasibility, and impact. Mercer also included an indicator as to whether each recommendation was responsive to NRS 433.736(1)(e) and the three legislative-designated priorities that are of overdose prevention, disparities in health care, and prevention of substance use among youth, as well as those suggested in the Johns Hopkins principles, overdose prevention, youth prevention, and health equity. Details of the rating methodology are presented in the Methodology Section. Nevada used the ratings as a tool to prioritize the recommendations according to the ratings to identify top potential priorities for funding.

The recommendations are divided into the following sections: Data, Prevention, Treatment, and Social Determinants of Health and Recovery Supports. Within each section, recommendations are categorized according to the NRS 433.738 list of allowable projects: Data, Reduce Harm, Prevention/Treatment/Recovery, Education/Awareness Campaign, Workforce Development, Prevent ACEs, Justice Programs, Reduce Neonatal Abstinence Syndrome, Crisis Services, Evaluate Programs, and Housing. Many recommendations might apply to multiple categories, but only one was chosen for each.

Data Recommendations

Data Recommendations	Category	Impact Score	Urgency Score	Feasibility Score	Leg. Target	Total Score
Establish Nevada all-payer claims database (APCD). The State is currently making progress on this recommendation. The database is intended to and should include claims for all medical, dental, and pharmacy benefits. The advisory committee that will make recommendations on the analysis and reporting of the data should ensure that key data elements are maintained through the de-identification process to ensure the data remain meaningful. Critical needs include the ability to stratify by special population characteristics (race/ethnicity, geography, LGBTQ+ status, pregnancy, etc.), and enough detail to identify physical and behavioral health comorbidities.	Data	4.0	4.0	3.7	3.0	14.7
Develop an overdose fatality review committee(s).	Data	3.3	3.5	3.7	3.0	13.5
Support the Automated Program Interface (API) connection to EMS/Image Trend for data collection and reporting through the overdose mapping and application program (ODMAP).	Data	3.0	3.5	4.0	3.0	13.5
Support Poison Control hotline and data collection/reporting to track and trend; establish a communications system and dashboard.	Data	3.0	3.5	4.0	3.0	13.5
Expand reporting to the prescription drug-monitoring program to include methadone to increase patient safety and reduce prescribing risk.	Data	2.3	2.5	4.7	3.0	12.5
Share standardized data between public safety agencies and those monitoring local overdose spike response plans. This will support local partners so they may act quickly when needed.	Data	3.0	3.0	3.0	3.0	12.0
Evaluate the outcomes from the Association of State and Territorial Health Officials Opioid Use, Maternal Outcomes, and Neonatal Abstinence Syndrome Initiative and State Opioid Response grant projects for pregnant and postpartum women and their infants, and implement lessons learned. Ensure that outcome data is detailed and stratified by important demographic characteristics in order to detect and address health disparities. Review of the outcomes from these projects will allow Nevada to analyze lessons learned and apply successes for future initiatives addressing SUD in additional identified special populations.	Data	2.7	2.0	3.7	3.0	11.3
Establish a minimum data set for suspected opioid use and overdose death data collection to standardize data across the state and better	Data	3.3	2.0	3.3	3.0	11.7

Data Recommendations	Category	Impact Score	Urgency Score	Feasibility Score	Leg. Target	Total Score
prevent overdoses. The NV-OD2A program has identified a minimum data set from law enforcement and other first responder agencies. The minimum data set relates to indicators that law enforcement agencies can collect and report on, although at the time the report was written, none were using the full minimum data points.	J				J	
Improve and standardize forensic toxicology testing and data. There are additional ways the State could get toxicology information to inform public health and public safety agencies about what is in the drug supply and what the potential risk for an overdose may be. These methods include testing of seized drugs through a lab or by field test, testing of syringes, wastewater testing, and urinalysis of people who have experienced a nonfatal overdose.	Data	2.7	1.5	2.7	3.0	9.8
Develop data tools to collect and report racial, ethnic, housing status, sexual orientation, and gender identity across datasets.	Data	2.0	3.5	4.0	0.0	9.5
Develop a statewide forensic toxicology lab that can support surveillance sample testing and other types of toxicology testing that may increase the amount of information used to inform community awareness of overdose risk, including substances involved in suicides.	Data	3.0	1.5	1.7	3.0	9.2
Increase data sharing using the HIE. Promote the use of HealtHIE Nevada chart provider portal at no cost to providers. Funding should be provided to providers in need of system updates or changes to allow for participation. This will increase the ability to share data across behavioral and physical health providers.	Data	3.0	2.5	3.3	0.0	8.8
Develop and maintain consistent query code and query logic for reporting on standard metrics across agencies to facilitate consistent reporting and monitoring of priority indicators related to the opioid epidemic. Develop and maintain a consistent timeline for when metrics should be run and reported. Develop a standard process for quality control and consistencies, as well as reporting caveats.	Data	2.7	2.0	3.7	0.0	8.3
Increase reporting of Treatment Episode Data Set (TEDS) for all certified providers.	Data	2.7	2.5	3.0	0.0	8.2
Increase availability and access to real-time substance use disorder (SUD) and opioid use disorder (OUD) reports. The State of Nevada has multiple sources that could provide real-time data. The health information exchange (HIE), electronic health record (EHR) systems, birth registries, the Prescription Drug Monitoring Program (PDMP), and	Data	2.7	2.5	2.7	0.0	7.8

Data Recommendations	Category	Impact Score	Urgency Score	Feasibility Score	Leg. Target	Total Score
OpenBeds should be evaluated for interoperability-based use cases that will provide the needed data for analysis. Non-claims-based data sources should also be utilized to ensure the capture of all necessary data.						
Partner with local coroner/medical examiner, medical schools, and other relevant stakeholders to develop an accredited forensic pathology program.	Data	2.7	2.0	2.3	0.0	7.0
Expand surveillance testing. This will require a new funding formula for forensic toxicology, as well as better leveraging of federal funds.	Data	2.7	1.5	2.7	0.0	6.8

Prevention Recommendations

Prevention Recommendations	Category	Impact Score	Urgency Score	Feasibility Score	Leg. Target	Total Score
Establish a "bad batch" communications program to alert communities to prevent mass casualty events.	Reduce Harm	4.0	4.5	4.0	3.0	15.5
Establish a disease investigation model for non-fatal overdoses to identify and mitigate risk.	Prevention/Treatment/ Recovery	3.3	4.5	4.0	3.0	14.8
Utilize an education and awareness campaign focused on identification of the need for treatment and treatment options, targeted to people using opioids and their families. The campaign should be tailored for different populations in order to promote health equity. Populations targeted should include those without housing.	Education/Awareness Campaign	3.3	4.5	3.3	3.0	14.2
Increase education to decrease stigma and enhance understanding of recovery for employers and landlords through the Recovery Friendly Workplace Initiative.	Education/Awareness Campaign	3.3	4.5	3.3	3.0	14.2
Implement Mobile Crisis Teams with harm reduction training and naloxone leave-behind.	Reduce Harm	3.3	3.5	4.3	3.0	14.2
Increase education on the safe use and storage of opioids. Statewide campaign should be developed to provide consistent education and standardized guidance on the use and storage of opioids, such as the Office of Suicide Prevention's Safe Storage Efforts. This campaign should also include resources for safe disposal of opioids, which should include engaging law enforcement, the State, and pharmacies to develop easily accessible safe disposal resources.	Education/Awareness Campaign	3.7	3.5	4.0	3.0	14.2
Develop no-barrier access to overdose prevention/harm reduction services, including naloxone and fentanyl testing.	Reduce Harm	3.0	4.0	4.0	3.0	14.0
Purchase and distribute hand-held drug testing equipment (mass spectrometers) to allow for rapid testing of substances.	Reduce Harm	3.3	5.0	2.7	3.0	14.0

Prevention Recommendations	Category	Impact Score	Urgency Score	Feasibility Score	Leg. Target	Total Score
Implement an education campaign on the addictive potential of opioids and alternative therapies for chronic pain and chronic illness, especially in rural areas, that is tailored to geography and underserved populations.	Education/Awareness Campaign	3.7	3.5	3.7	3.0	13.8
Maintain distribution of naloxone kits. Although naloxone is available and public education on the benefits and use have increased, the funding for current efforts is primarily driven by grants and subsidies and a long-term sustainability plan is needed to ensure continued access is available. It is also essential to ensure that further educational efforts are targeted at special populations and groups experiencing disproportionate overdoses.	Reduce Harm	3.7	3.5	3.7	3.0	13.8
Implement universal screening for ACEs and SBIRT in pediatric care settings. Reimburse in Medicaid under early and periodic screening, diagnosis, and treatment (EPSDT) provision.	Prevention/Treatment/ Recovery	3.3	4.0	3.3	3.0	13.7
Fund the integrated care training program. Training in the integration of physical and behavioral health can not only help to identify substance use and potential misuse earlier, but it can address other problems, such as mental health issues, before they contribute to substance use. Training should consider the unique landscape of rural, frontier, and tribal communities. Training should also include a focus on Social Determinants of Health (SDOH) and can be tailored for opioid issues in special populations, such as adolescents and transition-age youth, or pregnant and postpartum women, and underserved individuals such as people of color.	Develop Workforce	4.0	3.0	3.7	3.0	13.7
Develop and implement parent education opportunities, resources, and supports for SUD prevention.	Prevention/Treatment/ Recovery	3.0	4.0	3.7	3.0	13.7
Implement public messaging campaign on the prevention and impact of ACEs.	Prevent ACEs	3.0	4.0	3.7	3.0	13.7

Prevention Recommendations	Category	Impact Score	Urgency Score	Feasibility Score	Leg. Target	Total Score
Provide parent education on ACEs prevention and intervention.	Prevent ACEs	3.0	4.0	3.3	3.0	13.3
Implement initiatives prior to release from prison that provide information on and connection to post-release treatment and housing, as well as education on the risks of overdose after periods of abstinence.	Justice Programs	3.0	4.0	3.3	3.0	13.3
Provide support for commercially sexually exploited children through receiving centers and ongoing treatment.	Prevention/Treatment/ Recovery	2.7	4.0	3.7	3.0	13.3
Prioritize naloxone and fentanyl test strip distribution to people who use drugs and to clinics that provide MAT services.	Reduce Harm	3.0	3.0	4.3	3.0	13.3
Train providers and pharmacists on how to educate patients about pain management expectations and the risk of opioids. Provide tools and patient education materials for statewide use as well as materials tailored for underserved populations. Collaborative care agreements should fully utilize pharmacists as part of the care team.	Develop Workforce	3.3	3.5	3.3	3.0	13.2
Expand access to harm reduction products through the purchase and distribution of vending machines statewide.	Reduce Harm	3.3	3.5	3.3	3.0	13.2
Promote youth substance misuse interventions.	Prevention/Treatment/ Recovery	3.0	3.5	3.7	3.0	13.2
Provide prevention specialists for schools to support implementation of evidence-based practices in grades K–12.	Prevention/Treatment/ Recovery	3.0	3.0	4.0	3.0	13.0
Implement Trauma-Informed Schools.	Prevention/Treatment/ Recovery	3.3	3.0	3.7	3.0	13.0
Prioritize naloxone distribution to people at highest risk for overdose death. This will require a more systematic data collection effort to drive allocation of resources towards the people and communities with high death rates, as well as innovative efforts to connect with people at highest risk (e.g., people who	Reduce Harm	3.0	3.0	4.0	3.0	13.0

Prevention Recommendations	Category	Impact Score	Urgency Score	Feasibility Score	Leg. Target	Total Score
are housed, living alone, or living in settings in which drug use is hidden).						
Expand educational efforts in the schools to promote early intervention and reduce stigma. Curricula such as Mental Health First Aid can be an effective method of assisting youth in identifying the signs of suicidality in their peers in a way that reduces stigma and increases knowledge of how to promote intervention. Continued training on the signs and interventions of suicide and substance use in the school system for parents, law enforcement, and other community partners will assist in reducing stigma and assisting in identifying individuals at risk, allowing for potential earlier intervention and decreased risk for lethality.	Education/Awareness Campaign	3.3	3.5	3.0	3.0	12.8
Continue the use of comprehensive preventive services rooted in harm reduction principles. Harm reduction can be an effective way of decreasing risk in multiple areas, from overdose to reduction of HIV and other diseases. It allows for education and intervention with active users who may be in the early stages of change and assists with linkage to treatment. Efforts should include community members, organizations, volunteers, professionals, and other stakeholders to become engaged members of the harm reduction and prevention workforce. Planning, implementation, and monitoring should meaningfully involve people with lived experience.	Reduce Harm	3.0	3.5	3.3	3.0	12.8

Prevention Recommendations	Category	Impact Score	Urgency Score	Feasibility Score	Leg. Target	Total Score
Increase the number of providers trained to offer trauma-informed treatment. There is a connection between exposure to childhood trauma and risky behaviors such as substance abuse. Nevada should consider offering trauma-informed training to all provider types, from primary care physicians to OB/GYNs, as well as to school personnel. Mental Health First Aid could be used in the school setting, as well as in primary care settings, to educate individuals on the effects of childhood trauma and available resources. Education on recognizing the signs of trauma and appropriate treatment will allow for earlier intervention and prevention efforts.	Prevention/Treatment/ Recovery	3.7	3.5	2.7	3.0	12.8
Provide reports or analytics from the PDMP that allow the State to identify demographic characteristics of those prescribed controlled substances for prevention of future overdoses.	Data	3.0	2.5	4.3	3.0	12.8
Standardize clinical guidelines for non-pharmacological treatments, such as physical therapy, cognitive-behavioral therapy, and chiropractic care. A workgroup should be established with representation from the medical and pharmacy State boards, as well as Medicaid leadership and managed care organization (MCO) leadership. The workgroup could focus on education on non-pharmacological treatment and work to improve formulary coverage and reimbursements for non-pharmacological treatments and multidisciplinary pain management treatment models. This must include physical and behavioral health services.	Prevention/Treatment/ Recovery	3.0	3.0	3.7	3.0	12.7
Increase access to Afterschool, Summer Recreation, and Intermural Programs in grades K–12.	Prevention/Treatment/ Recovery	3.0	3.0	3.7	3.0	12.7
Implement a school screening tool to identify adverse childhood experiences and provide early intervention	Prevent ACEs	2.7	4.0	3.0	3.0	12.7

Prevention Recommendations	Category	Impact Score	Urgency Score	Feasibility Score	Leg. Target	Total Score
for children and their families. Provide appropriate referrals for treatment/counseling services.	Cutegory	00010	00010	Oddic	rarget	Ocorc
Implement Multi-tiered Systems of Support (Tier 1 and 2) and Social-Emotional Learning in all K–12 Schools.	Prevention/Treatment/ Recovery	3.0	3.0	3.7	3.0	12.7
Implement Multi-tiered Systems of Support (Tier 3) in all K–12 schools.	Prevention/Treatment/ Recovery	3.0	3.0	3.7	3.0	12.7
Implement family-based prevention strategies, especially for transition-age youth and young adults.	Education/Awareness Campaign	3.3	3.5	2.7	3.0	12.5
Invest in Families First Prevention Act activities to reduce risk for child welfare involvement.	Prevent ACEs	2.7	3.5	3.3	3.0	12.5
Work in concert with the Nevada public and private school districts for the development of mandatory age-appropriate prevention education and educator training for K–12 grades (specific to the SAMHSA strategic prevention framework, good behavior model, evidence-based curriculum) to include use of naloxone and how to talk with healthcare providers when age-appropriate.	Prevention/Treatment/ Recovery	3.0	3.0	3.3	3.0	12.3
Implement child welfare best practices for supporting families impacted by substance use.	Prevent ACEs	2.7	3.0	3.3	3.0	12.0
Increase prescriber training in graduate school. Training would be more effective if mandated as a part of graduate school education. Medical school curriculum should include education around buprenorphine, naloxone, and methadone, in addition to training of safe opioid prescribing and pain management practices.	Develop Workforce	3.0	2.5	3.3	3.0	11.8
Support an increase in needle exchanges across the state. Many non-profit organizations provide needle exchange services, but more sites are needed in locations where those using them feel safe and anonymous. In addition, sites could expand services to include distribution of naloxone, and to provide education regarding recovery and treatment as well	Reduce Harm	3.0	3.0	2.7	3.0	11.7

Prevention Recommendations	Category	Impact Score	Urgency Score	Feasibility Score	Leg. Target	Total Score
as public health services. In areas that are currently not receptive to initiating needle exchange programs, increased education needs to be provided to help the community recognize and accept the importance of these programs and the long-term impacts for not only the communities but also those with OUD.					J	
Develop special medical school programs. Work with medical schools to offer specialized residencies or free or subsidized tuition for students who enter into the behavioral health field and serve in rural and frontier communities or with underserved populations for a specified number of years.	Develop Workforce	3.7	2.5	2.3	3.0	11.5
Train statewide law enforcement personnel on the protections in the 911 Good Samaritan Law and the revised statute on paraphernalia possession so they are enforced as intended. Currently, the fear of law enforcement intervention may put people at risk for drug overdose, HIV infections, and other health harms.	Justice Programs	2.3	3.5	2.7	3.0	11.5
Align priorities of 911 Good Samaritan Law protections with the enforcement of drug-induced homicide (DIH) laws by de-prioritizing enforcement of the DIH law.	Justice Programs	2.3	3.5	2.7	3.0	11.5
Fully implement the Zero Suicide framework statewide, including leading system-wide culture change, training the workforce, identification, client engagement, treatment, transition to lower levels of care, and quality monitoring and improvement.	Prevention/Treatment/ Recovery	4.3	4.0	2.7	0.0	11.0
Promote neonatal abstinence syndrome prevention programs through home visits and parenting programs for pregnant and parenting persons with OUD.	Reduce Neonatal Abstinence Syndrome	3.0	3.5	3.7	0.0	10.2
Incentivize and implement SBIRT in OB/GYN settings.	Reduce Neonatal Abstinence Syndrome	2.7	3.5	3.7	0.0	9.8

Prevention Recommendations	Category	Impact Score	Urgency Score	Feasibility Score	Leg. Target	Total Score
Create an office/position that can increase education, adoption, and support for SBIRT in all health care settings (e.g., inpatient, outpatient, etc.) similar to Zero Suicide Initiative.	Prevention/Treatment/ Recovery	3.3	2.5	3.7	0.0	9.5
Provide analytics from the PDMP to providers to identify polysubstance use. The PDMP can be used to identify trends in stimulant prescriptions issued and dispensed. Replicating some of the work done with opioid reporting to address prescribing practices would assist in addressing issues of stimulant prescribing.	Prevention/Treatment/ Recovery	3.0	3.0	3.3	0.0	9.3
Conduct anonymous school survey targeted to principals and staff to identify specific drug trends/issues in their schools. Results could inform additional training/resources for their students and parents.	Prevention/Treatment/ Recovery	3.0	3.0	3.3	0.0	9.3
Implement Safe Baby Courts for families impacted by substance use.	Justice Programs	2.3	4.0	3.0	0.0	9.3
Create an Office of Strategic Initiatives, as recommended by the DHHS task force, to coordinate activities across DHHS for programs supporting families impacted by parental substance use.	Prevention/Treatment/ Recovery	2.7	3.0	3.7	0.0	9.3
Offer MAT providers training and incentives for participation in the patient-centered opioid addiction treatment (PCOAT) model. Incentivize treatment recruitment and retention for individuals with OUD through the PCOAT Model in Medicaid. Implement procedures and policies necessary to operate the model.	Prevention/Treatment/ Recovery	2.7	2.5	4.0	0.0	9.2
Partner with surrounding states to share PDMP data. State leadership should work with neighboring states to establish a way to share PDMP data across state lines. Nevada has PDMP partnerships with 34 states and shares data with four of the bordering five states' PDMPs. California does not share data with Nevada,	Data	3.0	3.0	3.0	0.0	9.0

Prevention Recommendations	Category	Impact Score	Urgency Score	Feasibility Score	Leg. Target	Total Score
creating a significant barrier for monitoring and harm reduction efforts along the Nevada-California border.						
Promote Screening, Brief Intervention, and Referral to Treatment (SBIRT) for primary care. Utilizing SBIRT screenings in primary care visits for all populations, including adolescents, pregnant women, and other populations, will allow for increased early identification of potential substance use problems and allow for a more preventative, early intervention model of treatment. Nevada may also wish to increase awareness of the availability of SBIRT training, and coordinate with the MCOs, as well as other health care providers, to increase training opportunities.	Prevention/Treatment/ Recovery	3.0	3.0	3.0	0.0	9.0
Promote careers in behavioral health through early education. Workforce development can begin as early as high school to engage students, especially in rural and frontier communities, to pursue a career in behavioral health. Possible resources could include ambassador programs, virtual mentoring, student training, scholarships, and mentorship.	Develop Workforce	3.3	2.5	3.0	0.0	8.8
Address stigma among providers of all types. Enhanced educational and training practices with strategies to influence provider attitudes and reduce stigma can increase provider willingness to offer SUD treatment and recovery services. Anti-stigma training can also benefit primary care, dental, and emergency department providers by promoting more compassion when interacting with people with SUD and in recovery.	Prevention/Treatment/ Recovery	3.0	3.0	2.7	0.0	8.7
Establish supervised drug consumption sites.	Reduce Harm	2.7	4.0	2.0	0.0	8.7

Prevention Recommendations	Category	Impact Score	Urgency Score	Feasibility Score	Leg. Target	Total Score
Implement marketing and communications campaigns to combat stigma in the general public. Campaigns should be tailored to address stigma toward different groups, such as pregnant women, criminal justice-involved people, and youth, and can be delivered in a variety of ways, from online/social media videos to curricula in school health classes, to target different audiences. People with lived experience and those in the target audience can be of assistance in tailoring material to have a meaningful impact. In addition, utilizing success stories from individuals in recovery can be a powerful part of a marketing campaign.	Education/Awareness Campaign	2.7	2.5	3.3	0.0	8.5
Establish an advisory board that informs implementation of harm reduction services that includes people in recovery, people with lived experience of substance use, and people currently using drugs. The board can provide oversight and inform the equitable and ethical integration of harm reduction into routine public health services.	Reduce Harm	2.7	2.5	3.3	0.0	8.5
Establish home visiting programs for families at risk for or impacted by OUD.	Prevention/Treatment/ Recovery	2.3	3.0	3.0	0.0	8.3
Evaluate key partnerships. Nevada can work with CASAT and targeted organizations to identify physician-champions with addiction treatment experience to serve as consultants or mentors to peers.	Develop Workforce	2.7	2.0	3.7	0.0	8.3

Treatment Recommendations

Treatment Recommendations	Category	Impact Score	Urgency Score	Feasibility Score	Leg. Target	Total Score
Engage non-traditional community resources to expand treatment access in rural or underserved areas and target populations that experience health disparities. Encourage non-traditional community resources, such as churches or community centers, to serve as spokes in the Medication Assisted Treatment (MAT) hub-and-spoke model. The State should also consider population-specific programs and resources to target the provision of services through existing efforts like women's health programs.	Prevention/Treatment/ Recovery	3.7	3.5	3.7	3.0	13.8
Incentivize providers for OBOT through bonuses. Targeted incentives may be used in rural areas to assist in increasing the workforce base. Other incentives may include bonuses to providers who meet pre-defined threshold(s) for providing SUD and OUD treatment and recovery services for those who participate in Project ECHO.	Develop Workforce	3.3	3.5	3.7	3.0	13.5
Implement plan for expansion of mobile MAT treatment for rural and frontier communities. Nevada has been exploring purchasing vans to enable mobile MAT treatment for more rural areas, which will assist in providing treatment in areas where it may not be financially feasible for a provider to open a brick-and-mortar facility. Implementation of the plan for mobile services will assist in increased access in these underserved communities.	Prevention/Treatment/ Recovery	3.3	4.0	3.0	3.0	13.3
Expand adolescent treatment options across all American Society of Addition Medicine levels of care for OUD with co-occurring disorder integration.	Prevention/Treatment/ Recovery	2.7	4.0	3.7	3.0	13.3

Treatment Recommendations	Category	Impact Score	Urgency Score	Feasibility Score	Leg. Target	Total Score
Improve upon evidence-based SUD and OUD treatment and recovery support training and resources for providers. Enhance trainings to include culturally tailored and linguistically appropriate services in an effort to decrease health disparities and evaluate current services to determine any possible expansions. Trainings may also include tools to determine the level of risk for relapse.	Develop Workforce	3.0	3.0	4.0	3.0	13.0
Increase evidence-based suicide interventions to help decrease intentional overdoses.	Prevention/Treatment/ Recovery	3.0	4.0	3.0	3.0	13.0
Work with parole and probation officers to educate them on the need for treatment and recovery, and assist individuals returning to the community to have increased support in achieving and maintaining sobriety in the community, as supported in AB 236. Treatment planning for these individuals should also include housing and employment interventions to ensure resources are in place to support the individual in the community.	Justice Programs	3.0	3.5	3.3	3.0	12.8
Directly fund people either at tribes or through the Nevada Indian Commission. To the extent that a tribe, the Inter-Tribal Council of Nevada, Nevada Urban Indians, or the Las Vegas Indian Center want direct funding, provide them with direct funding.	Prevention/Treatment/ Recovery	3.0	2.5	4.3	3.0	12.8
Continue efforts to work with tribal communities to meet their needs for prevention, harm reduction, and treatment. Continue to build relationships with the tribal populations by collaborating with their representatives and pursuing outreach to tribal communities through channels such as survey and focus groups.	Prevention/Treatment/ Recovery	3.3	3.0	3.3	3.0	12.7

Treatment Recommendations	Category	Impact Score	Urgency Score	Feasibility Score	Leg. Target	Total Score
Accurately identify capacity of SUD and OUD treatment providers. Since many providers such as Opioid Treatment Programs (OTPs) and Office-Based Opioid Treatments (OBOTs) are not delivering services to capacity, a review of available data sources such as Medicaid claims and information from the Office of Analytics, Primary Care Association and other entities can be used to determine the current provider network array and determine where there are gaps, especially in the fee-for-service system. Developing a provider gap and needs assessment will allow the State to target specific areas and provider types as part of the effort to provide as full a continuum of care as possible. Managed care contracts should include provider adequacy requirements for MAT. Information should include the patient capacity of providers. The gaps analysis should include culturally relevant indicators, such as the availability of tribal providers and distance of underserved populations from existing providers.	Develop Workforce	3.3	3.0	3.3	3.0	12.7
Expand the Integrated Opioid Treatment and Recovery Centers (IOTRC) hub classification beyond Certified Community Behavioral Health Clinic (CCBHC), FQHC, and OTP. This will allow a broader category for hub designation to better accommodate underserved communities. Additionally, encourage the inclusion of non-traditional community resources to serve as spokes, and consider population-specific programs and resources to target the provision of services through existing efforts like women's health programs.	Prevention/Treatment/ Recovery	3.3	3.0	3.3	3.0	12.7
Expand MAT into adult correctional and juvenile justice facilities. Expand current pilot efforts to provide MAT services within correctional facilities prior to release to help remove lapses in treatment. This would require collaboration and engagement effort with counterparts in the state and local criminal justice systems.	Justice Programs	3.0	4.0	2.7	3.0	12.7

Treatment Recommendations	Category	Impact Score	Urgency Score	Feasibility Score	Leg. Target	Total Score
Partner with a TeleMAT service provider. TeleMAT programs have been increasingly utilized during the public health emergency and have been shown to be as effective as in-person programs and have yielded increased retention rates among patients. Some payers, including Anthem, have partnered with TeleMAT service providers to expand access to MAT in rural populations. A TeleMAT program in conjunction with the extension of COVID-19 flexibilities could greatly expand access to and participation in MAT statewide.	Prevention/Treatment/ Recovery	3.0	2.5	4.0	3.0	12.5
Develop and implement a statewide plan for prevention, screening, and treatment for Adverse Childhood Experiences (ACEs) across state agencies and provider settings. Train providers and organizations on EBP's for mitigating harm from exposure to ACE's/resiliency training	Prevent ACEs	3.3	3.0	3.0	3.0	12.3
Ensure funding for the array of OUD services for uninsured and underinsured Nevadans.	Prevention/Treatment/ Recovery	3.0	3.5	2.7	3.0	12.2
Create street outreach teams to provide street medicine programs, harm reduction, psychiatry, and care management.	Prevention/Treatment/ Recovery	2.7	3.5	3.0	3.0	12.2
Address transportation needs as a SDOH. Nevada's new, Medicaid-funded non-emergency Secure Behavioral Health Transport service is equipped and staffed by an accredited individual to transport individuals in mental health crisis, including those on a legal hold. Resources may be needed to help providers with start-up costs as well as to fund transportation for people not covered by Medicaid. Additional transportation solutions need to be considered for the non-Medicaid population, especially in rural areas.	Prevention/Treatment/ Recovery	3.0	3.0	3.0	3.0	12.0

Treatment Recommendations	Category	Impact Score	Urgency Score	Feasibility Score	Leg. Target	Total Score
Increase provider training and education on the effective use of telehealth. The State currently supports telehealth utilization and billing. Providers may require training as increased flexibility due to COVID-19 has led to an increase in the use of telehealth and a need for training on how to use this modality to deliver treatment. Utilization of federal resources such as the American Medical Association's provider playbook can assist in these efforts. In addition, use of telehealth can assist in expanding services to rural and frontier areas, provide greater access to specialists such as eating disorder specialists, and assist individuals in finding providers with similar cultural backgrounds.	Develop Workforce	3.0	2.0	4.0	3.0	12.0
Increase the availability of evidence-based treatment for co-occurring disorders for adults and children through promotion of training, enhanced reimbursement for use of specific evidence-based models, and State-sponsored training. Ensure training opportunities are marketed and available to providers in rural and frontier areas.	Prevention/Treatment/ Recovery	3.0	3.0	3.0	3.0	12.0
Implement ages zero to three years programming to support families impacted by substance use.	Prevent ACEs	3.0	3.0	3.0	3.0	12.0
Expand access to long-acting buprenorphine medications.	Prevention/Treatment/ Recovery	2.7	2.5	3.7	3.0	11.8
Expand current 211 website to include successful recovery stories and outcome data that has been de-identified to assist in reducing the stigma amongst both providers and the general public toward people with SUD. The website could also link to available MAT providers, including OB-GYNs, as well as resources for SDOH and other factors in recovery. A section for families to inform them about supporting a family member in treatment and recovery would be helpful. Nevada may feature a family and consumer social marketing campaign on the website to include risks	Education/Awareness Campaign	3.3	2.0	3.3	3.0	11.7

Treatment Recommendations	Category	Impact Score	Urgency Score	Feasibility Score	Leg. Target	Total Score
associate with use that is tailored to different populations experiencing health disparities.						
Establish a Medicaid benefit that supports the hub-and-spoke model. Use of the hub-and-spoke model will decrease travel time and the barrier of transportation for those in rural and frontier areas in accessing substance use services. Implementation of the model should also include establishing bundled payments, enhanced rates, or Medicaid health homes to sustainably fund the model and maintain existing gain, support building infrastructure for rural and frontier hubs, and specifically target providers who can be designated as hubs.	Prevention/Treatment/ Recovery	3.0	3.0	2.7	3.0	11.7
Ensure adequate funding of the State 988 crisis line such that mobile crisis can be connected by GPS and dispatched by the crisis line.	Crisis Services	3.3	4.5	3.7	0.0	11.5
Evaluate the outcomes from the Association of State and Territorial Health Officials Opioid Use, Maternal Outcomes, and Neonatal Abstinence Syndrome Initiative and State Opioid Response grant projects for pregnant and postpartum women and their infants and implement lessons learned. Ensure that outcome data is detailed and stratified by important demographic characteristics in order to detect and address health disparities. Review of the outcomes from these projects will allow Nevada to analyze lessons learned and apply successes for future initiatives addressing SUD in additional identified special populations.	Evaluate Programs	2.7	2.0	3.7	3.0	11.3
Expand Mobile Crisis and ensure that the service is of consistently high quality, leverages federal matching funds, and is available for individuals not covered under Medicaid. Mobile crisis is an important alternative in substance-related crisis situations where the service can offer effective interventions and follow-up that includes referral and connection to post-crisis treatment.	Crisis Services	3.3	4.0	3.3	0.0	10.7

Treatment Recommendations	Category	Impact Score	Urgency Score	Feasibility Score	Leg. Target	Total Score
Increase education, adoption, and support for buprenorphine as a first-line treatment for reproductive/birthing/pregnant, etc., patients with OUD.	Reduce Neonatal Abstinence Syndrome	2.7	4.0	4.0	0.0	10.7
Support crisis stabilization units across the state that can serve Nevada residents and offer critical diversion from EDs and jails for those with OUD.	Crisis Services	2.7	4.5	3.3	0.0	10.5
Evaluate outcomes from efforts to support SUD treatment for the criminal justice-involved population. Monitor outcomes of criminal justice-involved individuals. This may include individuals who are inducted into MAT prior to discharge, or other interventions, such as drug courts for individuals with polysubstance conditions, and working with probation and parole officers to support the needs of individuals in treatment and recovery to determine best practices for improvements in outcomes in this population.	Evaluate Programs	3.0	2.0	2.3	3.0	10.3
Expand use of referral mechanisms. Receive periodic updates from University of Nevada — Reno (UNR), State owner of OpenBeds. Update the referral process to include use of the eligibility checklist to enable referring providers to confirm Medicaid eligibility and initiate enrollment. Develop a user-friendly standardized form that providers can complete and send with referrals to improve coordination of care. Planning and implementation of this recommendation should ensure process is as streamlined as possible and results in decreased burden to providers. Provider stakeholdering may assist in ensuring further improvements.	Prevention/Treatment/ Recovery	2.7	3.5	4.0	0.0	10.2

Treatment Recommendations	Category	Impact Score	Urgency Score	Feasibility Score	Leg. Target	Total Score
Continue to support expansion of substance use services such as MAT in Federally Qualified Health Centers (FQHCs) and Rural Health Clinics (RHCs), which could increase the availability of services in rural areas, as well as increase the coordination of behavioral and physical health for individuals in treatment. This effort would include an analysis of data and working with providers to determine how many individuals in their service area they may be able to accommodate. Key stakeholders and champions will be a necessary component for expansion of MAT, including change management in perception of MAT as addiction medicine being difficult and unappealing. Tracking outcomes to provide success stories of MAT services may also assist in this endeavor.	Prevention/Treatment/ Recovery	3.3	3.0	3.7	0.0	10.0
Incentivize providers to initiate buprenorphine in the emergency department (ED), as well as during inpatient hospital stays. All EDs and hospitals should have providers that will provide buprenorphine induction as well as involve case managers to assist with setting up outpatient resources for continued care and management.	Prevention/Treatment/ Recovery	2.7	4.0	3.3	0.0	10.0
Increase withdrawal management services in the context of comprehensive treatment programs.	Prevention/Treatment/ Recovery	3.0	4.0	3.0	0.0	10.0
Implement CARA Plans of Care with resource navigation and peer support.	Reduce Neonatal Abstinence Syndrome	3.0	3.0	4.0	0.0	10.0
Incorporate screening for standard SDOH needs as a routine intake procedure for all services.	Prevention/Treatment/ Recovery	3.7	3.5	2.7	0.0	9.8
Evaluate provider enrollment process to ensure the process of becoming a Medicaid provider is not deterring providers from enrollment. The State should evaluate current enrollment procedures, using available data including provider stakeholder group input to determine where there are opportunities to improve the	Develop Workforce	2.7	2.5	4.7	0.0	9.8

Treatment Recommendations	Category	Impact Score	Urgency Score	Feasibility Score	Leg. Target	Total Score
provider enrollment process, encouraging more providers to join the Medicaid program.						
Expand treatment options for transitional age youth.	Prevention/Treatment/ Recovery	2.7	3.5	3.7	0.0	9.8
Expand access to medication-based OUD treatment options for youth with OUD in primary and behavioral health settings.	Prevention/Treatment/ Recovery	2.7	3.5	3.7	0.0	9.8
Increase longer-term rehabilitation program capacity.	Prevention/Treatment/ Recovery	2.7	4.0	3.0	0.0	9.7
Provide specialty care for adolescents in the child welfare and juvenile justice systems.	Justice Programs	3.0	4.0	2.7	0.0	9.7
Support the implementation of low threshold prescribing for buprenorphine treatment.	Prevention/Treatment/ Recovery	2.7	3.0	4.0	0.0	9.7
Establish IOTRCs in Department of Healthcare Financing and Policy/Nevada Medicaid policy with funding.	Prevention/Treatment/ Recovery	3.0	3.0	3.7	0.0	9.7
Use braided or blended funding, which merges multiple sources of funding for treatment that may not be fully covered by one individual funding source. Braided funding combines state, federal, and private funding streams for a united goal, ensuring individual funding sources are separately tracked and reported. Blended funding is the same principle, with the exception that all blended funding sources are combined and not tracked and reported on individually.	Prevention/Treatment/ Recovery	3.0	3.5	3.0	0.0	9.5
Fully implement Nevada's Hub-and-Spoke System for MAT regardless of payer.	Prevention/Treatment/ Recovery	3.0	2.5	4.0	0.0	9.5
Ensure the accuracy of the Nevada health professional shortage area designation process. Per the Health Resources and Services Administration (HRSA), states should routinely collect supplemental information (e.g., provider specialty, patient care hours). Improving the HRSA designations process will impact eligibility for organizations such as the Indian Health Service Loan Repayment Program, Centers for Medicare & Medicaid	Develop Workforce	3.3	2.0	4.0	0.0	9.3

Treatment Recommendations	Category	Impact Score	Urgency Score	Feasibility Score	Leg. Target	Total Score
Services (CMS) HRSA Bonus Payment Program, and Nursing Corp.						
Expand drug court treatment availability as well as treatment protocols to include treatment for multiple substances, including stimulants. Although some efforts have been made, such as the expansion of individuals able to be served by the Las Vegas-based 8th Judicial MAT Re-Entry Court to include those with a stimulant disorder, interventions for those who use multiple substances should be available statewide.	Justice Programs	2.3	4.0	3.0	0.0	9.3
Enforce parity across physical and mental health. For example, a pregnant patient who presents for delivery should receive all of the necessary substance use treatment and physical health care for the patient and newborn which would include labor and delivery, pediatrician, NICU, etc., as well in evaluation. Enforce the same for infectious disease specialists.	Prevention/Treatment/ Recovery	3.0	3.0	3.3	0.0	9.3
Train providers on evidence-based practices for family-focused SUD treatment interventions.	Develop Workforce	3.0	3.0	3.3	0.0	9.3
Promote Eat, Sleep, Console for mother/baby dyads for treating withdrawal.	Prevention/Treatment/ Recovery	2.3	3.0	4.0	0.0	9.3
Expand use of Project ECHO® and participate in Opioid ECHO to increase provider capacity. Nevada should seek to expand the current program, using data from Project ECHO regarding current MAT and pain management clinics to evaluate reach and effectiveness. Participant feedback can be used to address any areas of opportunity and current known barriers to becoming an OUD treatment services provider. Opioid ECHO, a main supporting hub at the ECHO Institute, provides expert specialist teams to state spoke sites. The model offers tools and resources to meet the need for prevention, screening, and treatment of OUD.	Develop Workforce	2.7	3.0	3.7	0.0	9.3

Treatment Recommendations	Category	Impact Score	Urgency Score	Feasibility Score	Leg. Target	Total Score
Expand access to childcare options for families seeking treatment/recovery supports.	Prevention/Treatment/ Recovery	2.7	3.5	3.0	0.0	9.2
Modify or remove prior authorization requirement for select outpatient behavioral health services. Several therapy services such as individual, group, and family therapy do not require prior authorization from innetwork providers through Medicaid managed care. Nevada should consider removing these requirements from its fee-for-service system, which will decrease administrative burden for both providers and the State. Nevada currently requires prior authorization for Intensive Outpatient Programs (IOPs). While the State may not wish to remove prior authorization completely for this service, they may wish to consider modifying the prior authorization requirements. The benefit of requiring prior authorization after an initial time period supports the State in ensuring IOP level of care is appropriate for a beneficiary and encourages providers to revisit how and whether a patient should be advanced on the care continuum based on a real-time assessment.	Prevention/Treatment/ Recovery	3.0	2.5	3.7	0.0	9.2
Increase adolescent beds certified to treat young adolescent and transition-age youth, as well as capable of treating co-occurring disorders. Ensure facilities are accessible to populations most in need.	Prevention/Treatment/ Recovery	3.0	3.5	2.7	0.0	9.2
Engage OB/GYNs in an ECHO project to encourage and improve OUD screening, referral, and treatment for pregnant women.	Prevention/Treatment/ Recovery	2.7	3.5	3.0	0.0	9.2
Increase parent/baby/child treatment options, including recovery housing and residential treatment, that allow the family to remain together.	Prevention/Treatment/ Recovery	2.7	3.5	3.0	0.0	9.2

Treatment Recommendations	Category	Impact Score	Urgency Score	Feasibility Score	Leg. Target	Total Score
Address housing needs as a SDOH. Nevada may utilize tenancy supports as an intervention to allow individuals to maintain housing as they go through the recovery process. In addition, development of sober housing resources and affordable housing through partners such as the Public Housing Authority can assist individuals in recovery in finding and maintaining affordable housing to enable ongoing recovery.	Housing	3.0	3.0	3.0	0.0	9.0
Increase provider rates for treatment in rural areas to incentivize providers to serve in rural communities. Work with licensure boards to ensure licensure and supervision rules do not pose barriers to practice and supervision in rural areas.	Develop Workforce	2.7	3.0	3.3	0.0	9.0
Establish Community Health Worker/Peer Navigator program for pregnant and parenting persons with OUD.	Prevention/Treatment/ Recovery	2.7	3.0	3.3	0.0	9.0
Provide grief counseling and support for those impacted by the fatal overdose by a family or friend.	Prevention/Treatment/ Recovery	2.3	3.0	3.7	0.0	9.0
Provide housing and recovery supports for homeless youth with OUD.	Prevention/Treatment/ Recovery	2.3	3.5	3.0	0.0	8.8
Capture data on workforce through the licensure renewal processes. Licensure renewal is another opportunity to capture workforce information from the State's 26 health-licensing boards. There are opportunities to efficiently collect standardized, longitudinal employment, demographic, and practice data on any health profession licensed by the State of Nevada. Such information can be used to capture existing and calculate projected clinical full-time equivalent (FTE) capacity needed to meet the demand for SUD. Combined with the data from the gap analysis, the information collected can help the State's strategic allocation of resources.	Develop Workforce	3.0	2.5	3.3	0.0	8.8

Treatment Recommendations	Category	Impact Score	Urgency Score	Feasibility Score	Leg. Target	Total Score
Provide continuity of care (CoC) between levels of care. Nevada's CCBHCs currently provide care coordination across various providers to ensure whole person treatment is available for both physical and behavioral health. These programs may need to be expanded to meet the needs of the state's OUD population for those not served by CCBHCs.	Prevention/Treatment/ Recovery	2.7	2.5	3.7	0.0	8.8
Require the use of evidence-based practices to address and treat polysubstance use in all treatment protocols and expand statewide access to interventions for those who use multiple substances (including through drug courts).	Prevention/Treatment/ Recovery	2.7	2.5	3.7	0.0	8.8
Increase availability of peer recovery support services. Peer supports are a valuable component of treatment, harm reduction, and recovery systems. Consider expanding internship programs, offering scholarships to pursue peer support certification, and promoting 24/7 peer-staffed call centers.	Develop Workforce	2.3	3.0	3.3	0.0	8.7
Develop employment supports for those in treatment and in recovery.	Prevention/Treatment/ Recovery	3.0	3.0	2.7	0.0	8.7
Increase access to evidence-based family therapy practices through training availability and increased funding/reimbursement.	Prevention/Treatment/ Recovery	3.0	3.0	2.7	0.0	8.7
Establish policies and funding to support evidence-based recovery housing using National Alliance for Recovery Residences criteria.	Prevention/Treatment/ Recovery	3.0	2.5	3.0	0.0	8.5
Align utilization management policies between Medicaid managed care and fee-for-service, such as preferred drug lists and under- and over-utilization reports for consistency in review of the overall system.	Prevention/Treatment/ Recovery	2.7	2.5	3.3	0.0	8.5
Establish addiction medicine fellowships.	Develop Workforce	3.0	3.0	2.3	0.0	8.3

Treatment Recommendations	Category	Impact Score	Urgency Score	Feasibility Score	Leg. Target	Total Score
Ensure all delivery hospitals and health care systems taking care of reproductive age, pregnant, and postpartum patients utilize currently available programming for pregnant patients that prioritizes best practices for patient, family/caregivers, and neonate/infant (i.e., SBIRT, outpatient care, inpatient care, delivery, reproductive planning, care coordination, Comprehensive Addiction and Recovery Act of 2016 [CARA] plan of care, treatment, NAS, etc.).	Reduce Neonatal Abstinence Syndrome	2.7	3.0	2.7	0.0	8.3
Expand 211 to identify and match individuals to resources for SDOH. As part of expanding resources, current partnerships should be reviewed to see if there is an opportunity for expansion or additional collaboration.	Prevention/Treatment/ Recovery	3.0	1.5	3.7	0.0	8.2
Implement a reimbursement model that reduces the administrative burden of administering grant funds for organizations not accustomed to handling grant payments. One way to do this would be to run the reimbursement payments through the edits built into the Medicaid Managed Information System (MMIS); when the reimbursement is not a Medicaid expense it would filter down to the Division of Public and Behavioral Health (DPBH) code and be paid from State or federal grant money.	Prevention/Treatment/ Recovery	2.7	2.5	3.0	0.0	8.2
Require all SUD treatment programs to measure standard patient outcomes and implement best practices. Monitor for adherence to best practices, standards of care, and outcomes.	Evaluate Programs	3.0	2.5	2.7	0.0	8.2
Identify opportunities for faith-based organizations to provide recovery supports in local communities. Local communities should develop coalitions to work together to ensure recovery supports are available, including the development of local recovery centers.	Prevention/Treatment/ Recovery	2.3	3.0	2.7	0.0	8.0

Treatment Recommendations	Category	Impact Score	Urgency Score	Feasibility Score	Leg. Target	Total Score
Nevada has submitted an 1115 Demonstration SUD Waiver that will allow for payment of SUD services in Institutions for Mental Disease. Utilize FRN funding for states share for 1115 SUD Waiver, room and board, and uncompensated care.	Prevention/Treatment/ Recovery	2.0	2.0	4.0	0.0	8.0
Increase short-term rehabilitation program capacity.	Prevention/Treatment/ Recovery	2.3	3.0	2.7	0.0	8.0
Create non-commercially sponsored meeting forum for treatment and other resource providers to share practices, concerns, scholarship, and other topical information.	Prevention/Treatment/ Recovery	3.0	2.0	3.0	0.0	8.0
Create a scholarship fund dedicated to individuals directly affected by the epidemic.	Develop Workforce	2.0	2.5	3.3	0.0	7.8
Implement a workforce of community health workers throughout recovery supports, behavioral health, and social service agencies. This will potentially require planning, a new Medicaid service definition and associated budget expansion, and funds for the uninsured and underinsured to access these services.	Prevention/Treatment/ Recovery	2.7	2.5	2.0	0.0	7.2

SDOH and Recovery Support Recommendations

SDOH and Recovery Support Recommendations	Category	Impact Score	Urgency Score	Feasibility Score	Leg. Target	Total Score
Work with parole and probation officers to educate them on the need for treatment and recovery and assist individuals returning to the community to have increased support in achieving and maintaining sobriety in the community, as supported in AB 236. Treatment planning for these individuals should also include housing and employment interventions to ensure resources are in place to support the individual in the community.	Justice Programs	3.0	3.5	3.3	3.0	12.8

SDOH and Recovery Support Recommendations	Category	Impact Score	Urgency Score	Feasibility Score	Leg. Target	Total Score
Address transportation needs as a SDOH. Nevada's new, Medicaid-funded non-emergency Secure Behavioral Health Transport service is equipped and staffed by an accredited individual to transport individuals in mental health crisis, including those on a legal hold. Resources may be needed to help providers with start-up costs as well as to fund transportation for people not covered by Medicaid. Additional transportation solutions need to be considered for the non- Medicaid population, especially in rural areas.	Prevention/Treatment/ Recovery	3.0	3.0	3.0	3.0	12.0
Expand current 211 website to include successful recovery stories and outcome data that has been de-identified to assist in reducing the stigma amongst both providers and the general public toward people with SUD. The website could also link to available MAT providers, including OB-GYNs, as well as resources for SDOH and other factors in recovery. A section for families to inform them about supporting a family member in treatment and recovery would be helpful. Nevada may feature a family and consumer social marketing campaign on the website to include risks associate with use that is tailored to different populations experiencing health disparities.	Education/Awareness Campaign	3.3	2.0	3.3	3.0	11.7
Incorporate screening for standard SDOH needs as a routine intake procedure for all services.	Prevention/Treatment/ Recovery	3.7	3.5	2.7	0.0	9.8
Expand access to childcare options for families seeking treatment/recovery supports.	Prevention/Treatment/ Recovery	2.7	3.5	3.0	0.0	9.2

SDOH and Recovery Support Recommendations	Category	Impact Score	Urgency Score	Feasibility Score	Leg. Target	Total Score
Address housing needs as a SDOH. Nevada may utilize tenancy supports as an intervention to allow individuals to maintain housing as they go through the recovery process. In addition, development of sober housing resources and affordable housing through partners such as the Public Housing Authority can assist individuals in recovery in finding and maintaining affordable housing to enable ongoing recovery.	Housing	3.0	3.0	3.0	0.0	9.0
Develop housing and recovery supports for homeless youth with OUD.	Housing	2.3	3.5	3.0	0.0	8.8
Develop employment supports for those in treatment and in recovery.	Prevention/Treatment/ Recovery	3.0	3.0	2.7	0.0	8.7
Establish policies and funding to support evidence-based recovery housing using National Alliance for Recovery Residences criteria.	Prevention/Treatment/ Recovery	3.0	2.5	3.0	0.0	8.5
Expand 211 to identify and match individuals to resources for SDOH. As part of expanding resources, current partnerships should be reviewed to see if there is an opportunity for expansion or additional collaboration.	Prevention/Treatment/Recovery	3.0	1.5	3.7	0.0	8.2
Identify opportunities for faith-based organizations to provide recovery supports in local communities. Local communities should develop coalitions to work together to ensure recovery supports are available, including the development of local recovery centers.	Prevention/Treatment/Recovery	2.3	3.0	2.7	0.0	8.0

Section 7

Statewide Opioid Plan

The Statewide Plan is derived from the recommendations in the Needs Assessment (Sections 3–6 of this report) as well as from public comment and feedback from government agencies, ACRN and SURG meetings. The goals align with the national efforts of the Office of National Drug Control Policy's (ONDCP) National Drug Control Strategy. The first goal and associated strategies includes infrastructure and capacity development to ensure local and community partners have the capacity and resources to implement recommendations effectively and sustainably. Each of the activities in the Plan includes priority scores derived from the corresponding recommendations found in Section 6. In cases where an activity encompasses more than one specific recommendation from the Needs Assessment, the highest priority score was listed. The Plan will be continuously reviewed and revised a minimum of every four years, or more frequently as needed, and distributed through the SURG and ACRN. The DHHS will also provide annual publicly available reports of all funding allocations and program activities to the State legislature.

Goal 1: Ensure Local Programs Have the Capacity to Implement Recommendations Effectively and Sustainably

Technical assistance for local communities in the dissemination, implementation, and ongoing fidelity to proven models (or evidence-based practices) used in the Statewide Plan is essential to ensuring that the programs recommended are implemented in a way that is effective and maintains fidelity to the original funding initiative over the long-term. Technical assistance is needed to identify local capacity to implement programs, provide remediation to fill in gaps between current capabilities and implementation, and offer ongoing implementation support. Implementation science will inform technical assistance to ensure sustainability. Health provider training and continuing education are also essential to build the workforce to a capacity that can effectively implement best practices.

Strategy 1.1: Build State Infrastructure to Assist in Local Capacity-Building and Ongoing Monitoring

Objective 1.1.1: Build Capacity to Provide Training and Technical Assistance for Local Entities

Activities:

 Establish a Nevada opioid training and technical assistance hub to support local communities to build capacity, identify and implement best practices, and coordinate training and technical assistance opportunities from state and national subject matter experts (SME)

 Create a website to serve as a central repository for training and technical assistance materials

Objective 1.1.2: Facilitate Coordination of Funding and Efforts across the State

Activities:

- Evaluation and mapping of currently funded opioid and substance use disorder projects
- Establish positions for regional opioid training and technical assistance to facilitate information sharing on opioid-related activities between local, regional, and state entities
- Establish a quarterly meeting for coordinators

Strategy 1.2: Support Funding Recipients in Planning and Implementation of Evidence-Based and/or Evidence-Informed Activities

Objective 1.2.1: Support Local Planning Efforts

Activities:

- Entity needs assessment/gaps
- Plan for implementation using findings from implementation science
- Provide technical assistance around evidence-based practices (EBPs) and evidence-informed services and projects
- Offer technical assistance for developing baseline, outcome measures, and reporting
- Technical assistance for target population identification
- Convene statewide pharmacist round table event

Objective 1.2.2: Support Initial Implementation of EBPs and Best Practices Activities:

- Train on EBPs and evidence-informed services and projects during implementation
- Provide ongoing training as needed
- Offer technical assistance while monitoring the implementation
- Establish initial reporting requirements and process for funded programs
- Develop quality assurance activities that can braid across organizations

Strategy 1.3: Monitor Implementation and Fidelity to Program Models and Requirements

Objective 1.3.1: Timely Monitoring of Program Progress and Outcomes

Activities:

- Gather process reporting and financial reports from local entities
- Gather baseline and outcome data
- Provide technical assistance on remediation and quality improvement

Objective 1.3.2: Ensure Entities are Performing with Fidelity to the Chosen Model of Services or Programs

Activities:

- Conduct quality assurance and fidelity reviews
- Provide technical assistance to remediate any negative findings
- Monitor corrective actions plans
- Provide technical assistance on EBP or national best practices

Goal 2: Prevent the Misuse of Opioids

Prevention must be implemented at all levels, from targeting the general public to preventing overdose among those using opioids. However, not all prevention strategies work for everyone, so activities implemented must include consideration of any differential impacts or accessibility limitations potentially experienced by population subgroups that could result in health disparities. Many interventions necessitate alternative strategies for subgroups due to cultural and environmental differences from the general population. Detailed data collection and monitoring on demographic characteristics, selection of appropriate interventions, and involvement of the potentially impacted community members in planning and implementation are essential for ensuring health equity across prevention efforts.

Strategy 2.1: Prevent Opioid Use from Progressing to Misuse and Overdose

Objective 2.1.1: Identify Risk Factors for Opioid Misuse and Overdose

Activities:

- Identify risk factors through implementation of a disease investigation model for non-fatal overdoses and fatality review committees (*Priority Score: 14.8*)
- Identify substances involved in overdoses quickly (e.g., distribute hand-held drug testing equipment; *Priority Score: 14.0*)

Objective 2.1.2: Educate the General Public on Opioid Prevention and Treatment

Activities:

- Educate the public on the identification of treatment needs and treatment access and resources (*Priority Score: 14.2*)
- Leverage 211 to decrease stigma (Priority Score: 11.7)
- Promote available resources

Objective 2.1.3: Equip Providers to Prevent Opioid Misuse and Overdose

Activities:

- Educate providers and pharmacists on alternative pain management and on educating patients on patient pain management expectations and safe opioid use (Priority Score: 13.8)
- Increase opioid prescribing training in graduate schools for providers (*Priority Score:* 11.8)
- Decrease stigma/offer anti-stigma training for providers, including pharmacists (Priority Score: 8.7)
- Establish physician champions for addiction treatment training (Priority Score: 8.3)
- Standardize clinical guidelines for non-pharmacological pain management (*Priority Score: 12.7*)

Objective 2.1.4: Promote Safe Pain Management for Patients with Chronic Pain or Opioid Prescriptions

Activities:

- Educate patients on safe use, storage, and disposal of opioids (Priority Score: 14.2)
- Inform patients on addictive potential of opioids and alternative therapies for chronic pain (*Priority Score: 13.8*)

Objective 2.1.5: Educate Youth and Families in the Community to Reduce the Risk of Adverse Childhood Experiences (ACEs), Child Welfare Involvement, Opioid Misuse, and Overdose

Activities:

- Educate parents and the public on ACEs prevention and intervention (*Priority Score:* 13.7)
- Implement family-based prevention strategies and expand activities under the Family First Prevention Act (*Priority Score: 13.2*)

 Offer ACEs screening and referral to treatment in schools and medical settings (Priority Score: 12.7)

Objective 2.1.6: Support Youth and Adolescents Who Have Experienced ACEs and are At-Risk

Activities:

- Implement child welfare best practices for impacted families (Priority Score: 12.0)
- Implement safe baby courts for families impacted by SUD (Priority Score: 9.3)
- Ensure family-related efforts are coordinated across agencies (Priority Score: 12.5)
- Provide home visit programs for families impacted by SUD (Priority Score: 8.3)

Objective 2.1.7: Prevent Opioid Misuse and Overdose in Schools

Activities:

- Embed prevention specialists in K-12 schools (Priority Score: 13.0)
- Implement trauma-informed schools (Priority Score: 12.8)
- Increase access to aftercare, summer, and intramural programs (Priority Score: 12.7)
- Increase prevention in schools (Priority Score: 12.8)
- Require prevention education and educator training (Priority Score: 12.3)
- Provide school survey results on drug trends/issues to school leaders (*Priority Score*: 9.3)
- Provide access to prevention activities for the transitional aged youth (TAY) to ensure all youth/adolescent populations are targeted (*Priority Score: 12.5*)

Strategy 2.2: Detect Potential Misuse Early and Intervene to Prevent Increased Severity

Objective 2.2.1: Monitor the Prescription of Opioids and Related Substances

Activities:

- Provide enhanced PDMP analytics (including demographics and additional prescribed substances) information to providers (*Priority Score: 12.8*)
- Ensure PDMP data is obtained from all bordering states (Priority Score: 9.0)

Objective 2.2.2: Implement Screening and Early Intervention for All Nevadans **Activities:**

- Prevent, screen for, and treat those with Adverse Childhood Experiences (ACEs)
 (Priority Score: 12.3)
- Implement ages zero to three programming to support families impacted by substance use (Priority Score: 12.0)
- Increase Screening, Brief Intervention and Referral to Treatment (SBIRT) statewide and train providers in integrated care (*Priority Score: 13.7*)
- Educate providers on the signs of trauma and appropriate referral options (*Priority Score: 12.8*)

Strategy 2.3 Define immediate solutions to reduce the risks for overdose and prepare for responses

Objective 2.3.1 Implement a Cross-sector Task Force to address overdose

Activities:

- Determine necessary action to reduce the risk of overdose in Nevada's communities.
- Prepare responses for the State and local jurisdictions in the event an increase in overdoses occurs
- Provide technical assistance, guidance, and resources to rapidly implement best practices to reduce risk for overdoses, enhance capacity to respond to events, and recover should such overdose events occur.

Goal 3: Reduce Harm Related to Opioid Use

Harm reduction is an approach that emphasizes engaging directly with individuals who use drugs to prevent overdose and transmission of infectious disease. Harm reduction is also meant to improve the physical, mental, and social well-being of those served, reducing stigma and offering low-threshold options for accessing substance use treatment.

Strategy 3.1: Prevent Opioid Overdoses among Those Already Using Opioids and Other Substances

Objective 3.1.1: Increase the Availability of Naloxone and Fentanyl Testing Supplies across Nevada

Activities:

- Implement Mobile Crisis Teams with naloxone leave-behind (Priority Score: 14.2)
- Provide access to fentanyl testing (Priority Score: 14.0)

 Increase naloxone distribution, targeting populations in need using data, including those using drugs and MAT clinics (*Priority Score: 13.8*)

Objective 3.1.2: Prevent Suicide-Related Overdoses

Activity:

- Implement Zero Suicide prevention efforts (Priority Score: 11.0)
- Establish crisis stabilization units, expand mobile crisis teams statewide, and ensure 988 funding (*Priority Score: 10.5*)

Objective 3.1.3: Support Safe Harm Reduction Behaviors among People Using Opioids

Activities:

- Establish safe places for opioid use that include harm reduction resources (*Priority Score: 11.7*)
- Expand the availability of harm reduction products in vending machines (*Priority Score: 13.2*)

Objective 3.1.4: Implement Statewide Harm Reduction Philosophy

Activities:

- Include people in recovery and those with lived experience with opioid use in planning efforts, to include peer programming (*Priority Score: 12.8*)
- Educate on the addictive potential of opioids and alternative therapies for chronic pain (Priority Score: 13.8)
- Promote public support for harm reduction efforts (Priority Score: 11.7)

Strategy 3.2: Decrease the Spread of Injection-related Morbidity and Mortality

Objective 3.2.1: Support Safe Intravenous Use

Activities:

- Expand accessibility of needle exchanges across the state (Priority Score: 11.7)
- Use exchange sites for additional harm reduction efforts (Priority Score: 11.7)

Goal 4: Provide Behavioral Health Treatment

Behavioral Health generally refers to mental health, substance use, and or co-occurring disorders which can include life stressors, crises, and stress-related physical symptoms. Behavioral health care and behavioral health integration refers to the prevention, diagnosis and treatment of these conditions by promoting whole-person care, closing treatment gaps, enhancing greater access to long-term monitoring services, reducing risk of self-harm,

increasing positive health outcomes, improving patient satisfaction and promoting long-term cost effectiveness. Behavioral health treatment is integral to aiding communities in recovering from substance use disorders and preventing new SUD among those with mental health diagnoses.

Strategy 4.1: Increase the Availability of Evidence-Based Treatment

Objective 4.1.1: Increase Training and Implementation Support for EBPs:

Activities:

- Improve upon evidence-based SUD and OUD treatment and recovery support training and resources for providers, including for subpopulations (e.g., children and families, tribal members) who need tailored treatment (*Priority Score: 13.0*)
- Increase evidence-based suicide interventions and trauma-informed care (Priority Score: 13.0)
- Increase the availability of evidence-based treatment for co-occurring disorders (COD) and use of multiple substances for adults and children through training and reimbursement for use of specific evidence-based models (*Priority Score: 12.0*)
- Monitor outcomes from the Association of State and Territorial Health Officials (ASTHO) Opioid Use, Maternal Outcomes, and Neonatal Abstinence Syndrome Initiative and State Opioid Response grant, especially identifying health disparities (*Priority Score: 11.3*)
- Improve OUD screening, referral, and treatment for pregnant women through Project ECHO (Priority Score: 9.3)

Objective 4.1.2: Provide a Variety of Evidence-Based and Best Practices Accessible to Nevada's Frontier, Rural, and Urban Populations

Activities:

- Increase withdrawal management services in the context of comprehensive treatment programs (*Priority Score: 10.0*)
- Implement Comprehensive Addiction and Recovery Act of 2016 (CARA) Plans of Care with resource navigation and peer support (Priority Score: 10.0)
- Use EBPs to support mothers, babies, and families impacted by opioid use (*Priority Score*: 9.3)
- Increase availability of peer recovery support services (Priority Score: 8.7)
- Ensure all providers prioritize best practices for patients, family/caregivers, and neonates/infants (*Priority Score*: 8.3)
- Require all SUD treatment programs to measure standard patient outcomes and implement best practices (*Priority Score: 8.2*)

- Implement community health workers throughout recovery supports, behavioral health, and social service agencies (*Priority Score*: 9.0)
- Provide grief counseling and support for those impacted by the fatal overdose by a family or friend (*Priority Score*: 9.0)
- Engage nontraditional community resources to expand treatment access in rural or underserved areas and target populations that experience health disparities (*Priority Score: 13.8*)
- Expand IOTRC hub classification beyond CCBHC, FQHC, and OTP (Priority Score: 12.7)
- Continue to work with tribal communities to meet their needs for prevention, harm reduction, and treatment (*Priority Score: 12.8*)
- Support referral to evidence-based practices (Priority Score: 10.2)
- Continue to expand MOUD in Federally Qualified Health Centers (FQHCs) and Rural Health Clinics (RHCs) (Priority Score: 10.0)
- Increase longer-term and short-term rehabilitation program capacity (*Priority Score:* 9.7)
- Provide continuity of care between levels of care (Priority Score: 8.8)

Objective 4.1.3: Expand Treatment Options for Special Populations, Including Adolescents and Individuals with Co-Occurring Disorders

Activities:

- Expand adolescent treatment options across all ASAM levels of care for OUD with cooccurring disorder integration (*Priority Score: 13.3*)
- Expand treatment options for transition-age youth (Priority Score: 9.8)
- Provide specialty care for adolescents in the child welfare and juvenile justice systems (*Priority Score*: 9.7)
- Increase adolescent beds certified to treat young adolescent and transition-age youth, as well as capable of treating co-occurring disorders (*Priority Score: 9.2*)
- Establish Community Health Worker/Peer Navigator program for pregnant and parenting persons with OUD (*Priority Score*: 9.0)
- Increase parent/baby/child treatment options including recovery housing and residential treatment that allow the family to remain together (*Priority Score:* 9.2)

Objective 4.1.4: Expand/Maximize Capacity of Current Services and Increase Workforce

Activities:

Promote healthcare profession career tracks in high school (Priority Score: 8.8)

- Encourage and support medical school students from rural or frontier communities (Priority Score: 11.5)
- Evaluate provider enrollment process to ensure it is not a deterrent for providers (Priority Score: 9.8)
- Incentivize providers to serve in rural and underserved communities (*Priority Score:* 13.5)
- Create a scholarship fund dedicated to individuals directly affected by the epidemic (Priority Score: 7.8)

Strategy 4.2: Increase Access to Evidence-Based Treatment

Objective 4.2.1: Expand Treatment Funding Options

Activities:

- Ensure funding for the array of OUD services for uninsured, underinsured, and tribal populations (*Priority Score: 12.2*)
- Offer sustainable funding for the IOTRCs (Priority Score: 9.7)
- Enforce parity across physical and mental health (*Priority Score*: 9.3)
- Modify or remove prior authorization requirement for selecting outpatient behavioral health services (*Priority Score*: 9.2)
- Align utilization management policies between Medicaid managed care and fee-forservice (Priority Score: 8.5)
- Implement a reimbursement model that reduces the administrative burden on providers of administering grant funds (*Priority Score: 8.2*)
- Utilize FRN funding for state's share for 1115 SUD Waiver, room and board, and uncompensated care (*Priority Score: 8.0*)

Objective 4.2.2: Increase Effective Utilization of Telehealth

Activities:

- Partner with a TeleMAT service provider (Priority Score: 12.5)
- Increase provider training and education on the effective use of telehealth (Priority Score: 12.0)

Strategy 4.3: Increase Availability of and Access to MOUD

Objective 4.3.1: Increase the Volume of Waivered Prescribers of Medications for Opioid Use Disorder (MOUD) Providing Treatment in Rural and Underserved Areas

Activities:

- Incentivize providers for Office-Based Opioid treatment (OBOT) through bonuses (Priority Score: 13.5)
- Implement a plan for expansion of mobile MOUD treatment for rural and frontier communities (*Priority Score: 13.3*)
- Monitor the capacity of SUD and OUD treatment providers (Priority Score: 12.7)
- Expand statewide Patient-Centered Opioid Addiction Treatment (PCOAT) model (Priority Score: 9.2)

Objective 4.3.2: Increase Access to MOUD

Activities:

- Create street outreach teams to provide street medicine programs, harm reduction, psychiatry, and care management (*Priority Score: 12.2*)
- Expand access to long-acting buprenorphine medications (Priority Score: 11.8)
- Increase education, adoption, and support for buprenorphine as a first-line treatment for reproductive/birthing/pregnant, etc., patients (*Priority Score: 10.7*)
- Initiate buprenorphine in the emergency department and during inpatient stays (Priority Score: 10.0)
- Expand access to MOUD treatment for youth in primary care and behavioral health settings (*Priority Score*: 9.8)
- Support low threshold prescribing for buprenorphine treatment (Priority Score: 9.7)
- Fully implement Nevada's hub-and-spoke system for MAT regardless of payer (Priority Score: 11.7)

Objective 4.3.3: Increase Provider Proficiency in Treatment with MOUD Activities:

- Expand use of Project ECHO® to increase provider capacity (*Priority Score: 9.3*)
- Establish addiction medicine fellowships (Priority Score: 8.3)

Create a provider forum for treatment and other resource-sharing (Priority Score: 8.0)

Strategy 4.4: Increase Treatment for Neonatal Abstinence Syndrome (NAS)

Objective 4.4.1: Screening, Intervention, and Referral for Pregnant Women *Activities:*

- Offer parenting programs and home visits for at-risk pregnant women (*Priority Score:* 10.2)
- Establish SBIRT in OBGYN offices and engage Project ECHO (Priority Score: 9.2)
- Continue to monitor and expand ASTHO programs for Neonatal Abstinence Syndrome (NAS) with special attention to preventing health disparities (*Priority Score:* 11.3)

Goal 5: Implement Recovery Communities across Nevada

Social Determinants of Health (SDOH) include financial resources, social and community factors, education access and quality, health care access and quality, and the neighborhood and environment in which a person lives, including transportation, crime, and environmental quality. Recovery Communities take a holistic view that includes SDOH as an integral part of maintaining recovery and living successfully in the community. They provide connections to treatment and services for individuals in recovery to reintegrate into the community with better chances of maintaining recovery.

Strategy 5.1: Address Social Determinants of Health

Objective 5.1.1: Screen and Connect people to Social Determinants of Health (SDOH) Resources

Activities:

- Incorporate screening for standard SDOH needs as a routine intake procedure for all services (*Priority Score: 9.8*)
- Expand 211 to identify and match individuals to resources for SDOH (*Priority Score:* 11.7)
- Identify opportunities for faith-based organizations to provide recovery supports in local communities (*Priority Score: 8.0*)
- Include recovery support services such as recovery centers in the work of local community coalitions (*Priority Score: 8.0*)

Objective 5.1.2: Access to Housing

Activities:

- Develop housing and recovery supports for homeless youth with OUD (Priority Score: 9.0)
- Establish policies and funding to support evidence-based recovery housing (Priority Score: 8.5)
- Provide tenancy supports for individuals to maintain housing through the recovery process (*Priority Score*: 9.0)
- Develop sober and affordable housing resources through partnerships (Priority Score: 9.0)

Objective 5.1.3: Employment Supports

Activities:

- Develop employment supports for those in treatment and in recovery (*Priority Score:* 8.7)
- Provide education for employers through Recovery Friendly Workplace Initiative (Priority Score: 14.2)

Objective 5.1.4: Access to Childcare

Activity:

 Expand access to childcare options for families seeking treatment/recovery supports (Priority Score: 9.2)

Objective 5.1.5: Access to Transportation

Activities:

- Address transportation needs as a SDOH (Priority Score: 12.0)
- Support providers with start-up and transportation costs under Nevada's new,
 Medicaid-funded non-emergency Secure Behavioral Health Transport service (*Priority Score: 12.0*)

Goal 6: Provide Opioid Prevention and Treatment Consistently across the Criminal Justice and Public Safety Systems

Access to MAT and other treatment interventions within the jails and prisons is limited, and individuals transitioning from incarceration to the community often have little or no access to treatment or care management in the community. Progress has been made through drug treatment courts and similar interventions; these opportunities are uniformly available in all criminal detention centers. More work is needed in providing treatment both in criminal

justice settings and during transitions so that people can recover from opioid use disorders and maintain their recovery in the community.

Strategy 6.1: Promote Safe Response to Opioid Use in the Community

Objective 6.1.1: Ensure Laws and Law Enforcement Agencies Do Not Deter Interventions for People in Need of Harm Reduction Interventions

Activity:

- Train law enforcement on laws to increase appropriate enforcement to protect interventions for people who have overdosed (*Priority Score: 11.5*)
- Ensure state laws do not prevent harm reduction efforts (Priority Score: 11.5)

Strategy 6.2: Prevent Overdose after Release from Jails and Prisons

Objective 6.2.1: Increase Access to Quality Care for Justice-Involved Individuals

Activities:

- Provide MAT in all adult correctional and juvenile justice facilities (*Priority Score:* 12.7)
- Expand drug court treatment availability and include treatment for multiple substances (*Priority Score*: 9.3)
- Monitor outcomes related to SUD treatment for the criminal justice-involved population (*Priority Score: 10.3*)

Objective 6.2.2: Support Individuals with Opioid Use History Leaving Jails and Prisons

Activities:

- Connect people leaving jails and prisons to post-release treatment, housing, and other supports as well as educate about overdose risk (*Priority Score: 13.3*)
- Educate parole and probation officers on the need for treatment, recovery, housing, and employment (*Priority Score: 12.8*)

Goal 7: Provide High Quality and Robust Data and Accessible, Timely Reporting

Nevada has experienced serious impacts from the opioid epidemic over the last 10 years, resulting in high rates of opioid-related overdoses, increased health care utilization, escalating rates of neonatal abstinence syndrome, insufficient access to treatment, and increased family involvement within child welfare. To understand the impact of the opioid epidemic on Nevada, it is important to consider indicators of opioid use, such as prescription

monitoring, survey data, criminal justice data, and overdoses, as well as co-occurring behavioral health and comorbid physical health conditions and opioid-related utilization of EDs and hospitals. Focusing on health disparities for marginalized populations and the impact on youth within each of these areas further elucidates the impact of opioids and can offer potential solutions.

Strategy 7.1: Provide Consistent, High-Quality Data for Surveillance and Reporting

Objective 7.1.1: Improve the Quality of Toxicology Data

Activities:

- Establish a statewide forensic toxicology lab and improve funding mechanisms (Priority Score: 9.2)
- Support a forensic pathology training program (*Priority Score: 7.0*)
- Standardize and improve toxicology testing procedures, including more detailed reporting of demographic characteristics (*Priority Score*: 9.8)

Objective 7.1.2: Improve and Standardize Surveillance Reporting

Activities:

- Expand surveillance testing (Priority Score: 6.8)
- Standardize reporting and query code/logic across reporting agencies (*Priority Score*: 8.3)
- Establish minimum data set for suspected and actual overdose for use in all agencies, including demographic characteristics (*Priority Score: 11.7*)

Strategy 7.2: Increase Availability of Data for Rapid Response to Opioid Trends

Objective 7.2.1: Increase Breadth of Data Collected

Activities:

- Ensure data elements include demographic characteristics to identify and address health disparities (*Priority Score: 9.5*)
- Collect data from the poison control hotline (*Priority Score: 13.5*)
- Include demographics and methadone in the state prescription drug monitoring program (*Priority Score: 12.5*)
- Increase provider utilization of the Treatment Episode Data Set (TEDS) (Priority Score: 8.2)

Objective 7.2.2: Ensure Data is Shared Across Agencies and Providers Activities:

- Implement the All-Payer Claims Database (Priority Score: 14.7)
- Increase Health Information Exchange (HIE) data sharing and utilization when prescribing opioids (*Priority Score: 8.8*)
- Create an Automated Program Interface (API) connection to Emergency Medical Services (EMS)/Image Trend (Priority Score: 13.5)

Objective 7.2.3: Provide Immediate Access to Critical Opioid-Related Data Activities:

- Provide access to real-time SUD and OUD reports from various systems (e.g., EHR, PDMP, HIE, etc.) (Priority Score: 7.8)
- Facilitate prompt "bad batch" communications (Priority Score: 15.5)
- Connect public safety and local overdose spike monitoring agencies (*Priority Score*: 12.0)

Section 8

Next Steps

This 2022 Needs Assessment and Statewide Plan serves as a first version that will be reviewed and revised a minimum of every four years, or more frequently as needed. Revisions will reflect ongoing efforts to allocate and coordinate funding for opioid-related projects. The report will be distributed through the SURG and ACRN. As more funding is available from various sources and as Nevada's needs change over time, the State will update the Plan and priorities to ensure they are data-driven. The DHHS will also provide annual publicly available reports of all funding allocations and program activities to the State legislature.

Development of Detailed Work Plans

The Statewide Plan outlines broad activities that will be further developed and specified into a work plan format by Nevada's subject matter experts. The detailed work plans will be created by local experts according to the implementation priorities identified by the Nevada DHHS, based on available funds. Future changes to the Statewide Plan or changing state needs may result in additional work plans or activities.

Work plans developed by subject matter experts will incorporate detailed program or project information, list any alternative funding sources, establish start and end dates, and provide outcome measures for each activity. This includes ensuring that baseline data is established for quality assurance and measurement of the success of program activities. All activities must address disparities or potential disparities in marginalized populations and be evidence-based, nationally informed, or considered best practices for substance use prevention, treatment, recovery efforts, public health, and data surveillance.

Focusing on Health Equity

Although data on health disparities is lacking, the current evidence suggests that significant disparities do exist across the state. The availability of funds to expand current programs or support new efforts serves as a prime choice point where Nevada can be intentional about addressing disparities in marginalized populations. The Nevada Office of Minority Health and Equity (NOMHE) has developed a Health Equity Guide which models how to apply the equity lens known as "Choice Point Thinking" to develop and prioritize activities to ensure equitable outcomes. Choice Point Thinking is a commitment to develop equitable outcomes by using a conscious decision-making process. To apply Choice Point Thinking, one should identify all decision-making opportunities and examine available choices. Developing a habit of asking questions such as "Who benefits from this decision?" and "How can the people that are most impacted by this decision be included in this process?" is one way to ensure the equitable distribution of opioid settlement or bankruptcy recoveries. Use of the Choice Pointe Thinking model is essential in the further development of specific activities implemented under the Statewide Plan.

Implementing Evidence-Based Practices

As part of the fulfillment of the first and second principles of the Johns Hopkins Principles for the Use of Funds, spending money to save lives and using evidence to guide spending, Nevada will utilize the below resources in future work to identify best practices and evidence-based programs that fulfill the goals and objectives in this plan. Not all potential solutions have available evidence, so any programs or activities selected without an evidence base should implement a robust quality improvement structure so that the state can routinely monitor outcomes and the effectiveness of the investment. All programs and activities should be actively monitored for outcomes regardless of the amount of evidence available.

Resources for Evidence-Based and Best Practice Models

The following resources are available for the development of the implementation work plans under the objectives in the Statewide Plan.

Substance Abuse and Mental Health Services Administration (SAMHSA) Evidence-Based Practices Resources Center

https://www.samhsa.gov/resource-search/ebp

The SAMHSA Evidence-Based Practices Resource Center "... aims to provide communities, clinicians, policy-makers, and others in the field with the information and tools they need to incorporate evidence-based practices into their communities or clinical settings. The Resource Center contains a collection of scientifically based resources for a broad range of audiences, including Treatment Improvement Protocols, toolkits, resource guides, clinical practice guidelines, and other science-based resources."

Brandeis Opioid Resource Connector

https://opioid-resource-connector.org

"The Opioid Resource Connector assists communities in mounting a comprehensive response to the opioid crisis. It is a product of Brandeis Opioid Policy Research Collaborative. [They] provide a curated collection of community-focused programs, tools, and resources to help stakeholders choose, design, and implement essential interventions."

Primer on Spending Funds from the Opioid Litigation: A Guide for State and Local Decision Makers

https://opioidprinciples.jhsph.edu/wp-content/uploads/2022/04/Primer-on-Spending-Funds.pdf

The Primer on Spending Funds from the Opioid Litigation provides resources for each of Johns Hopkins' nine core abatement strategies.

Evidence-Based Strategies for Abatement of Harms from the Opioid Epidemic

https://www.lac.org/resource/evidence-based-strategies-for-abatement-of-harms-from-the-o

"Jointly produced by several national addiction experts, this comprehensive report contains recommendations and evidence-based strategies for the investment of litigation settlement and bankruptcy funds to end the opioid crisis and mitigate future harms."

Ensuring Accountability and Sustainability

The Statewide Plan establishes a system of accountability for the implementation of programs and services needed in Nevada by targeting the priorities established by the Needs Assessment (Sections 3 through 6). The Statewide Plan sets forth the activities to prepare the State's infrastructure to distribute and oversee the resulting programs and services, including performance review, quality assurance, and fiscal compliance. This ensures funds disbursed are used for the purposes established in the Needs Assessment, that they do not supplant other funds or program activities, and that they comply with the settlement and bankruptcy agreement requirements listed in Appendix E. Additionally, policies and procedures on the administration of the Fund for Resilient Nevada can be found in Appendix F. This ensures compliance with the funding sources, maximizes the appropriate use of funds, and monitors cost-benefits to the community.

In response to preliminary Needs Assessment findings and anticipating the need for infrastructure to support accountability and sustainability, six positions were created to administer the FRN. The six positions include a Senior Physician, one clinical program planner, one quality assurance specialist, one management analyst, one program officer, and one administrative assistant. Another two positions including a biostatistician and a public information officer have been requested separately. These positions will support the management and oversight of the Needs Assessment, Statewide Plan, and subsequent sub awards or contracts to address the impacts, risks, and harms of opioid use disorder and other substance use disorders.

To ensure fiscal accountability, existing programs and funding sources were and continue to be identified and evaluated. The Fund for a Resilient Nevada Unit (FRNU) is currently mapping the use and availability of all the State and Federal opioid and substance use funds. The map will serve as a consolidated document of programs that exist and highlight those activities that require funding. As part of this review, all money recovered or anticipated to be recovered by county, local, or Tribal governmental agencies through judgments, settlements or bankruptcies resulting from litigation concerning the manufacture, distribution, sale, or marketing of opioids, and the programs currently existing in each geographic region of this state to address opioid use disorder and other substance use disorders are being analyzed.

Allocation Plan for the Fund for a Resilient Nevada

Fund for a Resilient Nevada

The Statewide Plan sets out the goals and strategies for the implementation of programs and services potentially funded by the Fund for a Resilient Nevada and other funding sources. The FRN was created during the 81st (2021) Session under Senate Bill 390 and codified in Nevada Revised Statutes (NRS) 433.712 through 433.744. Under NRS 433.732, section 4, "...the Director of the Department may submit to the Interim Finance Committee a request for an allocation for administrative expenses from the Fund..." and "The annual allocation for administrative expenses from the Fund must not exceed 8 percent of the money deposited..." or the maximum allowable for recoveries. FRN monies are deposited through the Attorney General's Office from recoveries from opioid litigation, settlements, and bankruptcies. The allocation of funds to state mitigation programs under the FRN is limited by the availability of

recoveries. The Fund for Resilient Nevada is the State's share of recoveries and must be used to address the risk, harms, and impacts of the opioid crisis on the state.

In another settlement and bankruptcy recovery-based funding opportunity under the One Nevada Agreement, more local allocations to all signatories to the agreement will become available. Signatories include all Nevada Counties and all litigating cities, districts, and municipalities. Many tribal governments also have their separate opioid litigation and may receive their own recoveries through settlements or bankruptcies.

Should the State determine that mitigation of the opioid crisis needs to involve partnerships with regions, counties, or tribes, or through agreements with local community programs beyond the One Nevada Agreement, the State has the statutory authority, but is not required, to provide funding through grants. Such grants will be at the direction of the State to ensure work is conducted on behalf of the State and procurement requirements as established in NRS 433.740 must be upheld.

The State recognizes the successful abatement of the opioid crisis will require the whole of both state and local resources and cooperation. To this end, the State will ensure local governments have access to the Nevada Needs Assessment, Statewide Plan, and technical support to direct their own funding to address the crisis at the local level. Use of the funds by state and local governments must be in accordance with, at minimum, the terms of the court orders, settlement and bankruptcy agreements, the One Nevada Agreement, and State laws.

Proposed Budget Allocations for Statewide Plan Goals

Estimates for proposed budget allocations are presented below according to the Goals set forth in the Statewide Plan. Amounts may change based on needs and fund availability.

Goal 1: Ensure Local Programs Have the Capacity to Implement Recommendations Effectively and Sustainably

Proposed funding estimates: FY23 \$1,463.000 FY24 \$1,674,700 FY25 \$1,694,941

Goal 2: Prevent the Misuse of Opioid

Proposed funding estimates: FY23 \$500,000 FY24 \$2,185,000 FY25 \$2,100,000

Goal 3: Reduce Harm Related to Opioid Use

Proposed funding estimates: FY23 \$140,000 FY24 \$140,000 FY25 \$140,000

Goal 4: Provide Behavioral Health Treatment

Proposed funding estimates: FY23 \$1,700,000 FY24 \$1,500,000 FY25 \$1,500,000

Goal 5: Implement Recovery Communities across Nevada

Proposed funding estimates: TBD

Goal 6: Provide Opioid Prevention and Treatment Consistently across the Criminal Justice and Public Safety Systems

Proposed funding estimates: TBD

Goal 7: Provide High Quality and Robust Data and Accessible, Timely Reporting

Proposed funding estimates: FY23 \$361,149 FY24 \$743,597 FY25 \$520,025

Section 9

Acknowledgments

This Nevada Opioid Needs Assessment and Statewide Plan was prepared by Mercer for the State of Nevada Department of Health and Human Services and the Advisory Committee for a Resilient Nevada, with funding from the Fund for Resilient Nevada. The report is a result of generous input and support by numerous stakeholders, listed below, who identified opioid-related priorities, provided or evaluated data, provided insight, and reviewed methods and content of the report.

Advisory Committee for a Resilient Nevada

Center for the Application of Substance Abuse Technologies, University of Nevada, Reno

Director's Office, Nevada Department of Health and Human Services

Nevada Attorney General's Office

Nevada Minority Health & Equity Coalition at University of Nevada, Las Vegas, School of Public Health

Nevada Office of Minority Health and Equity

Nevada Substance Use Response Working Group

Office of Public Health Investigations and Epidemiology, Department of Health and Human Services, Nevada Division of Public and Behavioral Health

Office of Analytics, Nevada Department of Health and Human Services

Senior Advisor on Behavioral Health, Nevada Department of Health and Human Services

Social Entrepreneurs, Inc.

Southern Nevada Health District

Appendix A

Data Sources

To understand the gaps in data, it is important to understand each of the various sources collecting and reporting data within the State of Nevada. Currently, the State has multiple sources providing data and reporting rates of fatal and nonfatal opioid overdoses, SUD, OUD, and the corresponding demographic data. Each data set follows its own data collection protocols, criteria, and standards, which leads to different rates being reported for impact topic areas depending on the source being used. Each source also has its own limitations, as detailed below in Table A1.1.

Table A1.1: Current Data Sources and Limitations

Source	Description	Limitations
Syndromic Surveillance	Utilizes hospital emergency room (ER) data from the NSSP to report on the suspected overdose morbidity in the state. ²⁶⁹	 NSSP data is only available from 80% of the state's hospitals The data system only captures non-fatal overdoses that made it to the ER Chief complaint: ICD-10 codes that are reported as an overdose from a substance are "suspected" due to the lack of a urine drug screen or blood test to confirm substances
Vital Records Data	Utilizes death certificate information from the Nevada Electronic Death Registry System to report on overdose mortality in the state. This source relies on ICD-10 codes.	 Average 2–3-month delay after the death investigation to receive cause and manner of death data Use of ICD-10 codes that group multiple opioids together, making it difficult to separate specific opioids that may have been attributed to deaths Complete toxicology and information about the circumstances preceding death are unavailable
Nevada SUDORS	Utilizes death certificates and coroner/medical examiner reports (including post-mortem toxicology testing results) to capture detailed information on toxicology, death scene investigations, route of drug administration, and other risk factors	 Reporting delays due to time required to abstract data from death records Incomplete data due to reliance on information documented at the time of death

Source	Description	Limitations
	that may be associated with a fatal overdose. ²⁷⁰	
ImageTrend	Statewide surveillance system utilized by the State Emergency Medical Services (EMS) program. ImageTrend is used to collect and analyze data for EMS and Fire and Rescue programs, which may include data regarding critical care transportation, hospital-based medical registries, overdose due to substance use, and integrated health care and community paramedicine. This system provides real-time location information that can be monitored by communities, as well as supporting data collection for Overdose Data Mapping Application Program (ODMAPS).	 Disconnect between EMS transport records and hospital care Used ad hoc and not for regular reporting
ODMAPS	Nevada has been working toward implementation of HIDTA's ODMAPS to gain a better understanding of overdose morbidity and mortality rates. The program design requires participation by law enforcement and first responder agencies or an automated interface with ImageTrend to transfer the data.	ImageTrend

Based on the data source limitations and the lack of standardization, the data available is often inconsistent and does not allow for the most accurate picture of the current state of the opioid epidemic in Nevada. The lack of standardization and reporting hinders the accessibility of key information, such as demographic information, which is needed to assess the challenges being faced by certain populations.

Different organizations within Nevada are also collecting and calculating different process and outcome metrics to assess the impact of the opioid epidemic and drive change. However, often metrics may be named similarly and appear to capture the same information, but the data being used and the way the metric is calculated is different. The limitations and caveats may also vary, which does not allow for true comparison and aggregation of results. No data set is perfect, and there is always a trade-off between timeliness and accuracy, which could be the reason similar data is calculated differently. High-quality data takes time to accurately collect, validate, and appropriately analyze. The quality assurance process can hinder programs that need data quickly to respond to changes in the system. There is some data that is available more quickly, but it has often not yet been adequately validated. This data can be used when immediate information is needed, but it is always important to go

back and check assumptions once the complete and validated data is available. The State will need to balance timeliness with accuracy based on the monitoring needs for each program. While data are available for the rates of opioid and benzodiazepine prescription within Nevada, limited data are available for other drugs being co-prescribed with opioids. There is also a lack of demographic information about those receiving opioid prescriptions such as race/ethnicity and indicators of membership in special populations. While PDMP also tracks high-volume prescribers, analytics are not made available to understand factors behind high-volume prescribing or the changes in prescribing habits following notice from the PDMP.

There are plans for the State to develop an all-payer claims database that will contain information relating to health claims from medical, dental, and pharmacy benefits provided in Nevada. An advisory committee will make recommendations on the analysis and reporting of the data, as well as data security and how it will be released. All public and private insurers will provide data for the database, with some exceptions. Data to directly identify the patient will be removed from the claim, and each claim will receive a unique identifier. Requests for data will be submitted to the DHHS.²⁷¹ This effort may help to reduce the gaps currently being seen regarding data.

p/NELIS/REL/81st2021/Bill/7216/Overview" https://www.leg.state.nv.us/App/NELIS/REL/81st2021/Bill/7216/Overview

Appendix B

Reference Documents

Below is a list of the reference documents that were used to develop this report.

- Alegria, M.I., Carson, M., et al. "Disparities in Treatment for Substance Use Disorders and Co-Occurring Disorders for Ethnic/Racial Minority Youth," *Journal of the American* Academy of Child & Adolescent Psychiatry, Volume 50 Issue 1 (2011).
- Alexander, G.C., Frattaroli, S., Gielen, A.C., eds. "The Opioid Epidemic: From Evidence to Impact," *Johns Hopkins Bloomberg School of Public Health, Baltimore, Maryland.* (2017). Available at: https://www.jhsph.edu/events/2017/americas-opioid-epidemic/report/2017-JohnsHopkins-Opioid-digital.pdf
- Assembly Bill 239. (2019). Available at: https://www.leg.state.nv.us/App/NELIS/REL/80th2019/Bill/6425/Overview
- Assembly Bill 236_EN. (2019). Available at: https://www.leg.state.nv.us/App/NELIS/REL/80th-2019/Bill/6419/Overview
- Assembly Bill 310. (2019). Available at: https://nvdoctors.org/wp-content/uploads/AB310-Legislative-Report-.pdf
- Assembly Bill 374. (2021). Available at: https://www.leg.state.nv.us/Session/81st2021/Bills/AB/AB374.pdf
- Assembly Bill 474. (2017). Available at: https://www.nvopioidresponse.org/wp-content/uploads/2019/04/opioid-compendium-of-resources.pdf
- Batra, K, Cruz, P, et al. "Incidence of Neonatal abstinence syndrome epidemic and associated predictors in Nevada: A statewide audit," *Int J Environ Res Public Health*, Volume 18 Issue 1 (2020).
- Bryant, D. J., Coman, E. N., & Damian, A. J. "Association of adverse childhood experiences (ACEs) and substance use disorders (SUDs) in a multi-site safety net healthcare setting," Addictive Behaviors Reports, Volume 12 Issue 100293 (2020).
- CARE Coalition. Comprehensive Community Action Plan. 2019.
- Casado, F. "Cases of babies born with syphilis rise in Nevada in 2020." Kolo TV, April 19, 2022, accessed May 2, 2022. Available at: https://www.kolotv.com/2022/04/19/cases-babies-born-with-syphilis-rise-nevada/
- Centers for Disease Control and Prevention. "About Social Determinants of Health (SDOH)," accessed May 2022. Available at: https://www.cdc.gov/socialdeterminants/about.html

- Centers for Disease Control and Prevention. "Drug Overdose, About OD2A." Available at: https://www.cdc.gov/drugoverdose/od2a/about.html
- Centers for Disease Control and Prevention. "Drug Overdose, U.S. State Opioid Dispensing Rates, 2020." Available at: https://www.cdc.gov/drugoverdose/rxrate-maps/state2020.html
- Centers for Disease Control and Prevention. "High-Risk Substance Use Among Youth,"
 2020. Available at: https://www.cdc.gov/healthyyouth/substance-use/index.htm
- Centers for Disease Control and Prevention. "Persons who Inject Drugs: Infections Diseases, Opioids, and Injection Drug Use." Available at:
 https://www.cdc.gov/pwid/opioid-use.html#:~:text=A%20deadly%20consequence%20of%20the,cause%20heart%20infections%20(endocarditis%20)
- Centers for Disease Control and Prevention. Preventing Adverse Childhood Experiences: Leveraging the Best Available Evidence, 2019. Available at: https://www.cdc.gov/violenceprevention/pdf/preventingACES.pdf
- Centers for Disease Control and Prevention. "Sexually Transmitted Disease Surveillance 2019, Table 40. Congenital Syphilis — Reported Cases and Rates of Reported Cases by State, Ranked by Rates, United States, 2019." Available at: https://www.cdc.gov/std/statistics/2019/tables/40.htm
- Centers for Disease Control and Prevention. "Sexually Transmitted Disease Surveillance 2020, Table 20. Congenital Syphilis — Reported Cases and Rates of Reported Cases by State, Ranked by Rates, United States, 2020." Available at: https://www.cdc.gov/std/statistics/2020/tables/20.htm
- Cerda, M., Santaella, J., Marshall, B. D., Kim, J. H., & Martins, S. "Nonmedical Prescription Opioid Use in Childhood and Early Adolescence Predicts Transitions to Heroin Use in Young Adulthood: A National Study," *Journal of Pediatrics*, Volume 167 Issue 3 (2016), pp. 605-12. e1-2.
- Churchill Community Coalition. Churchill Community Coalition Comprehensive Community Prevention Plan, 2018.
- County Health Rankings & Roadmaps. "Proper drug disposal programs," 2017. Available at: https://www.countyhealthrankings.org/take-action-to-improve-health/what-works-for-health/strategies/proper-drug-disposal-programs
- Crime and Justice Institute, Nevada Sentencing Commission Presentation: "Impact of COVID-19 on Nevada's Prison Population: Project Update," September 2021.
- Davis, M.A., Lin, L.A., Liu, H. & Sites, B.D. "Prescription opioid use among adults with mental health disorders in the United States," *Journal of the American Board of Family Medicine*, Volume 30 Issue 4 (2017), pp. 407–417.
- Diedrick, M., Lensch, T. Zhang, F., Peek, J., Clements-Nolle, K., Yang, W. State of Nevada, Division of Public and Behavioral Health and the University of Nevada, Reno. 2019 Nevada High School Youth Risk Behavior Survey (YRBS) Report.

- Felitti, V. J., Anda, R. F., Nordenberg, M. C., Williamson, D. F., Spitz, A. M., Edwards, V., Koss, M. P., & Marks, J. S. "Relationship of Childhood Abuse and Household Dysfunction to Many of the Leading Causes of Death in Adults: The Adverse Childhood Experiences (ACE) Study," *American Journal of Preventive Medicine*, Volume 13 Issue 4 (1998), pp. 245–258.
- Girouard, M., Goldhammer, H., Keuroghlian, A. "Understanding and treating opioid use disorders in lesbian, gay, bisexual, transgender, and queer populations," Substance Abuse, Volume 40 Issue 3 (2019), pp. 335–339
- Goldner EM, Lusted A, Roerecke M, Rehm J, & Fischer B. "Prevalence of Axis-1 psychiatric (with focus on depression and anxiety) disorder and symptomatology among non-medical prescription opioid users in substance use treatment: systematic review and meta-analyses," *Addict Behav*, Volume 39 Issue 3 (2014), pp. 520–531.
- Goldstick, J. E., Cunningham, R. M., & Carter, P. M. "Current Causes of Death in Children and Adolescents in the United States," *New England Journal of Medicine*, Volume 386 (2022), pp. 1955–1956.
- Griswold, T., Packham, J., Warner, J., & Etchegoyhen, L. *Nevada Rural and Frontier Health Data Book Tenth Edition*. University of Nevada, Reno, 2021.
- Hartnett, K., Jackson, K., et al., "Bacterial and Fungal Infections in Persons Who Inject Drugs – Western New York, 2017" MMWR Morb Mortal Wkly Rep, Volume 68 Issue 26 (2019), pp. 583–586. Available at: https://www.cdc.gov/mmwr/volumes/68/wr/pdfs/mm6826a2-H.pdf
- Harvard Medical School, Blavatnik Institute for Health Care Policy. Evidence Based Strategies for Abatement of Harms from the Opioid Epidemic. Available at: https://www.lac.org/assets/files/TheOpioidEbatement-v3.pdf
- Health Resources & Services Administration Health Workforce. "Behavioral Health Workforce Projections," accessed April 2022. Available at: https://bhw.hrsa.gov/data-research/projecting-health-workforce-supply-demand/behavioral-health
- Healthy Communities Coalition Lyon and Storey Counties. Comprehensive Community Prevention Plan 2019–2021.
- Impact and Frontier Community Coalition. *Comprehensive Community Prevention Plan* 2020–2023.
- Johns Hopkins Bloomberg School of Public Health. *Primer on Spending Funds from the Opioid Litigation: A Guide for State and Local Decision Makers*, 2021.
- Johns Hopkins School of Public Health. Principles for the Use of Funds from the Opioid Litigation, 2021. Available at: https://opioidprinciples.jhsph.edu/wp-content/uploads/2021/01/Litigation-Principles.pdf
- Johnson, J., Pulver, K., and Ross, J. SNOAC Community Vision Board: Report Compiled Based on SNSMOPS World Café Community Session, 2021.

- Join Together Northern Nevada. Comprehensive Community Prevention Plan for Washoe County 2020–2022.
- Kaiser Family Foundation. "Mental Health Care Professional Shortage Areas (HPSAs)," accessed for September 30, 2021. Available at: <a href="https://www.kff.org/other/state-indicator/mental-health-care-health-professional-shortage-areas-hpsas/?currentTimeframe=0&sortModel=%7B%22colld%22:%22Location%22,%22sort%22:%22desc%22%7D
- Keyes KM, Rutherford C, Hamilton A, Barocas JA, Gelberg KH, Mueller PP, Feaster DJ, El-Bassel N, Cerdá M. "What is the prevalence of and trend in opioid use disorder in the United States from 2010 to 2019? Using multiplier approaches to estimate prevalence for an unknown population size." *Drug and Alcohol Dependence Reports*, Volume 3, 100052 (2022).
- Larney S, Tran LT, Leung J, Santo T Jr, Santomauro D, Hickman M, Peacock A, Stockings E, Degenhardt L. "All-Cause and Cause-Specific Mortality Among People Using Extramedical Opioids: A Systematic Review and Meta-analysis," *JAMA Psychiatry*, Volume 55 Issue 5 (2020), pp. 493–502.
- Larson Institute/Nevada Overdose to Action. 2020 Hispanic/Latinx Overdose, 2021.
- Longo, D. "Opioid Abuse in Chronic Pain Misconceptions and Mitigation Strategies,"
 New England Journal of Medicine, Issue 374 (2016), pp. 1253–1263. Available at:
 https://www.nejm.org/doi/pdf/10.1056/NEJMra1507771?articleTools=true
- McCarthy, N., Baggs, J., See, I., Reddy, S.C., Jernigan, J.A., Gokhale, R.H. & Fiore, A.A. "Bacterial Infections Associated with Substance Use Disorders, Large Cohort of United States Hospitals, 2012–2017." Clinical Infectious Diseases, Volume 71 Issue 7 (2020), pp. e37–e44. Available at: https://academic.oup.com/cid/article/71/7/e37/5697426
- McClellan C, Lambdin BH, Ali MM, Mutter R, Davis CS, Wheeler E, Pemberton M, Kral AH. "Opioid-overdose laws association with opioid use and overdose mortality," Addict Behav, Volume 86 (2018), pp. 90–95.
- Mental Health America. "The State of Mental Health in America," 2021. Available at: https://mhanational.org/issues/state-mental-health-america
- Monroy, E. Nevada Public Health Crisis Response: Final Performance and Evaluation Report, 2020
- National Institute on Drug Abuse. Common Comorbidities with Substance Use Disorders Research Report, 2020.
- National Institute on Drug Abuse. Part 1: The Connection Between Substance Use
 Disorders and Mental Illness, 2021. Retrieved from
 https://nida.nih.gov/publications/research-reports/common-comorbidities-substance-use-disorders-mental-illness
- National Institute on Drug Abuse. "Substance Use and SUDs in LGBTQ* Populations."
 Available at: https://nida.nih.gov/drug-topics/substance-use-suds-in-lgbtq-populations

- Nevada Center for the Application of Substance Abuse Technologies, Nevada State
 Opioid Response, and Nevada Department of Health and Human Services. Nevada State
 Opioid Response Grant II, Year 1: September 20, 2020—September 29, 2021, Annual
 Performance Progress Report, 2021.
- Nevada HIDTA Investigative Support Center. 2021 Threat Assessment, 2021
- Nevada Institute for Children's Research and Policy. "Overdose Data to Action: Year 1 Progress Report."
- Nevada Institute for Children's Research and Policy and the Cannon Survey Center.
 2020 Clark County Community Perceptions of Drug Use and Harm Reduction Survey Report, 2020.
- Nevada Institute of Children's Research and Policy, University of Nevada, Las Vegas.
 Care Coalition Comprehensive Community Substance Abuse Prevention Plan 2020–2021, 2019
- Nevada Minority Health and Equity Coalition, School of Public Health, University of Nevada, Las Vegas. Voices of the Opioid Epidemic: Perspectives of Those with Lived Experience in Nevada, 2022.
- Nevada Overdose to Action and University of Nevada Public Health Training Center, Johns Hopkins Bloomberg School of Public Health. Recommendations: Current Efforts in Nevada — Summary, 2021.
- Nevada Overdose to Action and University of Nevada School of Community Health Sciences. Nevada's Overdose Landscape Presentations, July 7, 2021.
- Nevada Public Health Foundation, State of Nevada Department of Health and Human Services, and PACT Coalition. Final Report of Nevada's Summit Proceedings, 2019.
- Nevada Public Health Training Center. Overdose Data to Action (OD2A): Formative research to investigate barriers and facilitators to accessing services among current and former opioid users in Nevada: Report of Key Findings and Recommendations, 2021.
- Nevada State Opioid Response. Nevada State Unintentional Drug Overdose Reporting System Polysubstance Report, 2019–2020 — Statewide, 2019. Available at: https://nvopioidresponse.org/wp-content/uploads/2019/05/sudors-polysubstance-report-2019-2020.pdf
- NRS 433.736. "Requirements and procedures for statewide needs assessment."
 Available at: https://www.leg.state.nv.us/NRS/NRS-433.html#NRS433Sec736
- NyE Communities Coalition. Comprehensive Community Prevention Plan, Nye, Lincoln & Esmeralda Counties. 2018–2021.

- Overdose Detection Mapping Application Program by Nevada Counties. (2021).
 Accessed February 2022. Available at: https://odmap.net:4443/
- PACE Coalition Serving Elko, Eureka, and White Pine. Comprehensive Community Prevention Plan 2020–2023.
- PACT Coalition. 2019–2021 Comprehensive Community Substance Abuse Prevention Plan.
- Partnership Carson City. Comprehensive Community Prevention Plan 2019.
- Partnership Douglas County. Douglas County's Community Prevention Plan 2019.
- Pearce L A, Min J E, Piske M, Zhou H, Homayra F, Slaunwhite A et al. "Opioid agonist treatment and risk of mortality during opioid overdose public health emergency: population based retrospective cohort study," BMJ, 2020; 368:m772.
- Public Library of Science. "Gabapentin may increase risk of fatal opioid overdose."
 (2017, October 3). Available at: <a href="https://medicalxpress.com/news/2017-10-gabapentin-co-use-fatal-opioid-overdose.html#:~:text=Gabapentin%20co-use%20may%20increase%20risk%20of%20fatal%20opioid,1.49%3B%2095%25%20confidence%20interval%201.18%20to%201.88%2C%20p%3C0.001%29.
- Rajbhandari-Thapa J, Zhang D, Padilla HM, Chung SR. "Opioid-Related Hospitalization and Its Association with Chronic Diseases: Findings from the National Inpatient Sample, 2011–2015," *Prev Chronic Dis*, Volume 16 (2019).
- Rescigno, M., Allen, A., & Meyer, D. "Substance Use and Addiction Education for Northern Nevada Youth," *Pediatrics*, Volume 147 (2021), pp. 222–223.
- Rogers, C. J., Pakdaman, S., Forster, M., Sussman, S., Grigsby, T. J., Victoria, J., & Unger, J. B. "Effects of multiple adverse childhood experiences on substance use in young adults: A review of the literature," *Drug and Alcohol Dependence*, Volume 234 Issue 109407 (2022).
- Ruhm CJ. "Corrected US opioid-involved drug poisoning deaths and mortality rates, 1999–2015," *Addiction*, Volume 113 Issue 7 (2018), pp. 1339–1344. Available at: https://www.ncbi.nlm.nih.gov/pubmed/29430760.
- Senate Bill 5 Overview, 2021 81st Session. Available at: https://www.leg.state.nv.us/App/NELIS/REL/81st2021/Bill/7180/Overview
- Senate Bill 40 Overview, 2021 81st Session. Available at: https://www.leg.state.nv.us/App/NELIS/REL/81st2021/Bill/7216/Overview
- Senate Bill 390 Overview, 2021. Available at: https://www.leg.state.nv.us/App/NELIS/REL/81st2021/Bill/8095/Overview
- Starcevich, K., Zhang, F., Clements-Nolle, K., Zhang, F., & Yang, W. University of Nevada, Reno. 2018 and 2020 Nevada Behavioral Risk Factor Surveillance System (BRFSS): Adverse Childhood Experiences (ACEs) Special Report.

- State of Nevada Department of Health and Human Services. "Advisory Committee for a Resilient Nevada (ACRN)." Available at: https://dhhs.nv.gov/Programs/Grants/Advisory Committees/ACRN/Home/
- State of Nevada Department of Health and Human Services. *Nevada's Crisis Care Response System: 2020 Statewide Assets and Gaps Analysis*, 2020.
- State of Nevada Department of Health and Human Services. Nevada State Unintentional Drug Overdose Reporting System: Report of Deaths 2019 to 2020 — Statewide. Available at: https://nvopioidresponse.org/wp-content/uploads/2019/05/sudors report 2019 2020.pdf
- State of Nevada Department of Health and Human Services Opioid Dashboard. Available at: https://app.powerbigov.us/view?r=eyJrljoiODQ2MjJjMjktOWE5NC00MthmLTlkMmEtYzZjMDU0YWU3MmUyliwidCl6ImU0YTM0MGU2LWI4OWUtNGU2OC04ZWFhLTE1NDRkMjcwMzk4MCJ9
- State of Nevada Department of Health and Human Services. *Overdose to Action Year 2 Annual Progress Report*, 2021.
- State of Nevada Department of Health and Human Services. *Perinatal Health Initiative & SUPPORT Act*, 2020.
- State of Nevada Department of Health and Human Services Prescription Drug Monitoring Program Dashboard, data for 2021. Available at: https://modi-dark.talusanalytics.com/resource/nevada-prescription-drug-monitoring-dashboard/
- State of Nevada Department of Health and Human Services. Section 1115
 Demonstration Waiver: Nevada's Treatment of Opioid Use Disorders (OUDs) and
 Substance Use Disorders (SUDs) Transformation Project, September 2021. Available at:
 https://dhcfp.nv.gov/uploadedFiles/dhcfpnvgov/content/Public/AdminSupport/MeetingArchive/PublicHearings/2021/SPA PH 10 26 21 NV 1115 Waiver.pdf
- State of Nevada Department of Health and Human Services. Suspected Nevada Drug Overdose Surveillance Monthly Report, January 2022: Statewide Report, 2022.
- State of Nevada Department of Health and Human Services, Coordination Task Force. 2022 Operational and Planning Framework, 2022.
- State of Nevada Department of Health and Human Services, Division of Public and Behavioral Health. Nevada 2020 HIV Fast Facts. 2020.
- State of Nevada Department of Health and Human Services, Division of Public and Behavioral Health. *Nevada Substance Abuse Prevention and Treatment Agency Capacity Assessment Report: Nevada*, 2019.
- State of Nevada Department of Health and Human Services, Division of Public and Behavioral Health. "Statewide Epidemiology Organization (SEOW) Workgroup DRAFT MEETING MINUTES Thursday, September 16, 2021," 2021.
- State of Nevada Department of Health and Human Services, Office of Analytics, *Nevada Vulnerability Assessment: Risk of Opioid Overdose and HIV*, January 2020.

- State of Nevada Department of Health and Human Services, Nevada Overdose to Action and Nevada Public Health Training Center. *Nevada Hospital Overdose Surveillance Quarterly Report, Quarter 2 (April 2021 to June 2021)*.
- State of Nevada Department of Health and Human Services, Nevada Overdose to Action and Nevada Public Health Training Center. Nevada State Unintentional Drug Overdose Reporting System Polysubstance Trend Report, 2018–2019 Statewide.
- State of Nevada Department of Health and Human Services, Nevada Overdose to Action and Nevada Public Health Training Center. Nevada State Unintentional Drug Overdose Reporting System: Report of 2020 Deaths — Northern Nevada, 2021.
- State of Nevada Department of Health and Human Services, Nevada Overdose to Action, Lawson Institute. Suspected Nevada Drug Overdose Surveillance Monthly Report, October 2021: Statewide Report, 2021.
- State of Nevada Department of Health and Human Services, Nevada State Opioid Response, University of Nevada Center for the Application of Substance Abuse Technologies. Nevada State Opioid Response Grant Annual Progress Report, 2021.
- State of Nevada Department of Health and Human Services, Office of Analytics. Bureau of Behavioral Health Wellness and Prevention 2020 Epidemiologic Profile, January 2021. Available at: <a href="https://dhhs.nv.gov/uploadedFiles/dhhsnvgov/content/Programs/Office_of_Analytics/Bureau%20of%20Behavioral%20Health%20Wellness%20and%20Prevention,%20Epidemiologic%20Profile%20for%20Nevada,%202020.pdf
- State of Nevada Department of Health and Human Services, Office of Analytics. Nevada Prescription Drug Monitoring Program Nevada 2017–2022. Available at: https://app.powerbigov.us/view?r=eyJrljoiYjgyYzkyMzctNDg0OS00ZGY1LWJiMWYtM2E0NdlkZj10MmEyliwidCl6ImU0YTM0MGU2LWI4OWUtNGU2OC04ZWFhLTE1NDRkMjcwMzk4MCJ9
- State of Nevada Department of Health and Human Services, Office of Analytics. Special Surveillance Report Veteran Suicide, November 2021. Available at:
 https://dhhs.nv.gov/uploadedFiles/dhhsnvgov/content/Programs/Office_of_Analytics/Veteran%20Suicide%20Report%20November%202021.pdf
- State of Nevada Department of Health and Human Services, Office of Analytics. Youth Suicide: Behaviors and Circumstances, Nevada, 2020, February 2022. Available at: https://dhhs.nv.gov/uploadedFiles/dhhsnvgov/content/Programs/Office of Analytics/Youth%20Suicide%20Behaviors%20and%20Circumstances%20Nevada%202020.pdf
- State of Nevada Department of Health and Human Services, Office of Analytics, Division of Health Care Financing and Policy. Nevada Substance Use Disorder Data Book October 2019–March 2021, 2021.
- State of Nevada Department of Health and Human Services, Office of Analytics,
 Methamphetamine and Stimulant Dashboard, data dated November 24, 2011. Available
 at: https://app.powerbigov.us/view?r=eyJrljoiY2U2YzNINmltZDI2OS00YTJILTk2YmQtNzY1Nzk0MDFkZWMzliwidCl6ImU0YTM0MGU2LWI4OWUtNGU2OC04ZWFhLTE1NDRkMjcwMzk4MCJ9

- State of Nevada Department of Health and Human Services, Office of Analytics, Nevada Overdose to Action. Hospital-based Overdose Data, 2021.
- State of Nevada Department of Health and Human Services, Office of Analytics, Nevada Prescription Drug Monitoring Program Nevada 2017–2022. Accessed February 2022. Available at: https://app.powerbigov.us/view?r=eyJrljoiYjgyYzkyMzctNDg0OS00ZGY1LWJiMWYtM2E
 - https://app.powerbigov.us/view?r=eyJrljoiYjgyYzkyMzctNDg0OS00ZGY1LWJiMWYtM2E 0NdlkZjl0MmEyliwidCl6ImU0YTM0MGU2LWI4OWUtNGU2OC04ZWFhLTE1NDRkMjcw Mzk4MCJ9
- State of Nevada Department of Health and Human Services, Office of Minority Health and Equity. Choice Point Thinking: A Guide to Applying Nevada's Health Equity Lens.
 2022. Available at: https://dhhs.nv.gov/uploadedFiles/dhhsnvgov/content/Programs/Grants/Advisory Committees/ACRN/NOMHE's.HealthEquityLens%203_12April2022.pdf
- State of Nevada Division of Health Care Financing and Policy. Nevada's Sustainability
 Plan to Support Expansion of SUD and OUD Treatment and Recovery Provider Capacity,
 2021.
- State of Nevada Division of Health Care Financing and Policy. Substance Use Disorder & Opioid Use Disorder in Nevada: Policy Analysis and Infrastructure Assessment Report, 2020.
- State of Nevada Division of Public and Behavioral Health. Naloxone for Opioid Safety: A
 Nevada Provider's Guide to Prescribing Naloxone to Patients Who Use Opioids, 2018.
 Available at: https://dpbh.nv.gov/uploadedFiles/dpbhnvgov/content/Resources/opioids/naloxone_toolkit_color.pdf
- Stein, M. D., Conti, M. T., Kenney, S., Anderson, B. J., Flori, J. N.,
 Risi, M.M., & Bailey, G. L. "Adverse childhood experience effects on opioid use initiation,
 injection drug use, and overdose among persons with opioid use disorder," *Drug and*Alcohol Dependence, Volume 179 (2017), pp. 325–329.
- Strickland, J.C., Havens, J.R., & Stoops, W.W. "A Nationally Representative Analysis of 'Twin Epidemics': Rising rates of methamphetamine use among persons who use opioids," *Drug and Alcohol Dependence*, Volume 1, Issue 204 (2019).
- Substance Abuse and Mental Health Agency. "National Guidelines for Behavioral Health Crisis Care: Best Practice Toolkit," 2020.
- Substance Abuse and Mental Health Services Administration. 2019–2020 National Survey on Drug Use and Health: Model-Based Prevalence Estimates (50 States and the District of Columbia), 2021. Available at: https://www.samhsa.gov/data/report/2019-2020-nsduh-state-prevalence-estimates
- Substance Abuse and Mental Health Services Administration. 2019 National Survey on Drug Use and Health: Lesbian, Gay, & Bisexual (LGB) Adults, 2020. Available at: https://www.samhsa.gov/data/report/2019-nsduh-lesbian-gay-bisexual-lgb-adults
- Substance Abuse and Mental Health Services Administration. A Guide to SAMHSA's Strategic Prevention Framework, 2019. Available at: https://www.samhsa.gov/sites/default/files/20190620-samhsa-strategic-prevention-framework-guide.pdf

- Substance Abuse and Mental Health Services Administration. "Evidence-Based Practices Resource Center." Available at: https://www.samhsa.gov/resource-search/ebp
- Substance Abuse and Mental Health Services Administration. Key Substance Use and Mental Health Indicators in the United States: Results from the 2020 National Survey on Drug Use and Health, 2021.
- Substance Abuse and Mental Health Agency. *National Guidelines for Behavioral Health Crisis Care: Best Practice Toolkit*, 2020.
- Substance Abuse and Mental Health Services Administration. National Survey on Drug Use and Health: Model-Based Prevalence Estimates (50 States and the District of Columbia), 2021.
- Substance Abuse and Mental Health Services Administration. "Opioid Overdose Prevention Toolkit," accessed February 2022. Available at: https://www.samhsa.gov/resource/ebp/opioid-overdose-prevention-toolkit
- Substance Abuse and Mental Health Services Administration. Recovery-Oriented Systems of Care Resource Guide, 2010. Available at: https://www.samhsa.gov/sites/default/files/rosc_resource_guide_book.pdf
- Substance Abuse and Mental Health Services Administration. Treatment Improvement Protocol (TIP) 42: Substance Use Disorder Treatment for People with Co-Occurring Disorders, 2020.
- Substance Abuse and Mental Health Services Administration, Center for the Application of Prevention Technologies. "Primary, Secondary and Tertiary Prevention Strategies & Interventions for Preventing NMUPD and Opioid Overdose across the IOM Continuum of Care," (n.d.). Available at: https://cadcaworkstation.org/public/DEA360/Shared%20Resources/Root%20Causes%20and%20other%20research/Crosswalk%20PST_USI_models%20with%20NMUPD_PDO_%20examples_9_27_2016_revised.pdf
- Tsai, A. C., Kiang, M. V., Barnett, M. L., Beletsky, L., Keyes, K. M., McGinty, E. E., Smith, L. R., Strathdee, S. A., Wakeman, S. E., & Venkataramani, A. S. "Stigma as a fundamental hindrance to the United States opioid overdose crisis response," *PloS Medicine*, Volume 16 Issue 11 (2019), e1002969.
- University of Nevada, Las Vegas, Nevada Institute of Children's Research and Policy.
 Comprehensive community substance abuse prevention plan, 2019.
- University of Nevada Public Health Training Center. Overdose Data to Action: Formative research to investigate barriers and facilitators to accessing services among current and former opioid users in Nevada: Report of Key Findings and Recommendations, April 2021.
- University of Nevada, Reno School of Medicine, Nevada Rural and Frontier Health Data Book, 2021.
- University of Nevada, Reno School of Public Health. Forensic Toxicology & Nevada's Overdose Surveillance System: Needs Assessment & Recommendations, 2020.

- University of Washington School of Social Work. "SDRG looks at ways to prevent opioid dependence among incarcerated youth, (2021, May 17). Available at:
 https://socialwork.uw.edu/news/sdrg-looks-ways-prevent-opioid-dependence-among-incarcerated-youth#:~:text=Nationally%2C%20nearly%2020%25%20of%20adolescents%20and%20young%20adults,which%20is%20a%20strong%20predictor%20of%20subsequent%20re-incarcerations.
- US Department of Health and Human Services, Office of the Surgeon General. Facing Addiction in America: The Surgeon General's Report on Alcohol, Drugs, and Health, 2016. Available at: https://addiction.surgeongeneral.gov/sites/default/files/surgeon-generals-report.pdf
- US Department of Labor, "Risk Factors for Opioid Misuse, Addiction, and Overdose."
 Available at: https://www.dol.gov/agencies/owcp/opioids/riskfactors
- Welty, L., Harrison, M., Abram, K., et. Al. "Health Disparities in Drug and Alcohol-Use Disorders: A 12-year Longitudinal Study of Youths After Detention," *American Journal of Public Health*, Volume 16 (2016), pp. 872–880.
- Wilson, N., Mbabazi, K., Puja, S., "Drug and Opioid-Involved Overdose Deaths United States, 2017–2018," MMWR Morb Mortal Wkly Rep, Volume 69 (2020), pp. 290–297.
 Available at: https://www.cdc.gov/mmwr/volumes/69/wr/mm6911a4.htm
- Zhu, Y., Mooney, L.J., Yoo, C., Evans, E.A., Kelleghan, A., Saxon, A.J.,
 Curtis, M.E., & Hser, Y. "Psychiatric comorbidity and treatment outcomes in patients with
 opioid use disorder: Results from a multisite trial of buprenorphine-naloxone and
 methadone," *Drug Alcohol Dependence*, Volume 228 (2021).

Appendix C

Prior Work Toward Johns Hopkins Best Practice Recommendations

The State has been working to develop interventions that align with key areas of the Johns Hopkins Best Practices. In 2019, the Nevada Public Training Center, in partnership with Nevada OD2A, released a summary that included the current efforts being made in Nevada that coincide with the John's Hopkins Bloomberg School of Public Health Recommendations.

In 2017, the John's Hopkins Bloomberg School of Public Health published the report *The Opioid Epidemic, From Evidence to Impact.*²⁷² This report provides **specific, proven recommendations**, as well as resources to combat the opioid epidemic in the most effective way. The report includes 10 key recommendation areas that should serve as the foundation for an entity working to battle the opioid epidemic to ensure intervention design and implementation remain evidence-informed.

The 10 key recommendation areas are:

- 1. Optimizing the PDMP
- 2. Standardizing clinical guidelines
- 3. Engaging pharmacy benefit managers (PBMs) and pharmacies
- 4. Implementing innovative engineering strategies
- 5. Engaging patients and general public
- 6. Improving surveillance
- 7. Treating OUDs
- 8. Improving naloxone access and use
- 9. Expanding harm reduction
- 10. Combating stigma

The following table is a summary of Nevada's current efforts and alignment with the Johns Hopkins Recommendations.

²⁷² Alexander GC, Frattaroli S, Gielen AC, eds. "The Opioid Epidemic: From Evidence to Impact," *Johns Hopkins Bloomberg School of Public Health, Baltimore, Maryland.* (2017). Available at: https://www.jhsph.edu/events/2017/americas-opioid-epidemic/report/2017-JohnsHopkins-Opioid-digital.pdf

Table C1.1. 2019 Nevada Public Health Training Center, Johns Hopkins Bloomberg School of Public Health Recommendations, Current Efforts in Nevada — Summary

Recommendation		Current Efforts		
O	Optimizing the PDMP			
•	Mandate prescriber PDMP registration and use.	 Prescription monitoring programs have been in use in Nevada since 1995. SB 459 (2015) was passed to require prescribers to review a patient utilization report from the PDMP for new patients or new prescriptions that are for more than seven days. AB 474 revised Nevada statues to require prescribers to register for the PDMP when they receive or renew their controlled substance prescribing license. 		
•	Proactively use PDMP data for education and enforcement.	 PDMPs can generate reports (e.g., doctor shopper reports, top Rx count prescriber, top pill count prescriber, and top prescriber by drug) to monitor prescribing and report abnormal findings. Letters are generated quarterly and sent licensing boards. Disciplinary action for inappropriate prescribing includes participating in continuing education. 		
•	Authorize third-party payers to access PDMP data with a plan for appropriate use and proper protections.	 While the Nevada Board of Pharmacy shares data with the State Medicaid program, the Board is not able to share PDMP data with health plans or the PBMs. 		
•	Empower law enforcement and licensing boards for health professions to investigate high-risk prescribers and dispensers.	 AB 239 (2019) allowed licensing boards to discipline health providers who violate AB 474. 		
•	Work with industry and state lawmakers to require improved integration of PDMPs into Electronic Health Records systems.	 Nevada's NV-OD2A program partnered with the Board of Pharmacy to provide optional integration of the PDMP and Electronic Health Records to hospitals. 		
•	Engage state health leadership to establish or enhance PDMP access across state lines.	 The state PDMP has interstate partnerships to share data with 34 states, as well as 80% of the State's boarding PDMPs. However due to California's data controls, the Nevada PDMP is not able to obtain data from that neighboring state. 		

Re	commendation	Cu	rrent Efforts	
Sta	Standardizing Clinical Guidelines			
•	Work with state medical boards and other stakeholders to enact policies reflecting the CDC's Guideline for Prescribing Opioids for Chronic Pain.	•	AB 474/AB 239 (2017) were passed to ensure patients have the opportunity to discuss treatment options with their providers. Also mandates prescribers follow steps to reduce the risk associated with certain medications and provide alternative options. ²⁷³	
•	Mandate electronic prescribing of opioids.	•	AB 310 (2019) mandated electronic prescribing for all controlled substances prescriptions by January 1, 2021. ²⁷⁴	
•	Standardize metrics for opioid prescriptions.	•	AB 474 required the tracking of prescriptions of more than 30 days through a provider-patient agreement updated yearly to include the goals of treatment, consent to testing for monitoring drug use, requirement to take controlled substances as prescribed, prohibition of sharing medications, requirements for notification of the provider with certain information, authorization for the provider to conduct random counts of the controlled substance, and reasons the provider may change treatment.	
•	Improve formulary coverage and reimbursement for non-pharmacologic treatments, as well as multidisciplinary and comprehensive pain management models.	•	Requires one of Nevada's MCOs to cover psychotherapy, exercises/movement, and manual services for non-pharmacological pain management.	
En	gaging PBMs and Pharmacies			
•	Inform and support evaluation research of PBM and pharmacy interventions to address the opioid epidemic.	•	While PBMs are currently required to submit transparency reports related to drug rebates for drugs determined to be essential to treating asthma and diabetes, no such requirements exist for opioids.	
•	Continue the development and enhancement of evidence-based criteria to identify individuals at elevated risk for OUDs	•	In 2018, Opioid Stewardship and Safety: A Nevada Provider's Guide was distributed to providers to provide information regarding risk factors of opioid overdose, informed consent, prescription medication agreements, starting and tapering opioid therapy, and existing tools for assessing risk of opioid abuse. The	

²⁷³ Assembly Bill 474/Assembly Bill 239 (2017). Available at: https://www.nvopioidresponse.org/wp-content/uploads/2019/04/opioid-compendium-of-resources.pdf

²⁷⁴ Assembly Bill 310 (2019). Available at: https://nvdoctors.org/wp-content/uploads/AB310-Legislative-Report-.pdf

Recommendation		Current Efforts	
	or overdose and offer additional assistance and care to these patients.	guide also included a Reference Guide for Reproductive Health Complicated by Substance Use and a Reference Guide for Labor and Delivery Complicated by Substance Use.	
•	Improve management and oversight of individuals who are prescribed opioids for chronic non-cancer pain.	 In Nevada, health care providers are not licensed by specialty or sub-specialty; therefore, all controlled substance prescriptions are subject to Prescribe 365 regulations and monitored through the PDMP regardless of specialty. 	
•	Support restricted recipient (lock-in) programs among select high-risk patient populations.	 Lock-in programs are operated under the Nevada MCOs to help avoid potentially harmful overutilization of prescription drugs and to help promote continuity of care. 	ly
•	Improve monitoring of pharmacies, prescribers, and beneficiaries.	 PDMP identifies prescribers with concerning prescribing practices and sends letters each quarter to the prescribers licensing boards and pharmacies alerting the concerns. 	

Implementing Innovative Engineering Strategies

Recommendations in this section are for the Food and Drug Administration (FDA) and the Pharmaceutical Industry; therefore, they are not applicable to this report.

Engaging Patients and the General Public

- Convene a stakeholder meeting with broad representation to create guidance that will help communities undertake comprehensive approaches that address the supply of, and demand for, prescription opioids in their locales; implement and evaluate demonstration projects that model these approaches.
- Multiple stakeholders are meeting at the state and local levels, including the Southern Nevada Opioid Accountability Coalition, Washoe County Sheriff's Substance Abuse Taskforce, NV-OD2A, Regional Behavioral Health Policy Boards, SAPTA Advisory Boards, Nevada Opioid Treatment Association, Multidisciplinary Prevention Advisory Council, and the Substance Use Response Group.
- Convene an inter-agency task force to ensure that current and future national public education campaigns about prescription opioids are informed by the available
- The CDC Prevention for States funds supported the Rx Awareness campaign *Wake Up Nevada* and the SNHD NV-OD2A project works in collaboration with the PACT Coalition on *Back to Life*.

Recommendation		Current Efforts	
evidence, and the shared.	at best practices are		
	d consistent guidance on prescription opioids.	 The Office of Suicide Prevention has supported safe storage efforts, but currently there has not been a concerted effort to push out safe storage methods as a harm reduction effort to reduce overdoses. 	
	d consistent guidance on prescription opioids and k programs.	 Grants have supported take-back programs in Nevada, while coalitions continue DEA take-backs twice a year with separate funding. Coalitions also provide training on safe disposal of medications to parents, school officials, health nurses, senior citizens, funeral homes, and hospice programs through partnerships with the Rx Abuse Leadership Initiative retail chain pharmacies. SOR funds are also used to purchase prescription medication drop boxes for tribal organizations. 	
Improving Surveilla	ance		
Note: Detailed information regarding opportunities to improve data collection and reporting standardization, availability, and robustness are included at Section 4 of this report regarding Opioid Impact. Information excerpted below from the Nevada Public Health Training Center, John's Hopkins Bloomberg School of Public Health Recommendations, Current Efforts in Nevada — Summary. NV-OD2A does not include the same level of detail.			
	ance of opioid misuse and cluding information about	 Currently the NV-OD2A program and the Office of the Attorney General are working to increase the frequency of overdose data shared with stakeholders. However, at this time there are no public health efforts seeking to collect source data. The NV-OD2A program is working to obtain the seizure data from HIDTA and increase system capacity for surveillance sample testing. 	
•	est in real-time surveillance fatal opioid overdose	 The NV-OD2A is working to create a centralized analysis and reporting hub for overdose data. Currently, NV-OD2A is using ODMAP ImageTrend, Monthly Vital Records, Center for Health Information Analysis at University of Nevada, Las Vegas, and Syndromic Surveillance. Additionally, the program is working with the State Coroner/Medical Examiners to develop reporting for suspected overdoses. SNHD is also participating and purchased software to house a repository of data for EMS and hospitals. 	

Recommendation	Current Efforts		
 Use federal funding for interventions to address OUDs to incentivize inclusion of outcome data in those funded programs. 	 Outcome data must be reported to SAMHSA by organizations supported by SOR and SOR II funds. Outcome data includes abstinence, criminal justice involvement, employment/education, health/behavioral/social consequences, social connectedness, and stability in housing. 		
 Support the linkage of public health, health care, and criminal justice data related to the opioid epidemic. 	 Formal data sharing is limited with public health programs and primarily limited to the Office of Analytics. NV-OD2A is working to review data sharing between public safety and public health entities regarding how local jails collect/save/share data related to SUD. 		
Treating OUDs			
Some recommendations were at the federal leve	I; therefore, they are not included in this report.		
 Require all state-licensed addiction treatment programs that admit patients with OUDs to permit access to buprenorphine or methadone. 	 In 2017, the Division Criteria for the Certification of Programs through SAPTA per NAC 458 stated that certified treatment programs, private, public, or funded cannot deny treatment services to clients that are on stable medication maintenance for the treatment of an OUD including FDA-approved medications. 		
Require all FQHCs to offer buprenorphine.	 SOR grants currently fund the Nevada Primary Care Association to expand MAT within FQHCs that are interested. All CCBHCs are required to provide FDA-approved MAT. 		
 Develop and disseminate a public education campaign about the role of treatment in addressing opioid addiction. 	 There have been information and educational campaigns developed and deployed in Nevada over the last 10 years. 		
 Educate prescribers and pharmacists how to prevent, identify, and treat opioid addiction. 	 SOR/STR has held provider education/academic detailing, as well as health care provider training. Project ECHO offered biweekly clinics on MAT. The University of Nevada School of Medicine Continuing Medical Education designed and recorded online trainings. SBIRT began an STR initiative that provides key resources to assist organizations to promote, prepare, adopt, and implement SBIRT in 2018. 		
 Establish access to opioid agonist treatment with buprenorphine and methadone maintenance in jails and prisons. 	• Few jails currently participate in a naloxone program. Only two prisons provide access to MAT through outside agencies. Only one county jail provides induction and maintenance in MAT.		

Re	ecommendation	Cu	rrent Efforts	
•	Incentivize initiation of buprenorphine in the ED and during hospital stays.	•	Currently, SOR-funded staff is working to discuss induction programs about implementation with the director of Nevada's induction program.	
lm	proving Naloxone Access and Use			
Sc	ome recommendations were at the federal level	: the	erefore, they not included in this report.	
•	Work with insurers and other third-party payers to ensure coverage of naloxone products.	•	Naloxone is currently available without a prescription and community-based organizations can distribute naloxone for free. Nevada Medicaid FFS and MCOs cover most FDA-approved medications.	
•	Work with community-based overdose education and naloxone distribution programs to identify stable funding sources to ensure program sustainability.	•	Currently, all naloxone is purchased through federal grants. Sustainable community-based organization distribution has been established.	
•	Engage with the scientific community to assess the research needs related to naloxone distribution evaluations and identify high priority future directions for naloxone-related research.	•	Some naloxone distribution programs have been evaluated by researchers at the University of Nevada, School of Community Health Sciences.	
•	Engage with the health care professional community to advance consensus guidelines on the co-prescription of naloxone.	•	In 2018, the Naloxone for Opioid Safety: <i>A Providers Guide to Prescribing Naloxone</i> was developed and includes discussions on naloxone prescribing that were integrated into trainings on AB 474 in 2017 and 2018.	
•	Assess the effects of state laws expanding naloxone access to the public.	•	Data for naloxone distribution has been collected through SOR/STR-funded programs to understand the Good Samaritan law and to whom naloxone is being distributed.	
Ex	Expanding Harm Reduction Strategies			
•	Establish and evaluate supervised consumption spaces.	•	A bill was brought forward during the 2021 legislative session regarding safe injection but did not move out of the first house committee.	
•	Work with state and local stakeholders to establish and support needle and SSPs.	•	In 2013, SSPs were enacted, two of which serve Nevada's urban centers through mobile and storefront exchange, Trac B and Change Point. SNHD supports Trac B on efforts including vending expansion and technical assistance for other	

Recommendation	Current Efforts		
	jurisdictions to implement public health vending, collaboration on outreach, rural expansion of harm reduction initiatives, linkage to care and peer support services, and alliance work, but does not fund the purchase of syringes.		
• Evaluate and disseminate the use of test kits for fentanyl-laced opioids.	Trac B supports fentanyl test strip distribution and identified policy issues that are being addressed, so Nevada can expand future fentanyl test strip work.		
Combating Stigma			
 Update employer human resources and benefits language to avoid stigmatizing language and include evidence about the effectiveness of treatment for OUDs. 	 In 2018, the Recovery Friendly Workplace Initiative began to promote individual wellness by creating work environments that support mental and physical well- being of employees, prevent substance misuse, and support recovery from addition. 		
 Avoid stigmatizing language and include information about the effectiveness of treatment and the structural barriers that exist to treatment when communicating with the public about OUDs. 	 SOR program supported a campaign to reduce stigma by increasing awareness about addiction being a disease. NV-OD2A also partnered with Nevada Broadcasters Association to launch an anti-stigma campaign. 		
 Educate health care providers about the benefits associated with destigmatizing language. 	 Three guides for health care providers discussing de-stigmatization language were created, and SNHD provides Harm Reduction 101 and Drug Related Stigma training to public health workforce and other related organizations 		

Stakeholder Priorities for Johns Hopkins Recommendations

In July 2021, Nevada OD2A hosted a meeting discussing the priorities for action. Information was gathered from over 50 stakeholders representing regions, community coalitions, juvenile services, hospitals, law enforcement, service providers, medical examiners, analytics, human services, public health, Office of the Attorney General, tribes, coroner's office, pharmacies, and others to determine the highest priority areas needing to be addressed within the state based on 9 of the 10 Johns Hopkins Best Practices recommendation areas.²⁷⁵

Survey results from the 50 participating stakeholders were as follows:

Priority sections:

- When asked what the **primary** priority section of the best practice recommendations
 Johns Hopkins Opioid Report for the State to focus efforts on should be, the top three
 results included Treating OUDs (20%), Expanding Harm Reduction (20%), and
 Engaging Patients and General Public (16%).
- When asked what the **secondary** priority section of the Johns Hopkins Opioid Report for the State to focus efforts on should be, the top three results included Treating OUDs (27%), Expanding Harm Reduction (22%), and Combating Stigma (13%).

Priority Strategies:

- When asked what primary priority strategy the State should pursue, the top four results included: Expansion of Harm Reduction Strategies Specifically Syringe, Naloxone, and Fentanyl Test Strip Distribution (32%), Increasing Treatment Capacity, Expansion of Recovery Programs, Address Social Determinants of Health, and Expanded Primary Prevention and Youth Education (13%).
- When asked what **secondary** priority strategy the State should pursue, the top four results included: Expansion of Harm Reduction Strategies Specifically Syringe, Naloxone, and Fentanyl Test Strip Distribution (24%), Increasing Treatment Capacity, Address Social Determinants of Health, and Expanded Primary Prevention (15%).

When results are combined, the top priorities based on the Johns Hopkins Best Practices include Treating OUDs, Expanding Harm Reduction, Engaging Patients and General Public, and Combating Stigma. The top strategies based on the Johns Hopkins Best Practices include Expansion of Harm Reduction Strategies — Specifically Syringe, Naloxone, and Fentanyl Test Strip Distribution, Increasing Treatment Capacity, Expansion of Recovery Programs, Address Social Determinants of Health, and Expanded Primary Prevention and Youth Education.

The next section of this report includes recommendations that fall within these identified priority sections, include the priority strategies identified by the stakeholders, and are in alignment with Johns Hopkins Best Practices.

²⁷⁵ List of survey options was limited to State effort areas. The Best Practice area of "Implementing Innovative Engineering Strategies" was not included as a survey choice, due to its focus on efforts at the federal level.

Appendix D

Additional Data

ACEs Data

2019 Nevada Middle School YRBS ACEs Special Report²⁷⁶

A random sample of 5,341 youth from 113 schools completed the survey.

	Response	Total	Percentage
Ever physically forced to have sex	Yes	254	4.6%
	No	4,965	95.4%
Ever been hit, beaten, kicked, or physically hurt in	Yes	738	13.1%
any way by an adult	No	4,517	86.9%
Sometimes, mostly, or always have been sworn at,	Yes	1,749	34.3%
insulted by, or put down by an adult	No	3,438	65.7%
Ever seen adults in their home slap, hit, kick, punch,	Yes	886	16.2%
or beat each other up	No	4,356	83.8%
Ever lived with someone who was depressed,	Yes	1,269	22.2%
mentally ill, or suicidal	No	3,915	77.8%
Ever lived with someone who was a problem drinker,	Yes	1,298	23.2%
alcoholic, or abused street or prescription drugs	No	3,984	76.8%
ACE Score	0	2,345	44.4%
	1	1,258	24.8%
	2	813	15.9%
	3+	889	15.0%
Total		5,341	100%

²⁷⁶ Starcevich, K., Zhang, F., Clements-Nolle, K., Zhang, F., & Yang, W. University of Nevada, Reno. 2018 and 2020 Nevada Behavioral Risk Factor Surveillance System (BRFSS): Adverse Childhood Experiences (ACEs) Special Report.

2019 Nevada Middle School YRBS ACEs Special Report

	Response	Total	Percentage
Ever physically forced to have sex	Yes	363	6.2%
	No	4488	93.8%
Ever been hit, beaten, kicked, or physically hurt	Yes	941	18.7%
in any way by an adult	No	3930	81.3%
Sometimes, mostly, or always have been sworn	Yes	1677	34.5%
at, insulted by, or put down by an adult	No	3243	65.5%
Ever seen adults in their home slap, hit, kick,	Yes	892	18.2%
punch, or beat each other up	No	3988	81.8%
Ever lived with someone who was depressed,	Yes	1502	30.5%
mentally ill, or suicidal	No	3200	69.5%
Ever lived with someone who was a problem	Yes	1636	33.3%
drinker, alcoholic, or abused street or prescription drugs	No	3058	66.7%
ACE Score	0	1765	35.9%
	1	1233	26.1%
	2	858	17.2%
	3+	1083	20.8%
Total		4,939	100%

2018 and 2020 Nevada BRFSS ACEs Special Report

ACE Category	Question	Response	Total	Percentage
Physical Abuse	Did a parent or adult in your home beat,	Yes	1,084	23.8%
	kick, or physically hurt you in ever hit, anyway?	No	3,375	76.2%
Emotional Abuse	Did a parent or adult in your home ever sweat at you, insult you, or put you down?	Yes	1,447	31.2%
		No	2,990	68.8%
Sexual Abuse	Did anyone at least 5 years older than you or an adult, ever touch you sexually?	Yes	625	12.6%
		No	3804	87.4%
	Did anyone at least 5 years older than	Yes	475	10.4%
	you or an adult, try to make you touch him or her sexually?	No	3953	89.6%
	Did anyone at least 5 years older than	Yes	254	5.6%
	you or an adult, force you to have sex?	No	4179	94.4%
Household Mental	Did you live with anyone who was depressed, mentally ill, or suicidal?	Yes	860	17.9%
Illness		No	3593	82.1%
Household Substance Use	Did you live with anyone who was a problem drinker or alcoholic?	Yes	1331	27.3%
oubstance ose		No	3157	72.7%
	Did you live with anyone who used illegal street drugs or who abused prescription medications?	Yes	642	14.4%
		No	3842	85.6%
Household Domestic Violence	Did your parents or adults in your home ever slap, hit, kick, punch, or beat each other up?	Yes	901	21.4%
		No	3,520	78.6%
Incarcerated Household Member	Did you live with anyone who served time or was sentenced to service time in a prison, jail, or other correctional facility?	Yes	415	10.3%
		No	4,080	89.7%
Parental Separation or Divorce	Were your parents separated or divorced?	Yes	1,505	34.8%
	divorced?	No	2,976	65.2%
ACE Score		0	1,496	34.0%
		1–2	1,629	36.1%
		3+	1,393	29.9%

Appendix E

Approved Uses for Opioid Remediation

The following opioid abatement and remediation lists were taken from the <u>National Opioid</u> Abatement Trust (NOAT) Documents:

- NOAT Schedule B Approved Uses
- NOAT II Schedule B Approved Uses
- Distributors Schedule E Remediation Uses
- NOAT Schedule A Core Strategies
- NOAT II Schedule A Core Strategies

All settlement and bankruptcy recoveries in the Fund for a Resilient Nevada must be used for one or more of the following approved opioid abatement purposes:

- Naloxone (or opioid antagonist) or other FDA-approved drug to reverse opioid overdoses:
 - Expand training for first responders, schools, community support groups, and families.
 - Increase distribution to individuals who are uninsured or whose insurance does not cover the needed service.
- Medication-Assisted Treatment (MAT) distribution and other opioid-related treatment:
 - Increase distribution of MAT to individuals who are uninsured or whose insurance does not cover the needed service.
 - Provide education to school-based and youth-focused programs that discourage or prevent misuse.
 - Provide MAT education and awareness training to healthcare providers, EMTs, law enforcement, and other first responders.
 - Provide treatment and recovery support services, such as residential and inpatient treatment, intensive outpatient treatment, outpatient therapy or counseling, and recovery housing, that allow or integrate medication and with other support services.
- Pregnant and postpartum women:
 - Expand Screening, Brief Intervention, and Referral to Treatment (SBIRT) services to non-Medicaid eligible or uninsured pregnant women.
 - Expand comprehensive evidence-based treatment and recovery services, including MAT, for women with co-occurring opioid use disorder (OUD) and other substance use

- disorder (SUD)/mental health disorders for uninsured individuals for up to 12 months postpartum.
- Provide comprehensive wraparound services to individuals with OUD, including housing, transportation, job placement/training, and childcare.
- Expanding treatment for Neonatal Abstinence Syndrome (NAS):
 - Expand comprehensive evidence-based and recovery support for NAS babies.
 - Expand services for better continuum of care with infant-need dyad.
 - Expand long-term treatment and services for medical monitoring of NAS babies and their families.
- Expansion of warm handoff programs and recovery services:
 - Expand services, such as navigators and on-call teams, to begin MAT in hospital emergency department.
 - Expand warm handoff services to transition to recovery services.
 - Broaden scope of recovery services to include co-occurring SUD or mental health conditions.
 - Provide comprehensive wraparound services to individuals in recovery, including housing, transportation, job placement/training, and childcare.
 - Hire additional social workers or other behavioral health workers to facilitate expansions above.
- Treatment for incarcerated population:
 - Provide evidence-based treatment and recovery support, including MAT for persons with OUD and co-occurring SUD/mental health disorders within and transitioning out of the criminal justice system.
 - Increase funding for jails to provide treatment to inmates with OUD.
- Prevention programs:
 - Funding for media campaigns to prevent opioid use (similar to the FDA's "Real Cost" campaign to prevent youth from misusing tobacco).
 - Funding for evidence-based prevention programs in schools.
 - Funding for medical provider education and outreach regarding best prescribing practices for opioids, consistent with the 2016 CDC guidelines, including providers at hospitals (academic detailing).
 - Funding for community drug disposal programs.
 - Funding and training for first responders to participate in pre-arrest diversion programs, post-overdose response teams, or similar strategies that connect at-risk individuals to behavioral health services and supports.

- Expanding syringe service programs:
 - Provide comprehensive syringe services programs with more wrap-around services, including linkage to OUD treatment, access to sterile syringes, and linkage to care and treatment of infectious diseases.

Mapping of Opioid Funds in the State

To make better investments in the communities, the Director's Office is currently completing a project and fund analysis review to identify how key funding streams are invested. Project mapping and planning assists with bringing information together across agencies and departments to not only shed light on the amount of funds invested in key services, but also on how effective and aligned those investments are with priority outcomes.

Appendix F

Policies and Procedures

Nevada Department of Health and Human Services

The Fund for a Resilient Nevada Policy and Procedure Manual

October 2021
Revised August 2022



Department of Health and Human Services
Fund for a Resilient Nevada (FRN)
400 West King Street, Suite 300
Carson City, Nevada 89703
(775) 684-4000

TABLE OF CONTENTS

SECTION 1 ADMINISTRATIVE	3
1.1 Introduction	3
1.2 PLANNING LEVEL NEEDS ASSESSMENTS	
1.3 COMPLIANCE WITH INTERNAL CONTROLS	4
1.4 Purpose of Policies and Procedures	5
1.5 LEGISLATION AND GUIDANCE	5
1.6 Grant Management Unit Program Responsibilities	6
1.7 THE ADVISORY COMMITTEE FOR A RESILIENT NEVADA	7
SECTION 2 FISCAL OPERATIONS	8
2.1 PROGRAM MANAGEMENT	8
2.2 PROGRAM ALLOCATIONS	
2.3 ALLOWABLE COSTS	9
2.4 PROHIBITED USES	9
2.5 RECOVERY OF FUNDS	9
Section 3 Program Operations	10
3.1 GEOGRAPHIC SERVICE AREA(s)	10
3.2 ELIGIBILITY DETERMINATION	
3.4 PROGRAM RECORDS	11
3.5 GOVERNING BOARD RESPONSIBILITY NON-PROFIT	12
3.6 GOVERNING BOARD RESPONSIBILITY FOR-PROFIT	12
SECTION 4 MONITORING AND REVIEW ACTIVITIES	13
4.1 Monitoring	13
4.2 ACTIVITIES FOR REVIEW	13

THE FUND FOR A RESILIENT NEVADA Policy & Procedure Manual

Section 1 | Administrative

1.1 Introduction

The Nevada Department of Health and Human Services (DHHS) Director's Office, Fund for a Resilient Nevada Unit (FRNU) is responsible to administer the Fund for a Resilient Nevada (FRN) and to supplement and not supplant existing funding focused on opioid use or opioid use disorder in Nevada. The FRN was created by Senate Bill (SB) 390 in the 2021 legislature and codified in *Nevada Revised Statutes* (NRS) Chapter 433, "General Provisions, Mental Health," utilizing the recoveries resulting from litigation concerning the manufacture, distribution, sale, or marketing of opioids. These categories were established in accordance with the declaration of findings issued by the Governor and Attorney General on January 24, 2019. The DHHS must ensure that all mandates are met including planning, reporting, auditing, public participation, and identifying activities that may be supported with FRN funds.

1.2 Planning Level Needs Assessments

Pursuant to selected provisions of NRS 433.712 through NRS 433.744, planning efforts are accomplished in partnership with the Advisory Committee for a Resilient Nevada (ACRN) to provide input based on the quantitative and qualitative Needs Assessment targeting priority populations. This resulted in the DHHS completing a Statewide Plan with priority areas identified by priority scores. The FRN funding will be allocated based on the Statewide Plan through budget allocation and/or through a competitive grant application process overseen by the contracted agency or FRNU. Allocations are not guaranteed and must not supplant existing funding sources, including third-party liability or billable services through the Medicaid State Manual (MSM).

Pursuant to NRS 433.734, the FRNU must conduct a statewide Needs Assessment no less than every 4 years. The statewide Needs Assessments established the framework for the Statewide Plan which prioritizes recommendations for implementation of programs, many of which will be funded by the FRN budgets each biennium. The FRNU can provide support to counties, tribal organizations, or geographic areas to support the identification of need for public entities requesting assistance.

As required by NRS 433.738, the Statewide Plan to allocate money from the Fund may include but is not limited to the following projects:

- Expanding access to evidence-based prevention of substance use disorders, early intervention for persons at risk of a substance use disorder, treatment for substance use disorders, and support for persons in recovery from substance use disorders;
- Programs to reduce the incidence and severity of neonatal abstinence syndrome (NAS);
- Prevention of adverse childhood experiences (ACEs) and early intervention for children who have undergone adverse childhood experiences and the families of such children;
- Services to reduce the harm caused by substance use;
- Prevention and treatment of infectious diseases in persons with substance use disorders;

- Services for children and other persons in a behavioral health crisis and the families of such persons; and
- Housing for persons who have or are in recovery from substance use disorders;
- Campaigns to educate and increase awareness of the public concerning substance use and substance use disorders;
- Programs for persons involved in the criminal justice or juvenile justice system and the families
 of such persons, including, without limitation, programs that are administered by courts related;
- The evaluation of existing programs relating to substance use and substance use disorders;
- Development of the workforce of providers of services relating to substance use and substance use disorders;
- The collection and analysis of data relating to substance use and substance use disorders;
- Capital projects relating to substance use and substance use disorders, including, without limitation, construction, purchasing, and remodeling;
- Implementing the hotline for persons who are considering suicide or otherwise in a behavioral health crisis and providing services to persons who access that hotline not already allocated by other funding or supplanting existing funding;
- Grants to regional, county, local, and tribal agencies, and private-sector organizations whose work relates to opioid use disorder and other substance use disorders;

Pursuant to NRS 433.740 funds may be used to coordinate with and provide support to regional, local, and tribal governmental entities in conducting Needs Assessments and developing plans.

The projects described may include, without limitation, projects to maximize expenditures through federal, local, and private matching contributions. This includes expanding services as matched through Medicaid for impacts of substance use disorder.

1.3 Compliance with Internal Controls

The DHHS provides grant instructions and requirements, also known as Grant Instruction and Requirements (GIRs), for each grant award, and each recipient is mandated to comply with all state controls referenced therein. Additional internal controls may be established through state statute, the State Administrative Manual, or through a DHHS memorandum.

The <u>Nevada Grant Policy Manual Final 2018 (nv.gov)</u> sets the standards for an effective internal control system for federal and state funds. Public, private, and nonprofit grantees must adhere to established controls. Foreign-owned organizations are not eligible for funding.

1.4 Purpose of Policies and Procedures

The FRN guidance mandates certain aspects of how DHHS operates its defined role as administrators of the FRN, leaving the authority and flexibility with the DHHS Director's Office - FRNU to determine the administration of respective programs. This manual defines policies and procedures for the implementation of the FRN. Policies and procedures may be amended as necessary to ensure compliance and consistency within the program. The FRNU may designate new policies through a formal memorandum and revision, which will be posted on the website and provided to existing FRN service providers and recipients.

1.5 Legislation and Guidance

Pursuant to NRS 433.732, the Fund is created in the State Treasury. Unless otherwise required by the applicable judgment, settlement or bankruptcy, the Attorney General shall, after deducting any fees and costs imposed pursuant to an applicable contingent fee contract as described in NRS 228.111, deposit in the Fund all money received by this State pursuant to any judgment received, settlement, or bankruptcy entered into by the State.

The following legislation, guidance, and legal authority inform the FRN policies and procedures described in this manual:

- Litigation Settlement and Bankruptcy Agreements
- One Nevada Agreement
- NRS 433.712 through 433.744, "Administration of Certain Proceeds from Litigation Concerning Opioids"
- NRS 433.720 defining the Office of Minority Health and Equity
- NRS 228.1111, "Contingent fee contract with a retained attorney or law firm: Prerequisites to entry"
- NRS Chapter 353, "Public Financial Administration"
- NRS 433.716 defines an Agency which provides child welfare services
- DHHS GIRs
- Nevada State Administrative Manual (SAM)
- DHHS Statewide Plan
- Memorandum of Understanding
- Interlocal Agreements
- Work Orders or Sub award Agreements

1.6 Fund for a Resilient Nevada Unit Responsibilities

The DHHS summary of priorities and mandated activities as stated in NRS 433.732 through 433.744 includes, but is not limited to:

- Conduct an initial statewide needs assessment and develop an initial statewide plan with implementation priorities;
- Ensure the statewide needs assessment and strategic plan are updated not less than once every four years;
- Develop a proposed budget to carry out the provision of the Statewide Plan;
- Ensure compliance with all tenets of the settlement and bankruptcy agreements and allowable expenditures;
- Support health and social services activities that align with the determinants of litigation and legislatively defined priority areas to address gaps identified in community-level plans and needs assessment limited to priority areas;
- Establish policies and procedures and a plan for the use of the grant money;
- Provide administrative support to the Advisory Committee for a Resilient Nevada;
- Coordinate with and provide support to regional, local and tribal governmental entities with needs
 assessments and developing plans in compliance with NRS 433 to be eligible to apply for
 funding;
- Consider any money identified by the Attorney General's Office as recovered or anticipated to be recovered by county, local, or tribal governmental agencies through judgments received, settlements entered into, or bankruptcy proceedings as a result of litigation concerning the manufacture, distribution, sale, or marketing of opioids;

- Ensure compliance with legislative mandates for public participation in the planning and development of the FRN;
- Ensure activities are evidence-based, data-driven, and provide both quantitative and qualitative
 data to identify the need, which may include the evidence-based practices as identified by the
 Substance Abuse Mental Health Administration (SAMHSA) or the Pew Institute;
- Ensure that applications for consideration for funding include a needs assessment which provides
 an analysis of the impacts of opioid use and opioid use disorder on the area under the jurisdiction
 of the applicant that uses quantitative and qualitative data to determine the risk factors that
 contribute to opioid use, the use of substances and the rates of opioid use disorder, other
 substance use disorders and co-occurring disorders among residents of the area; and
- Focus on health equity and identifying disparities across all racial and ethnic populations, geographic regions, and special populations in the area under the jurisdiction of the applicant in coordination with the Office of Minority Health and Equity (OMHE).

The FRNU is responsible to develop policies and procedures for the administration and distribution of contracts, grants, and other expenditures to state agencies, political subdivisions of this state, private, nonprofit organizations, universities, state colleges, and community colleges as part of the FRN program. This includes the competitive proposal process.

On or before June 30 of each even-numbered year, the FRNU shall ensure the Director receives a report of the priority considerations from the ACRN that includes, without limitation, recommendations from the Needs Assessment and State Plan. With the priorities established, the FRNU will make the allocations from the Fund for Resilient Nevada available through biennium budget allocation/or a competitive grant selection subject to a comprehensive competitive review process. To ensure complete transparency, the FRNU posts all awards on its website at http://dhhs.nv.gov/grants/ and manages the process and all awards. The FRN award notice will be posted online and distributed through the State Grant Office and DHHS stakeholders' listserv. As part of the grant award, the FRNU will report annual evaluations of programs to which grants have been awarded.

The FRNU is responsible to provide annual reports on or before January 31 concerning the FRN programs to the Governor, the Director of the Legislative Counsel Bureau the Advisory Committee for a Resilient Nevada; the regional behavioral health policy board created by NRS 433.429, the Office of the Attorney General, and other committees or commissions as deemed appropriate by the Director of DHHS.

The reports must include:

- Funding priorities identified in the Statewide Plan:
- All funding awards;
- Annual evaluation of all program activities;
- Administrative operations;
- Committee activities; and
- ➤ Any corrective actions or recommendations for the legislature.

1.7 The Advisory Committee for a Resilient Nevada

The Advisory Committee for a Resilient Nevada (Committee) as established in NRS 433.726 through 433.730 is responsible to:

 Develop recommendations for funding based on the quantitative and qualitative state needs assessment;

- Consider health equity and identify relevant disparities among racial and ethnic populations, geographic regions, and special populations which includes without limitation: veterans; persons who are pregnant; parents of dependent children; youth; persons who are lesbian, gay, bisexual, transgender and questioning; and persons and families involved in the justice system and child welfare system in Nevada;
- Focus priorities on the need to prevent overdoses, address disparities in access to behavioral health, and prevent substance use among youth;
- Define and use an objective method to identify the potential positive and negative impacts of a
 priority on the health of the affected communities with an emphasis on disproportionate
 impacts to any population targeted by the priority;
- Take into account the resources existing in each jurisdiction and needs;
- Hold at least one public meeting to solicit comments from the public concerning the
 recommendations not less than once every four years or when the needs assessment is being
 updated and make any revisions to the recommendations determined, as a result of the public
 comment received, to be necessary; and
- Prioritize recommendations based on a statewide needs assessment to update the Statewide Plan and priorities at least once every four years.

Section 2 | Fiscal Operations

2.1 Program Management

The FRNU is the work unit responsible for awarding and monitoring the use of FRN funds. The FRNU ensures accountability and provides technical assistance for social service and health-related programs. The FRNU must be assured that partners have adequate systems in place to properly administer the grant both financially and programmatically, and to provide oversight of the sub-recipients. Not all applicants will be provided funding for all potential service areas.

All funding must align with the following goals of DHHS:

- Provide cost-effective services that are accessible, available, and responsive to the needs of individuals, families, and their communities.
- Foster a service delivery system responsive to the individual and cultural diversity of the people and communities we serve.
- Provide a comprehensive and integrated system of services to promote self-sufficiency.
- Promote and protect the health, well-being, and safety of Nevada citizens and visitors through programs administered by the Department.

2.2 Program Allocations

Program allocations are also determined by NRS Chapter 433. Per NRS 433.740, allocations can be made through the Director's Office, through the typical allocation process. Should sub awards and work orders need to be distributed, the state may follow a competitive process or sole source justification. Applicants will be required to provide the results of a needs assessment that meets the requirements of NRS433.742 and a plan for the use of the grant that meets the requirements of 433.744.

Page 7 of 13

Based on program allocation, the FRN, in conjunction with the department, will conduct annual evaluations of programs to which grants have been awarded. The recipient of a grant shall annually submit to the FRNU a report concerning the expenditure of the money that was received and the outcomes of the projects on which that money was spent. Monthly, quarterly, or asneeded data collection is required. Requests for reimbursement are due monthly.

A regional, local, or tribal government entity that receives a grant pursuant to paragraph (b) of subsection 2 of NRS 433.738 shall conduct a new needs assessment and update its plan no less than every 4 years as designated in NRS 433.740 through 433.744; or at the direction of the Department. The Department may coordinate with and provide support to regional, local, and tribal governmental entities in conducting needs assessments and developing plans.

The FRNU will utilize the Statewide Plan based on the Needs Assessment and complete implementation plans. This process will include stakeholder participation in the planning process. These efforts play a key role in determining how the Fund for Resilient Nevada is distributed to state agencies and partners.

Recommendations for FRN allocations are made after a careful review of all available funding to ensure no supplanting of funds, including available resources, community needs assessments, and state priorities. Recommendations are identified through the Statewide Plan and biennial state budgeting process and are open to public review and comment.

Program allocations are identified in order of priority, must be based on community needs assessments to address any gaps in services, and must be subject to the target areas below. The policies and procedures will be reviewed on a biennial basis to review legislative changes on targeted populations.

2.3 Allowable Costs

Costs must be directly associated with the requirements of NRS 433.712 through 433.744 and may not be outside the scope. The Statewide Plan may allocate money to statewide projects through legislatively approved transfers, contracts, or sub grants. The Statewide Plan may also allocate money to projects through grant awards, which will be allocated through a competitive process or a Master Service Agreement (MSA). Administrative and indirect cost methodology cannot be taken simultaneously. The FRN funds are not restricted by organization type (i.e., nonprofit, public, private organizations). The annual allocation for administrative expenses from the Fund must not exceed eight percent of the money deposited into the Fund, or the maximum allowed within the litigation. Money from the fund must also be spent on a statewide needs assessment and Statewide Plan at least once every 4 years to allocate the money in the Fund in accordance with NRS 433.738.

2.4 Prohibited Uses

Although the FRN provides flexibility to meet strategic priorities, the FRN cannot be used for any use that is not specifically identified within NRS 433.712 through 433.744 and cannot be used to supplant third-party liability from private or public partners, including Medicaid or Medicare. This includes not allowing for co-pays for allowable services. This does not include Federal Medicaid Assistance Percentages (FMAP) for expanded or enhanced programming and services.

2.5 Recovery of Funds

This section relates to the potential recovery of certain funds distributed pursuant to a grant issued by the FRN. Pursuant to NRS 433.740, if a regional, local, or tribal government entity that receives a grant later recovers money through a judgment, bankruptcy, or settlement resulting from litigation concerning the manufacture, distribution, sale, or marketing of opioids:

- (a) The regional, local or tribal governmental entity must immediately notify the Department; and
- (b) The Department may recover from the governmental entity an amount not to exceed the amount of the grant or the amount of the recovery, whichever is less.

As a result of this requirement, a grantee that has received such settlement or bankruptcy recoveries must notify the FRN immediately upon becoming aware of the action. The FRN will evaluate whether the situation requires a recovery of money issued pursuant to a grant from the FRN. Additionally, if through other means, the FRN learns a grantee has recovered money as identified, the FRN may initiate an action to recover such funds.

THIS SECTION WAS INTENTIONALLY LEFT BLANK

Page 9 of 13

Section 3 | Program Operations

3.1 Geographic Service Area(s)

By geographical size, Nevada is the seventh largest state in the nation with a large majority of the state being vast, sparsely populated areas. Nevada's two largest counties of Washoe and Clark represent 88.9% of the state's population. The remaining 15 counties are in rural and frontier counties. The DHHS FRNU has identified the entire state as the geographic region eligible for the FRN program activities.



3.2 Eligibility Determination

The Department may choose to establish eligibility criteria. If such criteria are established for clients served by a funding opportunity, they will be published in a Notice of Funding Opportunity.

3.4 Program Records

The FRNU requires each subgrantee or contracted entity to provide a detailed plan on how the entity will be using the funding. An activity report shall be submitted monthly, quarterly, or as defined in the award. This reporting document serves as the baseline data on the performance and effectiveness of the FRN funding activities. The state reserves the right to modify the reporting based on the scope of work and provision of services or activities.

The FRNU will work with each fund recipient to ensure the performance deliverables are aligned with program activities and consistent with the documentation required to evaluate the programs.

3.5 Governing Board Responsibility, Non-Profit

The governing board of nonprofit agencies identified as subrecipients with the Department is the legal contracting entity and ultimately is responsible for its overall operation. For the nonprofit agency, the governing board is a board of directors whose main function is to establish policies and adopt rules, regulations, and bylaws consistent with the purposes of the agency. It is also responsible for resolving management issues, evaluating the executive director's performance, and functioning in an advisory capacity to the executive director.

The funding mechanism is signed by the executive director, as directed by the board, or the chairman of the board, thus obligating the board of directors or governing board financially liable for the service program described in the legal agreement. The board's responsibilities include, but are not limited to the following:

- Ensuring that all requirements of the Department relative to the Department's grant/contract are met.
- Establishing policies and adopting rules, regulations, and bylaws consistent with the purpose of the agency.
- Establishing accounting systems and fiscal controls consistent with generally accepted accounting principles (GAAP) and good business practices.
- Establishing policies prohibiting nepotism (one relative supervising another) whether between the board and the agency or within the agency itself.
- Using good judgment to avoid even the appearance of a conflict of interest.
- Ensuring active involvement in directing the agency's operations through the process of regular board meetings held by the agency's bylaws.
- Accepting liability for and resolving any costs questioned as the result of audits.

A public agency usually does not have a board of directors; however, if there is a

designated governing body, that group must assume responsibilities like those of the board in a private agency. The governing board for public agencies is established through NRS and/or the Director of DHHS.

3.6 Governing Board Responsibility, for-Profit

The chief executive officer of a for-profit entity is responsible for ensuring compliance with any contract in compliance with the regulations. The CEO must ensure that all requirements of the contract are met; ensuring that all requirements of the Department relative to the Department's contract are met. This includes but is not limited to ensuring accounting systems and fiscal controls consistent with generally accepted accounting principles (GAAP) and good business practice. By accepting a contract with the Department, the for-profit agency agrees to comply with monitoring and auditing of the program activities and funding.

Section 4 | Monitoring and Review Activities

4.1 Monitoring

The purpose of monitoring programs that receive funding from the FRN is to enhance services and strengthen the overall compliance of provider service networks with the governing regulations and policies. By pursuing this objective, the potential for future deferrals, disallowance, or adverse audit actions can be reduced. Monitoring also provides an effective early warning mechanism that identifies problem areas and motivates DHHS and the provider to take corrective actions that may avoid adverse contractual sanctions.

All for-profit, public, and non-profit grantees are subject to monitoring and review. The recipient's general operating procedures and fiscal and service records are monitored on-site to determine adherence to federal and state internal controls (refer to GIRs) and to assess the provider's oversight of the funded program and to determine the appropriateness of the services provided in comparison to the service categories approved within the FRN Statewide Plan. The emphasis in monitoring is placed on administration, efficiency, program design and implementation, customer eligibility (including reviews of outcomes), and recordkeeping. Each FRN recipient is monitored annually, which may include a desk review (conducted off-site). All funded agencies are required to submit financial reports of expenditures to the FRNU. The report is reviewed by program and fiscal staff and validated by State monitoring staff to include Quality Assurance and Compliance.

4.2 Activities for Review

FRNU serves as the administrator of the FRN and focuses on the following goals and initiatives:

- Ensure that services support the mission of DHHS and the FRN objectives.
- Ensure that services reach the targeted population.
- Ensure that services are not duplicative of services already provided by DHHS.

- Ensure that services are integrated with other services offered through DHHS.
- Ensure that efforts are made to fully utilize available resources to meet the needs of the citizens of Nevada.
- Ensure that the expenditures for services are efficient and effective, and follow state and federal laws and regulations.
- Provide ongoing program and financial technical assistance to providers regarding service provision and client participation, reporting requirements, performance outcomes, and documentation requirements.
- Monitor the cost of providing services to determine if they are reasonable for the services delivered.

Page 13 of 13



Mercer Health & Benefits LLC 2325 East Camelback Road, Suite 600 Phoenix, AZ 85016 www.mercer-government.mercer.com

Services provided by Mercer Health & Benefits LLC.

Copyright © 2022 Mercer Health & Benefits LLC. All rights reserved.

Responses from SURG (Terry Kerns)

1. What gaps have you identified in community services related to opioids and opioids overdose fatalities?

One of the biggest gaps in community services is the availability of treatment programs, both in access and number of treatment facilities. In terms of overdose fatalities, I believe the lag in data can prohibit the ability to implement timely actionable response to address what is happening currently. Overdose fatality data provides great information but when it comes weeks to months later, the particular events surrounding the death(s) is often over.

2. What recommendations do you have to address the gaps you've identified?

Need for more treatment providers as well as timely access. In the interim, programs such as Emergency Room bridge programs and/or mobile units can help address those who cannot get into treatment after they experience an overdose. The use of more real time data (24-72 hours) post overdese can help guide actions for outreach and notification to stakeholders to address the current problem. New York City Office of the Medical Examiner has a program that, if implemented in Clark County may help with the need for more real time data from overdose fataility. This program is RxStat. I am attaching a PDF on RxStat.

3. If you were tasked with this responsibility, what would your first initiatives be?

Explore ways to implement real time data gathering and distribution to stakeholders. Also implement/fund programs such as ER bridge programs and/or mobile units. Also explore programs such as waste-water testing for drugs to establish what drugs are in the system.

4. How can we improve data collection and reporting systems to better monitor and track opioid overdose deaths?

Use existing programs such as EMS data, hospital ER data, and ODMAP on suspected overdoses. Also explore a program such as NYC RxStat. My other suggestion is not specific to opioid overdoses but addresses all drugs. I suggest implementing a program that would test all biological samples collected in Driving Under the Influence (DUI) cases to see what impaired driving in Las Vegas really looks like. This would provide data for prevention/intervention programs. There are places in the US that currently do this such as Orange County, CA.

5. What are the key risk factors (e.g., social determinants of health) associated with an increased risk of opioid overdose fatalities?

Unequal access to treatment. Those who do not have Medicaid or many insurance providers do not cover SUD treatment. Also, stigma surrounding drug use and the availably

Responses from SURG (Terry Kerns)

of harm reduction and fear of calling 911 for drug overdoses out of fear of arrest and/or non-compassionate overdose response.

6. What are the most effective strategies for preventing opioid overdose fatalities, such as naloxone distribution, safe consumption sites, and medication-assisted treatment?

All harm reduction is needed, addressing stigma, and understanding why PWUD (people who use drugs) are not calling 911 for care during/after an overdose. Also prevention activities that keep people from starting drugs.

7. How can we improve access to and utilization of promising and evidence-based harm reduction interventions, particularly among high-risk populations?

Decreasing stigma, target high-risk populations based on near real time data and get more people/places where overdoses occur to train staff and carry naloxone.

8. How can healthcare systems and community-based organizations better collaborate and coordinate their efforts to address the opioid crisis?

Bring stakeholders to the table and have them involved in the process, data sharing, and innovative programs such as ER Bridge programs, free naloxone available in ERs without a prescription and going through the pharmacy (vending machines and/or peers providing naloxone to those who experienced an OD)

9. What recommendations would you like to see in the Regional Opioid Task Force final report made to the Governor's Office and the Director of the Legislative Counsel Bureau?

Need to implement more near real time data gathering and sharing

Implement programs based on near real time data sharing

Better access to treatment

More widespread evidence-based prevention programs

Fund programs such as ER Bridge programs and mobile units

Testing of all biological samples from DUI cases for a panel of drugs/substances

In hospital lab testing for fentanyl/analogues on suspected overdose patients. Often hospitals have to send samples to an outside lab for fentanyl testing and results are not back until after the patient is discharged.

RxStat

A public health and public safety collaboration for responding to problem drug use at the municipal/county level

TECHNICAL ASSISTANCE MANUAL

RxStat

A public health and public safety collaboration for responding to problem drug use at the municipal/county level

TECHNICAL ASSISTANCE MANUAL

ACKNOWLEDGMENTS

This manual attempts to capture the wealth of knowledge and experience realized through the first two years of RxStat work in New York City and the contributions of work developed in the years prior. This manual would not exist without the commitment, cooperation, and collaboration of the many individuals involved in this work. The author gratefully acknowledges the assistance and feedback of the following individuals -

New York City Department of Health and Mental Hygiene

Daniella Bradley O'Brien, Alexandra Harocopos, Hillary Kunins, Jason Lerner, Michelle Nolan, Denise Paone, Ellenie Tuazon

New York/New Jersey High Intensity Drug Trafficking Area Program John Hreno, Elizabeth Blythe McCoy, Chauncey Parker, Pamela Phillips Lum

Representatives from the following agencies generously gave their time to interviews towards the development of this manual -

NYC Department of Education, NYC Department of Health and Mental Hygiene, NYC Deputy Mayor of Health and Human Services, NYC Health and Hospitals Corporation, NYC Human Resources Administration, NYC Mayor's Office of Criminal Justice, NYC Special Narcotics Prosecutor, New York County District Attorney, NY/NJHigh Intensity Drug Trafficking Area Program, NYS Office of Alcoholism and Substance Abuse Services, Queens County District Attorney, Richmond County District Attorney, US Drug Enforcement Administration - New York Division.

This project was supported by Grant No. 2013-PM-BX-0012 awarded by the Bureau of Justice Assistance. The Bureau of Justice Assistance is a component of the Department of Justice's Office of Justice Programs, which also includes the Bureau of Justice Statistics, the National Institute of Justice, the Office of Juvenile Justice and Delinquency Prevention, the Office for Victims of Crime, and the SMART Office. Points of view or opinions in this document are those of the author and do not necessarily represent the official position or policies of the U.S. Department of Justice.

SUGGESTED CITATION

Heller D, Bradley O'Brien D, Harocopos A, Hreno J, Lerner J, McCoy EB, Nolan M, Phillips Lum P, Tuazon E, Parker C, Kunins H, Paone D. RxStat: Technical Assistance Manual. 2014. New York City.

Inquiries or requests for further information on RxStat should be directed to the Bureau of Alcohol and Drug Use Prevention, Care, and Treatment, NYC Department of Health and Mental Hygiene: www.nyc.gov/health

EXECUTIVE SUMMARY

RxStat is a model for advancing a shared understanding of the patterns and characteristics of problem drug use – including prescription opioid misuse – in a local jurisdiction. In New York City, RxStat was initially developed with the goal of preventing overdose mortality. RxStat uses existing datasets to generate information which can be used to tailor targeted interventions and policy responses to reduce deaths and illness involving prescription opioid and other drug misuse.

This manual is designed to support local jurisdictions in the establishment of an RxStat initiative. It is organized as a technical assistance resource and guide for creating similar initiatives in other cities and counties around the United States. This manual is informed by the first two years of experience with RxStat in New York City, where the initiative was established in 2012.

The initiative relies on the collaboration of public health and public safety agencies in a jurisdiction. RxStat incorporates data from local, state, and federal government sources and applies a public health analysis for comparing and triangulating findings across datasets. These efforts require an investment in data analysts to conduct the work, and a willingness among agencies to share data for analysis.

Section One of the manual identifies and describes key elements in the five stages of RxStat development: Basics, Getting Started, Building Content, Managing Process, and Moving Forward. This section includes practical suggestions for structuring the work and observations and examples from the New York City experience in its first two years. To develop the content for this section, interviews were conducted during late 2013 with 23 individuals who have been key players in the ongoing work of New York City's RxStat. A checklist for RxStat implementation is presented at the end of the section.

In Section Two, readers will find detailed information on each of the datasets that have proven useful to the New York City initiative, including guidance for accessing, preparing, and analyzing similar datasets available in other jurisdictions. Because RxStat relies principally on standard administrative datasets as its sources of data, it can be replicated as an initiative in other jurisdictions.

TABLE OF CONTENTS

FOREWORD | 7

SECTION ONE - KEY ELEMENTS

- BASICS | 8 Ι.
 - 1. Charge
 - 2. Framework
 - 3. Jurisdiction

II. **GETTING STARTED** | 10

- 1. Leadership
 - a. Catalyzing the initiative
 - b. Formal call to action
 - c. Coordination
- 2. Representation
 - a. Who are the public health actors?
 - b. Who are the public safety actors?
 - c. Reconciling the different perspectives

BUILDING CONTENT | 13 III.

- 1. Data
 - a. Silos
 - b. Data-sharing and sensitivity
 - c. Methods
 - d. Learning
- 2. Resources
 - a. Investment in data analysts
 - b. Funding sources

MANAGING PROCESS | 18 IV.

- 1. Structure
 - a. Working group
 - b. Stakeholder group
- 2. Participation
- 3. Action
 - a. Realizing value
 - b. Events triggering coordination investigations

V. MOVING FORWARD | 22

- 1. Movement to strategy
- 2. Expand to all drugs
- 3. Expand participation
 - a. Non-governmental actors
 - b. Legislative actors

VI. IMPLEMENTATION CHECKLIST | 25

SECTION TWO - DATASETS

OVERVIEW | 26

I. PUBLIC HEALTH ADMINISTRATIVE DATASETS | 27

- a. Accidental overdose deaths
- b. Hospitalizations with drug-related diagnoses
- c. Poison Control Center calls
- d. Emergency department admissions for suspected overdose events
- e. Ambulance calls for suspected overdose events
- f. Substance use disorder treatment admissions
- g. Jail health services intakes
- h. Dispensed prescriptions for controlled substances

II. PUBLIC SAFETY ADMINISTRATIVE DATASETS | 41

- a. Pharmacy orders for prescription opioid medication stock
- b. Drug-related prosecutions
- c. Pharmacy/clinic/doctor's office burglaries and robberies
- d. Loss or theft of controlled substance medications
- Medicaid coverage of local residents for prescribed controlled substance medications

III. SURVEY DATA | 49

- a. Youth drug use behaviors
- b. Adult drug use behaviors
- c. Arrestee drug use detection
- d. Emergency room admissions with drug mentions

FOREWORD

The RxStat initiative was established in New York City in 2012, emerging from the crossdisciplinary identification of local health and social problems related to prescription opioid misuse. The health department had observed high rates of opioid prescribing in particular neighborhoods of the city and was reporting increases in overdose deaths involving opioids in many of these same areas. Prosecutors and police were pursuing and trying cases against several local physician practices suspected of clinical malpractice.

To respond to this emerging crisis, former New York City Mayor Michael Bloomberg convened the New York City Task Force on Prescription Painkiller Abuse. The Task Force included a data work group to compile and share the public health and safety data reflecting the consequences of prescription opioid misuse in New York City, such as overdose death, prescribing patterns, and crime. Led by the New York City Department of Health and Mental Hygiene and taking the name RxStat, the data work group expanded to incorporate participants from city, state, and federal government agencies.

The formation and development of this multidisciplinary data-focused group established a platform for public health and safety collaboration. Prescription opioid misuse often occurs in the context of other drug use, and thus, RxStat also can provide insight into other problem drug use with many of the same data sources. By shaping a shared understanding of prescription opioid misuse and other problem drug use through the data, RxStat facilitates a transdisciplinary approach to drug policy and practice innovation.

In this sense, the work of RxStat has shifted from its beginnings as an intersectoral, crossdisciplinary initiative focused on prescription opioid-involved overdose deaths to support a trans-disciplinary working group sharing and discussing data on problem drug use. "The whole is greater than the sum of the parts."

SECTION ONE - KEY ELEMENTS

I. BASICS

RxStat brings together jurisdictional representatives from the two distinct disciplines of public health and public safety with the goal of characterizing prescription opioid use and other problem drug use in a local jurisdiction to inform policy and program interventions for preventing overdose mortality and reducing problem drug use. The process of RxStat can guide the development and implementation of tailored and measurable interventions.

1. Charge

Prescription opioid misuse is an issue that touches many different government agencies. In a single jurisdiction, information about prescription opioids is generated in many different places, such as the health department, the police department, and the medical examiner's office. Bringing together the major stakeholders allows for different perspectives on the issue and facilitates a shared, comprehensive understanding of the local patterns, characteristics, and trends associated with prescription opioid misuse.

RxStat builds a data-driven foundation to guide an integrated approach to prescription opioid and related drug policies and practices. In New York City, the initiative has organized around the shared goal of reducing prescription opioid misuse and related problem drug use.

The specific measures adopted by RxStat assess the extent, severity, and heterogeneity of the problem. Accidental drug overdose deaths represent the leading critical indicator of this **problem in the jurisdiction.** RxStat adopts a hierarchical approach to defining and monitoring indicators; this is further described in the second section of this manual, in which the RxStat datasets are discussed in detail.

2. Framework

The RxStat initiative is grounded in a public health framework, emphasizing the use of data as a measure of patterns and trends in the population and considering drug use a health issue requiring a shared public health and safety response. Implementing this public health approach relies on a multi-disciplinary group made up of representatives from the agencies charged with protecting the health and safety of the community. Working together, this group can generate a broad, inclusive understanding of the local problems associated with prescription opioid misuse and other problem drug use. In practice, RxStat employs a public health model for analyzing and monitoring population-level indicators.

3. Jurisdiction

The experience with RxStat in New York City supports its utility and effectiveness as a municipal or county-level initiative. At this jurisdictional level, government agencies provide direct services to residents, facilitating their insight into the impact of policies and practices on community health and safety. Emergent problems can be identified in a local context, close to the ground and among a diverse group of actors, through information-sharing and data triangulation. Together, the group can compile, examine, and interpret available data and devise tailored responses to problems given agency knowledge and close experience with daily life in the jurisdiction.

The expansion of an RxStat initiative beyond the city or county microcosm, to a regional or even state-wide level, could threaten its viability as a real-time analytic and problem-solving effort. The greater the distance of representative agencies and participants from the ground and the daily lives of the jurisdiction's residents, the less connected they are to the patterns implied by the data and the implementation of localized responsive programs and policies.

II. GETTING STARTED

1. Leadership

The cohesion and focus of an intersectional jurisdictional initiative such as RxStat relies on its formal and informal leadership, as well as on the ongoing work of project coordination.

a. Catalyzing the initiative

The development of an RxStat initiative in a county or municipal jurisdiction is unlikely to happen simply because it is a "good idea." Building momentum for the initiative may be necessary to ensure sufficient buy-in for its formal establishment, and advocacy both within and among agencies can help make this happen. In New York City, the New York/New Jersey High Intensity Drug Trafficking Area (NY/NJ HIDTA*) Program worked in partnership with the city's health department to plan and initiate RxStat. Ideally, one or more individuals with standing relationships among health and/or safety agencies and networks can take on this role.

Informal dialogue can help to identify and rally individuals working in the public health and safety agencies to generate interest in RxStat and support for getting started. This approach may be particularly important to foster support from local public safety representatives, given RxStat's explicit public health framework. Preliminary outreach to ranking officials in key agencies can help prepare foundational discussions towards the formal development of the initiative.

b. Formal call to action

The mayor or county executive plays a key role in the formation of RxStat. Establishing the initiative as an ongoing formal body of the jurisdiction provides a structure for stakeholders' coming together and cooperating to share, analyze, and interpret the data, whether as a task force, a committee, or some other named working group. The leadership of the jurisdiction's top executive in this effort is of central importance for the successful convening of the group.

The distinct and often divergent roles played by the agencies responsible for the public health and safety of a jurisdiction's residents may make them unfamiliar with each other in a daily working context. Collaboration between these entities may not be routine occurrence. Even where the different disciplines find common cause – for example, standardizing coordinated responses to reported cases of sexual assault – collaboration between the agencies is usually time-limited, focused on the development and implementation of a specific plan.

*The NY/NJ HIDTA is funded by the White House Office of National Drug Control Policy. One of the goals of the NY/NJ HIDTA is to reduce the most harmful consequences of drug abuse, particularly drug overdose deaths. Through its Drug Trends Group, the NY/NJ HIDTA supports the efforts of local public health and public safety agencies to collect and analyze timely data on a comprehensive set of drug-use indicators, with particular emphasis on the abuse/misuse of heroin and prescription opioids.

Because representatives from the two disciplines rarely work together in a routine or ongoing fashion, the leadership of the jurisdictional authority sets expectations for collaboration. Such formal leadership is essential for motivating a commitment to a shared purpose among the group and curbing the potentially incommensurable public health and safety approaches to problem-solving.

The specific selection of participating agencies and their representation to the initiative is also the decision of jurisdictional leadership. Requiring the involvement of senior-level representatives from the governmental agencies serves to prioritize the work and gives it urgency and momentum.

In New York City, the Deputy Mayor of Health and Human Services and the city's Director of Criminal Justice formally convened a mayoral task force on prescription opioid misuse, and RxStat developed as its data working group. The conveners invited agency commissioners from city and state government to participate (or designate senior leaders to participate) in the task force and in the data working group. The conveners extended similar invitations to county prosecutors and local leadership from federal agencies.

The involvement of senior leaders signals the particular importance and value of the initiative. The visibility of this commitment can encourage leadership from other agencies, including separately elected individuals, such as prosecutors, to join and actively participate.

c. Coordination

As an ongoing, multi-agency collaboration with a considerable administrative component, RxStat relies on a centralized coordinator to provide project management. The coordinator manages meeting logistics, channels inter-agency communications, and organizes content, working with agency representatives and staff to access data and finalize presentations. The coordinator also serves in an anticipatory role, laying groundwork for upcoming meetings through informal, preparatory conversations with agency representatives behind the scenes.

The coordinator position should be based in a location to facilitate information access and exchange and where existing data-sharing and analytic expertise is housed. The coordinator may be best situated within the agency contributing the majority of the data to RxStat, likely the public health department. Alternately, the coordinator could be centrally located within the mayoral or county executive office.

2. Representation

The strength of a jurisdictional initiative such as RxStat depends on the active participation of agency representatives.

a. Who are the public health actors?

Principal agency: Public health department

Other participating agencies: Substance use disorder treatment program authority (state), hospital systems (public), prescription drug monitoring program (state), education department, emergency medical services, correctional health services, homeless services, child protection services, social services (public assistance).

b. Who are the public safety actors?

Principal agency: Police department

Other participating agencies: Prosecutors (county elected), HIDTA, drug law enforcement (federal), probation, parole, Medicaid fraud investigation.

c. Reconciling the different perspectives

The boundaries between public health and safety are sometimes blurred and overlapping, and a wide, often-divergent range of perspectives exists, even among the professions within a discipline.

In New York City, RxStat includes government actors from the county, municipal, state, and federal levels, each of whom are empowered by their respective authorities. This involvement benefits the initiative by incorporating perspectives from other levels of government but may also present a challenge, as different interests and orientations may shape each of their work agendas.

The operating strategy and keystone for RxStat collaboration is data analysis. This focus helps to overcome differences among participants because the group works in the context of data to build a shared lens and foster learning from one another's experiences.

Using data to build a trans-disciplinary approach across different levels of government helps address the complexities of responses to problem drug use. The experience of RxStat in New York City, involving a large number of agencies and perspectives, confirms that the development of this approach is feasible and yields positive outcomes.

"We want to hear what people are saying and understand their point of view... I'd like to think that the more data-driven perspective facilitates this."

—PUBLIC HEALTH REPRESENTATIVE

III. BUILDING CONTENT

1. Data

The practical work of RxStat involves a wide range of datasets, most of which are generated for administrative, rather than research, purposes. As a consequence, data ownership, variable selection, data collection, and information management are all organized to meet the functional

needs of their agencies. Negotiating access to and use of the data represents one of the main operational hurdles for implementing RxStat.

"Data is the glue that brings everything together."

PUBLIC SAFETY REPRESENTATIVE

a. Silos

The problem of separately operating silos is not new to government, but for

a collaborative initiative such as RxStat, it presents a particular structural challenge. The initiative uses information from many different agencies where it is already collected, and standardizes the way it is presented for side-by-side consideration.

Although the primary datasets of interest for RxStat are held within the public health agency, they are usually collected and maintained by different offices. For example, in New York City, death data is managed by the vital statistics office, hospitalization data is maintained by the state health department, and emergency department visits are tracked and maintained principally as a monitoring tool for communicable disease. RxStat relies on effective communication and coordination with the primary owners of each dataset to establish parameters for accessing and analyzing the data.

b. Data-sharing and sensitivity

As such, data-sharing is a central issue for RxStat. Many agencies lack the capacity to analyze their own datasets, while this expertise is often well-developed in the public health department. Consequently, the need to share or transfer datasets from the ownership agency to the RxStat office is likely to arise.

The problem of identifiable data is the most common, but resolvable, data-sharing issue for RxStat. Because the initiative focuses on patterns in the data, rather than on specific individuals, all datasets are de-identified for the purposes of RxStat. Agencies may also have concerns regarding the sensitivity of specific variables in the data they gather and will need to distinguish these in relation to the variables of interest to RxStat. Finally, the potential for data misinterpretation may threaten agencies' willingness to share data. These types of concerns may need to be explicitly addressed and will help to build trust among RxStat participants.

A data use agreement can resolve concerns related to data-sharing. A standard agreement should specify that data will be de-identified prior to sharing, that the itemized, agreed-upon variables

will be shared, and that some form of penalty will be levied for any violation of the agreement or its terms by either user. Formal memoranda of understanding are sometimes needed, but such agreements can become bound up in inter-agency legal negotiations for an extended period of time, preventing the work from

In addition, detailed data-sharing guidelines from the ownership agency for each dataset of interest can guide the development of a data use agreement. Such guidelines should include a complete codebook for the dataset and specify any

moving forward.

Data use agreements specify:de-identified data

- itemized variables
- penalty to be levied for violation

exclusions for data-sharing or potential analyses, the preferred methods for addressing confidentiality issues (e.g., de-identification, encryption, HIPAA), and other issues relevant to data ownership and transfer.

Clarifying processes and expectations for data-sharing early in the development of RxStat can smooth implementation considerably. These discussions provide an opportunity to address agency and analytic concerns up front and with transparency, beginning to map analyses together in ways that will be most useful. Ideally, ownership agencies can bring sample analyses or data tables to the group for informal review and planning before data-sharing is formalized and initiated. This process can help to establish agreement on what and how data will be shared, prepared, and analyzed.

c. Methods

RxStat applies epidemiologic methods for preparing and presenting data regardless of source. While this approach is standard to public health, it is notably different from the methods law enforcement uses to examine data. For example, data available through the prescription drug monitoring program are generally used to identify patients meeting specific criteria (e.g., receiving opioid prescriptions from more than one doctor in a single month), with the goal of curbing medication misuse and diversion. By contrast, a public health analysis is concerned with the relative distribution of all opioid prescriptions by geography, patient age, frequency or quantity of prescriptions, etc.

RxStat applies population-level public health analyses to non-public health data. Law enforcement examines information at the individual level, similar to health care providers. This contrasts with an epidemiologic approach, which reports data in relationship to similar phenomena – i.e., as a proportionate value, rather than a simple number.

RxStat establishes a standard, epidemiologic approach for considering the characteristics, patterns, and trends in public safety data involving prescription opioid misuse and other

problem drug use. In this approach, public safety events are reported as a segment of a larger, similar group. For example, prescription opioid arrests during a given period as a proportion of all drug arrests during that period.

An unexpected development of RxStat has been its energizing effect among participants for identifying and gathering new data sources. As new datasets are integrated into RxStat, analytic findings are shared and discussed in working group meetings. These findings can generate connections and, often, new ideas for data collection and analysis. The diverse perspectives and varied experiences of RxStat participants, working together in the context of "It's challenging because it highlights some different approaches to data that could really inform different responses."

-PUBLIC HEALTH REPRESENTATIVE

the initiative, continue to yield new opportunities for further development.

d. Learning

Through presentation and discussion in regular meetings in a respectful, open environment where questions are encouraged, agency representatives learn from one another and develop a shared sense of ownership for RxStat. Agencies that are forthcoming with data inspire representatives from other agencies to initiate plans for sharing; a sense of mutual trust develops in the group.

Beyond the data, participants in RxStat learn each other's terminology and approaches. This is an issue not only for the introduction of new terms, but also when a term is differently understood in each discipline. For example, in public health, the term "key informant" refers to an individual with expert community knowledge, while in public safety, it describes someone cooperating with the prosecution in the development of a criminal case. The definitions of terms must be clearly articulated for the group, and even repeated each time a term is used, to solidify and reinforce comprehension among participants. The development of a shared lexicon for RxStat grounds the initiative in a common, pragmatic language.

RxStat participants maintain an open approach to understanding data. They welcome any new data source introduced to the group and view each dataset as contributing pieces to the puzzle of describing drug use in the jurisdiction. Participants in the New York City initiative report their experience with RxStat appreciatively, noting it has helped them to develop a multifaceted, nuanced perspective on prescription opioid misuse. They highlight the progressive group dynamic produced by meetings and report examples of learning that include the effects of problem drug use in the community, the role of opioid substitution treatment, and the relationship between drug diversion and crime.

2. Resources

a. Investment in data analysts

The basic work of RxStat is data analysis, and it cannot be accomplished without the person-power of data analysts. The agency where the initiative is housed, usually the public health department, needs expertise to conduct statistical and epidemiologic analyses, if this is not already in place. The agency may require resources to dedicate analysts to RxStat.

"The more time we spend in RxStat, the more we realize the importance of educating people about drug addiction."

-PUBLIC SAFETY REPRESENTATIVE

Data analysts represent an investment in the preparation, analysis, and interpretation of data. Given their keen understanding of the data, analysts play key roles in all the initiative's meetings, presenting and explaining findings for the group. Meeting discussions also give analysts the opportunity to gather ideas and feedback for conducting new analyses. Senior managers at agencies with data analyst capacity should ensure these staff can participate in RxStat.

The initiative requires a financial investment to create and fill analyst positions and to offset the costs of RxStat participation for already-existing staff. Resources are necessary to make use of existing data for RxStat, and jurisdictions seeking to replicate the initiative will need to make an investment to implement RxStat. Some agencies may need financial support to dedicate a staff member to the initiative, even on a part-time basis. In smaller communities, law enforcement might benefit from a centralized data analyst resource to prepare public safety data. In some cases, technical assistance to get the initiative going may warrant start-up support as well.

Similar agencies can pool their efforts to analyze data or rely on the best resourced among them to manage the data and conduct analyses, while the others may simply arrange for the routine transfer of specific data files. For example, in New York City, where there is a prosecutor for each of the five counties, one of these offices uses its resources to prepare the data for all five prosecutor offices; the others can simply transfer the requested files to that office each month. In rural counties with few resources, building any capacity for data analysis may present a significant obstacle to the development of RxStat.

The RxStat process may yield additional analytic and research needs, calling for additional funding. For example, agencies with extensive data sources may choose to invest in an internal data analysis unit as they consider new uses for these data through participation in the initiative. Setting up real-time quantitative analytics, such as surveillance for emergency department visits, may require additional, dedicated investment in staffing. Findings suggested by the RxStat datasets may be better understood through focused qualitative research efforts; the initiative may need funding to hire a dedicated qualitative investigator for this purpose.

b. Funding sources

There are a number of potential sources of funding for investments in data analyst staff and related RxStat costs. New York City's initiative has benefited from an initial funding investment by the NY/NJ HIDTA program, bolstered by additional resources secured through a competitive grant awarded by the federal Department of Justice's Bureau of Justice Assistance.

As a policy investment, jurisdictions could view RxStat as an initiative that will result in longerterm cost savings to local and state government services once it is fully implemented and operating. For example, drug-related costs to both law enforcement and emergency health care services may decline as the jurisdiction becomes more effective in mobilizing programmatic and policy responses to findings in the data. A portion of these projected savings

"This should be a funding priority because it's an epidemic."

-PUBLIC SAFETY REPRESENTATIVE

could be invested in the development of RxStat in anticipation of such effects. Regardless of the source, a funding investment is essential for making RxStat work.

IV. MANAGING PROCESS

1. Structure

RxStat involves both developmental activities – gathering, preparing, analyzing, and discussing data – and reporting activities – reviewing and discussing particular findings of interest. To accomplish this parallel approach, the RxStat structure in New York City has been organized into two groups: a process-oriented working group and a formalized stakeholder group.

a. Working group

In New York City, the working group is comprised of mid-level and some senior-level staff representatives from the agencies participating in RxStat, including data analysts. The group meets on a monthly basis to review and discuss findings from analyses of existing datasets, and to identify and plan for accessing new datasets. Meeting content is treated as confidential, and participants are expected to honor and model this standard. The RxStat coordinator manages meeting logistics and tracks meeting discussions and follow-up needs as they arise.

While these meetings do follow an agenda, they serve as a sounding board for the initiative providing a forum for brainstorming sessions to better understand the data, discuss emergent findings, and share related policy efforts or program activities. This process is particularly

valuable because it builds from the knowledge of the diverse group represented in the room, reflecting the broad spectrum of public health and public safety agencies working in the jurisdiction. Participants are encouraged to ask questions, and the learning that happens in this meeting is fed back to the respective agencies. Buy-in for the process grows, and a shared comprehension of the landscape is further developed.

"Trust is being built and relationships are being built as a result of the process of meeting every month to go over data. It's hard to put a value on that, but it's valuable."

—PUBLIC HEALTH REPRESENTATIVE

The working group of RxStat serves as the multi-agency engine for the initiative, developing, shaping, refining, expanding, and driving the work towards the establishment and maintenance of a real-time, wide-angle view of prescription opioid misuse and other problem drug use in the jurisdiction.

b. Stakeholder group

The stakeholder group represents the public face of RxStat in New York City. Meetings involve senior-level staff representatives from the participating agencies and take place on a quarterly basis. These meetings operate more formally and involve a series of presentations by analysts, showcasing the latest findings generated through the working group and the incorporation of new datasets. The meetings are jointly chaired by RxStat leadership from the NY/NJ HIDTA and the public health department respectively, while meeting logistics are managed by the RxStat coordinator.

As a higher-level meeting, the stakeholder group creates a forum for representatives to understand the data in the context of new policies or practice initiatives. In addition, agencies that have not yet joined RxStat may join a stakeholder meeting to understand the work of the initiative and consider the role they might play as an active participant. In New York City, representatives from other jurisdictions and from state and federal agencies have participated in this meeting to learn about the work of RxStat. This group provides an opportunity to showcase findings and generate support for new policy efforts and program activities among participating agencies.

2. Participation

RxStat meetings create a space for representatives from the public health and safety agencies to interact with one another, many of whom would otherwise never meet each other at work. These introductions, in regular meetings and in small groups working on specific issues, ease

personable communication and build relationships across the disciplines. As a consequence, people feel more comfortable asking questions in the meetings and learning from one another.

Naturally, these relationships also expand and improve information access and sharing among RxStat participants outside of the meetings. As staff get to know one another at the meetings, they exchange contact information and offer assistance to one another. They recognize intersections and

"What's been helpful are not just the findings, but the process of using the data and the relationships that are built around that, and the credibility that's been built - there is then the opportunity for mutual respect, and that's really important when you're trying to make big changes."

—PUBLIC HEALTH REPRESENTATIVE

shared interests in their work and identify opportunities for collaboration and mutual benefit. Participants become more comfortable with one other, contacting each other between meetings to better understand policies, programs, or data, or to address shared issues and concerns, and all of these interactions help the work evolve. Data-sharing is simplified because participants feel comfortable having informal conversations to discuss the most useful content for including in data requests and even prepare these requests together.

This groundwork happens between meetings, among analysts and other participants close to the data, but serves as fuel for the work of the initiative. Conversations during working group meetings or in between meetings help participants to better understand each other's perspective. The strength of inter-agency relationships in RxStat helps to rally new participation and buy-in for the work of the initiative and for engagement across the disciplines.

The benefits of relationship-building are not always tangible, nor can they be forced. The New York City experience with RxStat has demonstrated that, when there is sufficient interest, curiosity, and, particularly for representatives from the two disciplines, a shared commitment to the work, these relationships develop quite organically.

RxStat is guided by a philosophy of collaboration and the recognition that working together across disciplines on the issue of prescription opioid misuse and problem drug use can prevent participants from working at cross purposes in practice. Regular attendance at the working group meetings, the willingness to supply data when requested, and a respectful, critical learning environment among participants and across disciplines have advanced the cooperative spirit of the initiative. The combined effect of these factors provides a strong foundation for RxStat.

3. Action

a. Realizing value

The developmental experience of RxStat in New York City has resulted in an active partnership, with buy-in across the different agencies and a commitment to the bigger picture, not simply one's own role and interest in the issue. RxStat creates an environment of mutual learning and innovation among diverse agencies with little additional funding. The initiative has realized operational efficiencies by transferring knowledge and skills, adding and adapting agency-level data collection, and tailoring intervention strategies to respond to specific issues. This effect is particularly important as the budgets of municipal and county agencies continue to contract in the current economy.

Practice-sharing across disciplines has been reinforced by the publicity given to RxStat data findings. The presentation of government-generated public health and public safety data side-by-side, in a unified report on the topic of prescription opioid misuse and problem drug use, is essential for demonstrating its trans-disciplinary value. Agencies involved with RxStat have together advocated on related state policy issues and legislative efforts, effectively accessing both health and criminal justice representatives in the state executive and legislative branches. Without the RxStat partnership, such wide reach in the legislative branch would have been limited or non-existent.

These efforts reflect the power generated by developing and positioning shared work with diverse perspectives. The relationships that have developed among the agencies through RxStat represent a first step toward an integrated approach to addressing problem drug use. Simply put, "the whole is greater than the sum of its parts."

b. Events triggering coordinated investigations

While RxStat focuses on incorporating datasets for the real-time monitoring of drug-related indicators, specific drug-related events or findings may necessitate an immediate response. Before the implementation of RxStat in New York City, such events would usually have been addressed by a single agency acting alone, and information may not have been shared with others beyond that agency. With the initiative now in place, the coordinated involvement of multiple agencies can generate a rapid, comprehensive response to the event, while ensuring shared planning and agreement for the content of the public response.

RxStat participants and leadership should work together to identify the types of events that trigger the need for coordinated investigations among agencies and to establish shared written protocols for responding to these events. In New York City, three types of events have been identified for instituting a shared protocol for a coordinated inter-agency investigation and public response. These events are:

- 1. A highly publicized fatality where drug poisoning or accidental overdose is suspected, such as the death of participants in a public event or the reported death of a particular individual in the jurisdiction.
- 2. A geographic cluster of adverse (fatal or non-fatal) health events over a brief period of time where drug poisoning is suspected.
- 3. A law enforcement drug seizure, purchase, or investigation where atypical and/or potentially lethal drugs, such as fentanyl, are identified.

Coordinated investigations and responses are enabled by the data-sharing and analytic methods established by RxStat. The relationships built through RxStat can facilitate an efficient, comprehensive process and a timely, unified response to events. A shared plan developed through a coordinated investigation can be particularly important in the context of fast-moving media coverage on highly-visible cases.

V. MOVING FORWARD

1. Movement to strategy

The data provides an essential starting point for an integrated approach to developing responsive policy and interventions. The common language that develops during RxStat helps participants to begin thinking about pragmatic strategies for addressing problems identified through the data.

"To the credit of various partners, they want actionable things to do, so it was the absolute correct strategy to come together around the data, but then who is actionable for those data items, how it bumps up into different issues around silos and leadership..."

—PUBLIC HEALTH REPRESENTATIVE

This juncture, moving from problem to strategy, represents the next hurdle for the initiative, and will evolve with the convening of a separate, intervention-focused group of representatives from the jurisdiction.

Moving from the unified, data-driven foundation of RxStat to actionable, measurable strategies is feasible. A few intervention strategies have already been implemented from the RxStat findings in New York City, including:

- Opioid prescribing guidelines for emergency departments in public hospitals
- Overdose intervention training and naloxone prescribing (opioid antidote) for police, as first responders
- Public service announcements on opioid overdose risk
- Public health detailing campaign to prescribers in Staten Island

2. Expand to all drugs

As the initiative progresses, the use of drugs other than prescription opioids have become part of RxStat discussions. These include recent increases in heroin-related deaths, the role of benzodiazepines in opioid-related deaths, and the expanding recreational use of emergent drugs, among other issues. In fact, the health and social problems associated with prescription opioid misuse, such as accidental overdose death, almost always involve other psychoactive substances.

In interviews for the development of this manual, many participants suggested the RxStat initiative should explicitly expand its approach to include all other psychoactive drugs, even

perhaps including alcohol. This preference reflects a natural progression for the work, as it transitions from establishing real-time surveillance of drug-related indicators to developing and implementing strategies to address the drug-related problems RxStat identifies.

Expanding the initiative to include all drugs is simplified by the fact that indicators capturing this information are already in place for RxStat, such as overdose mortality, drug-related hospitalizations, and drug-related arrests.

3. Expand participation

To date, the work of New York City's RxStat has relied on the participation and cooperation of governmental actors, including leadership from jurisdiction-level agencies and representatives from state and federal agencies. This arrangement has enabled data gathering, sharing, and analyzing from among the agencies' administrative datasets to compile a real-time drug-related surveillance system. Now the initiative is reaching its next stage: identifying and implementing actionable strategies to respond to findings in the data.

In this second stage, new agencies or actors may need to be incorporated, and new structures for communication and planning may be needed. These changes will be important to guarantee the continued evolution of the work towards achieving its goal: reducing prescription opioid misuse and problem drug use in the jurisdiction.

a. Non-governmental actors

Governmental agencies do play some role in the implementation of intervention strategies through contracting with non-governmental actors or in their own work as service providers. However, non-governmental actors are also centrally involved, whether as service providers in particular communities, or as advocates for affected groups. Many groups are dually involved in some fashion, providing services in a community-based or institutional context and also participating in coalitions or professional associations to represent, advocate for, or promote policies and practices related to their work.

In its next stage of development, the initiative could benefit from incorporating nongovernmental actors into the discussion. These groups could serve a threefold purpose: to report emergent drug problems they observe in their work, to assist with the identification and implementation of intervention strategies, and to offer direction for potential policy strategies to improve health and social outcomes.

b. Legislative actors

Legislative actors could also prove important for furthering the work of the initiative. As elected representatives for the people of their respective districts, they would benefit from learning about findings in the data and about problems of drug use in general. In addition, they could help develop and support the passage of legislation to improve systems, policies, and interventions addressing the health and social problems related to problem drug use in the jurisdiction.

VI. IMPLEMENTATION CHECKLIST

and their components. Local champion(s) to initiate the process ____ Foundational discussions with the local public health agency Foundational discussions with the local law enforcement agency Mayoral or county executive prepared to establish the initiative ____ Identify and engage other public health actors for participation ____ Identify and engage other public safety actors for participation ____ Identify and invite relevant state and federal agencies for participation Prepare an agency home for RxStat data analysis and project management ____ Identify datasets to initiate RxStat and ensure data use agreements are in place _____ Enumerate data analyst staffing needs and unmet cost, if any ____ Identify potential funding sources for unmet staffing costs ____ Develop and agree upon responsive meeting structure and frequency Consider which drugs will be included ____ Consider how and to whom findings will be disseminated

Are you ready to implement an RxStat initiative in your jurisdiction? Review the key elements

SECTION TWO - DATASETS

OVERVIEW

Data is the core focus and content of RxStat. It is the principal work of the initiative: sharing, preparation, analysis, and presentation of drug-related indicators.

Most of the datasets included in RxStat are generated for administrative purposes by the government agencies who own them. The fact that data are not produced for the specific or sole purpose of tracking and monitoring patterns associated with prescription opioid or other drug misuse has important implications for the initiative. The work of RxStat involves considerable preparation of the datasets before any analysis is possible. In some cases, this process is quite extensive and time intensive. This section of the manual is designed to assist analysts working with these datasets to isolate and present drug-related information from standard administrative datasets.

RxStat's reliance on administrative datasets permits its replication in other jurisdictions, because these data are standardized. Each of the datasets included in RxStat is produced in a similar format at the county or state level throughout the country. This section is structured to provide suggestions and direction for accessing similar datasets in other jurisdictions and for anticipating issues involved in this process.

In the following pages, each RxStat dataset is presented and described. The sources are presented in a hierarchical fashion to reflect the relative importance of each drug-related indicator in a public health framework. The mortality dataset is discussed first, followed by datasets assessing morbidity, and completed with datasets reflecting different aspects of drug use prevalence (i.e., treatment admissions, jail-based health intakes, arraignments, etc.).

The information is presented in a table format and includes considerations for working with each dataset, including: data ownership, access, drugs included, how content is produced, the data request for RxStat, potential lag-time in the data, caveats regarding the particular dataset, data preparation, and the analysis plan for RxStat. Where possible, case selection code and definitions are also provided to assist analysts working directly with these data. Administrative datasets managed by public health agencies are presented first, followed by administrative datasets managed by public safety agencies. The availability and utility of survey data for incorporation into RxStat is briefly discussed in the final chapter of this section.

I. PUBLIC HEALTH ADMINISTRATIVE DATASETS

a. Accidental overdose deaths

NAME	Unintentional (accidental) drug poisoning (overdose) deaths.
AGENCY OWNER	Health department vital statistics office and local medical examiner's office.
ACCESS	Vital statistics records are maintained by the state health department, which receives case reports of overdose deaths from the county medical examiner's or coroner's offices. In smaller jurisdictions, it may be easier to go directly to the medical examiner's or coroner's offices to select the case files of interest and gather information. Due to the higher volume of cases, larger jurisdictions should initiate casefinding with the vital statistics office.
DRUGS INCLUDED	All poisoning deaths in the jurisdiction.
HOW CONTENT IS PRODUCED	Premature deaths or those of unspecified or unnatural cause are investigated by the jurisdiction medical examiner's or coroner's office, including toxicology analyses, the setting of death, and any related information which can be collected through investigation. Based on findings, the medical examiner or coroner assigns the cause and manner of death, and files a case report with the office of vital statistics in the state health department. Here, the case is coded by a nosologist, and a final case record is filed with the vital statistics office.
DATA REQUEST FOR RXSTAT	From the vital statistics office, request all cases with drug-related cause of mortality. See Case Selection Code section below for detailed definition using ICD-10 codes and a case selection protocol. Alternately, in a smaller jurisdiction, request all unintentional or accidental cases from the medical examiner's or coroner's office.
POTENTIAL LAG-TIME	Minimum 4-6 weeks due to toxicology testing and confirmation, and maximum 1.5 years, as vital statistics reports are generally published annually.

DATA NOTES AND CAVEATS	 a. The protocol for case selection described here was developed in NYC and provides an exhaustive, specific approach for confirming the identification of all possible unintentional drug poisoning cases, as labeled. Other jurisdictions have adopted different approaches, including reporting on all poisoning cases, regardless of intent, and reporting specific drug involvement in cases based upon vital statistics record reports alone, rather than from toxicology reports examined in case file review. b. In NYC, specific standards have been established for labeling information abstracted from toxicology reports during the case file review. All cases with "morphine" should list "heroin" as a case-involved drug, and all cases with "ethylbenzoylecognine" should list both "cocaine" and "alcohol" as case-involved drugs. Moreover, wherever "alcohol" is found in a drug-involved case, it should be reported and listed as a drug in that case.
DATA DDEDADATION	From the final set of cases selected, abstract the following information
DATA PREPARATION	for each case: decedent sex, age at death, race/ethnicity, zip code of
	residence, zip code of death, setting of death, drugs involved.
ANALYSIS PLAN FOR	RxStat indicators:
RXSTAT	Age, sex, race/ethnicity distribution by neighborhood of residence,
	by drug type involved, by drug type combinations involved.
	Neighborhood of residence by drug type involved, by drug type combinations involved.

Case selection code

Definition: Unintentional (or accidental) drug poisoning deaths -Using vital statistics records*

*Note: Using multiple cause cases, in addition to underlying cause cases, provides the most comprehensive approach for using vital statistics records to identify unintentional drug poisoning deaths. It is reasonable to restrict this analysis to underlying cause cases only, thus eliminating step 5 below.

- 1. Select all poisoning cases for the period of interest.
 - a. Select the following codes, both underlying and multiple cause (X40-X49; X60-X69; X85-X90; Y10-Y19; U01{.6-.7}; F11-F16; F18-F19; R99)
- 2. Restrict "manner" to accident.
- 3. Restrict age of decedent to be 15-84 years.
- 4. Break out cases that have underlying cause of X40-X44, F11-F16, F18-F19 (excluding F codes where the third digit is .2 or .6), R99.

- 5. Using file of cases that do not have X40-X44, F11-F16, F18-F19 (excluding F codes where the third digit is .2 or .6), R99 as an underlying code.
 - Break out those cases that have X40-X44, R99 in the multiple cause file with any a. underlying code.
 - Review cases that have an X40-X44, R99 in the multiple cause field, with any b. other underlying code. These cases should be reviewed manually by reviewing the literal cause of death in both Part 1 and Part 2. Cases should be excluded for the following reasons:
 - Drug is mentioned in Part 2 of the death certificate only i.
 - ii. Death is due to a non-drug poisoning such as carbon monoxide
 - Death is due to salicylate or acetaminophen poisoning iii.
 - Record not confirmed at the OCME iv.
 - Death is due to a physical cause such as: V.
 - Drowning
 - Blunt force trauma
 - Asphyxia
 - Hypothermia/Hyperthermia
- 6. The final case file should include all cases with an underlying cause of X40-X44, F11-F16, F18-F19 (excluding F codes where the third digit is .2 or .6), R99 and any cases that were found and kept in step 5) above.

b. Hospitalizations with drug-related diagnoses

NAME	SPARCS (Statewide Planning And Research Cooperative System). See data notes below for further information.
AGENCY OWNER	State Department of Health (SDOH) or state licensing authority for healthcare facilities.
ACCESS	From SDOH, through formal arrangement, e.g., IRB, data use agreement.
DRUGS INCLUDED	All ICD-9 codes for any drug-related discharge (includes drug-specific codes).
HOW CONTENT IS PRODUCED	All state-licensed hospital and ambulatory care clinic facilities report patient discharge data to the licensing authority, e.g., SDOH. Each discharge is reported as a unique record; patients can have multiple records, if they have multiple discharges within a given time period. Discharge records include diagnostic codes (ICD-9) for principal, secondary, and injury diagnoses.
DATA REQUEST FOR RXSTAT	RxStat requests all unique discharge records generated by licensed healthcare facilities within the jurisdiction during a period of interest (usually by calendar year), for all drug-related diagnoses, excluding injury diagnoses (E-codes) of suicide, homicide, or undetermined intent. Discharge records are anonymized but assigned unique identifiers for each patient. Variables in the discharge record include: patient unique identifier, gender, race/ethnicity, age at time of admission, and zip code of residence; healthcare facility location; if ICD-9 diagnosis in case selection list, then included in definition for any drug-related diagnosis (for detail, see Case Selection Code section below).
POTENTIAL LAG-TIME	One year, due to reporting lags from facilities (up to three months) and subsequent data-cleaning at SDOH.
DATA NOTES AND CAVEATS	 a. In other states, this dataset is known by different names, including State Emergency Department Databases, State Inpatient Databases. b. This dataset excludes federally-managed healthcare facilities operating in the state, e.g., Veterans Administration facilities. c. The Healthcare Cost and Utilization Project (HCUP) provides access to health statistics and information on hospital inpatient and emergency department utilization.

DATA PREPARATION	Use patient zip code of residence to categorize records by
	neighborhood, borough, state, and other.
	Define counts of unique patients by first hospitalization in the
	period of interest.
	Aggregate frequency and distribution of records, N (%).
	Calculate age-adjusted rates: (i) intercensal jurisdiction population
	estimates as denominators for the year of interest, (ii) age-adjust to
	US standard census 2000 weights.
ANALYSIS PLAN FOR	RxStat indicators:
RXSTAT	Number of hospitalizations overall and by drug type.
	Number of patients hospitalized by demographics (gender, race/
	ethnicity, age, borough of residence/hospital, neighborhood poverty
	level, UHF42).
	Diagnoses:
	Principal, secondary
	Drug psychoses (292.x), dependence (304.x), abuse (305.x)
	• Poisoning
	Co-morbidities based on HCUP diagnostic groupings
	Procedures.
	Average length of stay.

Case selection code

Definition: Any drug-related discharge -

```
if diagnosis in ('292.xx','304.xx','965.xx','967.xx','969.xx','970.xx','305.2x','305.3x','305.4x',
'305.5x','305.6x','305.7x','305.8x','305.9x','357.6','648.3x','655.5x','779.5',
'968.0','968.5',760.72','760.73','760.75','970.81','E850.x','E851','E852.x',
'E853.x','E854.x','E855.1','E855.2','E935.0','E935.1','E935.2','E950.0',
'E950.1','E950.2','E950.3','E950.4','E962.0','E980.0','E980.1','E980.2',
'E980.3','E980.4')
       then ICD-9='Any drug-related diagnosis';
```

Definition: Opioid-related discharge -

```
if diagnosis in
('304.0x', '305.5x', '304.7x', '965.0x', 'E850.0', 'E850.1', 'E850.2', 'E935.0', 'E935.1', 'E935.2')
       then ICD-9='Any opioid related diagnosis';
```

c. Poison Control Center calls

NAME	Poison Control Center calls.
AGENCY OWNER	Poison Control Center (PCC) for jurisdiction, region, or state.
ACCESS	From PCC, direct system access via electronic portal through formal arrangement, i.e., data use agreement.
DRUGS INCLUDED	All controlled substance-related calls.
HOW CONTENT IS PRODUCED	Calls are received by PCC from a variety of sources, most frequently from clinicians in health care facilities. Information is logged and completed in a centralized call database by PCC staff in near real-time, per shift, as the reason for the call is handled.
DATA REQUEST FOR RXSTAT	RxStat has direct, real-time system access via electronic portal to all variables in the PCC database, including categories detailing patient information, substance in question, treatment information, outcome information, and caller information.
POTENTIAL LAG-TIME	Real-time, within 24 hours of PCC receipt of the call.
DATA NOTES AND CAVEATS	 a. Due to low counts for other controlled substance-related calls in NYC, only opioid analgesic-related calls are presented for inclusion in RxStat. b. Patient zip code of residence is provided in only 15% of NYC call records; analysis is not possible for geographic distribution of patients' residence.
DATA PREPARATION	Patient information includes: call intake date, sex, age, zip code. Substance in question includes: substance category, substance description, caller verbatim, exposure type, exposure site (ingestion, other route, unknown route), acute or chronic. Treatment information includes: management, disposition (if treated in health care facility), initial health care facility, final health care facility. Outcome information includes: medical outcome, estimated effects duration. Caller information includes: caller relationship, caller county, caller state, caller zip code.
ANALYSIS PLAN FOR RXSTAT	RxStat indicators: Volume (N) of opioid analgesic-related calls received per calendar quarter, in comparison with volume (N) received in previous year same calendar quarter.

d. Emergency department admissions for suspected overdose events

NAME	Emergency Department (ED) syndromic data.
AGENCY OWNER	Hospital emergency departments (ED), who may upload to local health departments in larger cities for analysis purposes (see data notes below).
ACCESS	Internal database at city health department, direct system access via electronic portal through formal arrangement, such as a data use agreement.
DRUGS INCLUDED	All ED admissions noting overdose-related chief complaints or diagnoses.
HOW CONTENT IS PRODUCED	ED admissions are recorded by ED staff in real-time at the point of service in the ED electronic health record. Each record includes text describing the patient's chief complaint, sometimes supplemented or substituted with an ICD-9 diagnosis code. (In NYC, ED admission records are uploaded to the city health department via electronic portal every 12 hours.)
DATA REQUEST FOR RXSTAT	RxStat has direct, real-time system access via electronic portal to all variables in the ED syndromic database, including date of visit, time of visit, chief complaint, hospital, patient sex, patient zip code of residence, patient age, mode of arrival, and disposition. See Case Selection Code section below for coding instructions to identify all chief complaints defined as "overdose."
POTENTIAL LAG-TIME	Real-time, within 24 hours of ED visit.
DATA NOTES AND CAVEATS	 a. Real-time uploads from EDs to local health departments are usually arranged to conduct public health surveillance of communicable disease outbreaks and suspected bioterrorism events. Tracking suspected drug overdose events represents a novel use of syndromic data. b. If the jurisdiction is small or the local health department does not receive hospital ED uploads, alternately, RxStat analysts could arrange daily reviews of local ED data with ED or hospital leadership.
DATA PREPARATION	Data are analyzed by date, ED, patient zip code of residence, neighborhood of residence, and neighborhood of hospital. Statistical tests are performed to identify any increase above what would be expected (level of significance, 5%). These analyses are used for internal purposes only.
ANALYSIS PLAN FOR RXSTAT	RxStat indicators: Volume of "overdose" cases per calendar quarter, in comparison with previous year same calendar quarter.

Definition: Overdose -

OD=Prxmatch("/OD|OD | O\.D\.|O\.D\. | O[[:punct:]]D|^OD|OVERDO|OVER DOSE|OVER D| DRUG O.|O. DOSE|EXTRA DOSE|OPVER DOSE|OVER.DO.E|TOO MUCH DRUG|TOO MANY DRUG |OUDOSE|D.O.D /", CC) >0;

```
**OD Exclude;
```

If OD GE 1 Then

Exclude1=Prxmatch("/PERIOD|LOOD|BODY|CODE|ODONTAL|GOD|EPISOD|NODULE| TODAY|MODERATE|PRODUCTIVE|DISLODGED|ODOR|C[[:punct:]]O D|HEMODIALYSIS|PROD| NODES|SODIUM|O D/", CC) >0;

Else Exclude1=.;

If OD GE 1 AND Exclude1=0 Then

Exclude2=Prxmatch("/ODOUR|POD|EXTRNOD|BOOD|DISCHARGE|OPPOSITIONAL|NOD |ROD|BLLOD|BLOD|PARANIOD|TOD|ODD BEHAVIOR|PROSTATE|THYRIOD|SUGAR|BOD |STERIOD|TA[LG][LG]IA|ALGIA|.OOD|HEM[MO]|FIBRIOD|ODON/", CC) >0;

Else Exclude2=.;

```
If Exclude1 > 0 Then Exclude=1;
Else if Exclude2 > 0 Then Exclude=1;
Else Exclude=.;
```

If OD > 0 And Exclude NE 1 Then Overdose=1; Else Overdose=0;

Drop OD Exclude Exclude1 Exclude2;

e. Ambulance calls for suspected overdose events

NAME	Emergency Medical Services (EMS) ambulance calls.
AGENCY OWNER	Fire department or first responder agency responsible for oversight of all EMS services in the jurisdiction.
ACCESS	Data prepared for RxStat by first responder agency owner.
DRUGS INCLUDED	All ambulance calls responding to suspected drug overdose incidents.
HOW CONTENT IS PRODUCED	Information on EMS calls is recorded electronically for all agencymanaged EMS calls. Each call includes zip code of dispatch and clinical indicators such as vital signs and prior medical history.
DATA REQUEST FOR RXSTAT	All calls where naloxone was administered.
POTENTIAL LAG-TIME	EMS data is collected in real-time. For the purposes of RxStat, it is prepared and provided by the agency owner on a monthly basis.
DATA NOTES AND CAVEATS	Some cases are not overdoses; naloxone was administered as a precautionary measure, but it was subsequently determined the case was not an overdose.
DATA PREPARATION	Clinical data from the call is examined to remove calls that meet exclusion criteria (in development).
ANALYSIS PLAN FOR RXSTAT	Spatial distribution of probable non-fatal overdoses in comparison with the spatial distribution of fatal overdoses.

f. Substance use disorder treatment admissions

NAME	Substance use disorder treatment admissions dataset. See data
	notes and caveats for detail.
AGENCY OWNER	Single state agency (SSA) reporting to federal Substance Abuse and
	Mental Health Services Administration (SAMHSA).
ACCESS	From SSA, as data tables prepared by SSA for RxStat.
DRUGS INCLUDED	All substances, reported by drug class or specific drug type (where
	prevalence of specific drug use is dominant).
HOW CONTENT IS	All licensed programs report patient-level treatment admissions
PRODUCED	data to the SSA via electronic reporting system.
DATA REQUEST FOR	RxStat receives data tables of aggregated data, including:
RXSTAT	participant demographics and socio-economic status; self-reported
	drug use (type, frequency, route of administration); referral source
	and detail.
POTENTIAL LAG-TIME	Estimated lag time of 6 months after the treatment event.
	Annual reports are available from SAMHSA TEDS with a lag-time of
	one calendar year.
DATA NOTES AND	a. SSA are required to report all treatment admissions data to
CAVEATS	SAMHSA on a routine basis. SAMHSA compiles these data as the
	Treatment Episode Data Set (TEDS) and presents information
	by state, reporting aggregate characteristics of treatment
	admissions per calendar year. For details, see website: http://
	wwwdasis.samhsa.gov/webt/information.htm
DATA PREPARATION	Sort records to identify those for the jurisdiction of residence for
	the time period of interest. (In NYC, the jurisdiction level used for
	sorting and preparing this dataset is the county, or borough.)
ANALYSIS PLAN FOR	RxStat indicators:
RXSTAT	Opioid and opioid-type misuse admissions, overall (N,%), by
	borough, by age, by route of administration, by referral source.
	Other drug class and type misuse admissions occurring with
	considerable frequency (N, %), by borough, by age, by route of
	administration, by referral source.

g. Jail health services intakes

NAME	Jail health services intake dataset.
AGENCY OWNER	Local health department or provider contracted to deliver healthcare services.
ACCESS	From provider, direct system access via electronic portal to electronic health record, arranged by data use agreement.
DRUGS INCLUDED	All drug use self-reported by prisoners at intake, and identified in prisoner urine drug screening at intake.
HOW CONTENT IS PRODUCED	Within 24 hours of admission to the jail, new prisoners undergo a full physical and mental health examination. The jail healthcare provider uses an electronic health record to manage patient information.
DATA REQUEST FOR RXSTAT	Via electronic portal, RxStat has access to specific patient-level variables in the electronic health record, including: gender, race, ethnicity, zip code of residence, age on intake, education level; self-reported drug use (type, frequency, quantity); self-reported mental health history; urine drug screen results, all drugs identified.
POTENTIAL LAG-TIME	Lag-time is dependent on whether there is an electronic health record system in place. With an electronic health record system, data is available in realtime via the electronic portal.
DATA NOTES AND CAVEATS	 a. All jurisdictions are required to provide adequate medical care to prisoners. b. In larger jurisdictions, the local health department may deliver or oversee healthcare services in the jail, but in most jurisdictions, care is delivered via agreement with a local healthcare provider.
DATA PREPARATION	Count of new admissions during a time period of interest with reported or identified drug use, by drug type and demographics. Assign zip code of residence to neighborhood and borough.
ANALYSIS PLAN FOR RXSTAT	RxStat indicators: Opioid misuse among new admissions, overall (N, %), by neighborhood and borough, by age. Other drug misuse among new admissions (N, %), by drug type.

h. Dispensed prescriptions for controlled substances

NAME	Prescription Monitoring Program (PMP) or Prescription Drug Monitoring Program (PDMP).
AGENCY OWNER	State agency authorized by law to manage the program.
ACCESS	Direct electronic access, negotiated through formal arrangement with state agency, such as data use agreement.
DRUGS INCLUDED	All controlled substances prescribed for medical use in that state.
HOW CONTENT IS PRODUCED	Standards and methods vary somewhat from state to state, and are established in legislation. In all states with PMP, pharmacists filling a controlled substance prescription are required to submit related patient and drug information to the PMP. In addition, in some of these states, physicians prescribing a controlled substance must also submit related patient and drug information to the PMP office. The PMP office maintains these data as case records of each prescription event. A new record is produced for each prescription; patients can have multiple records.
DATA REQUEST FOR RXSTAT	From the PMP office, direct system access is provided for patients, providers, and pharmacies with a NYC zip code. The dataset includes four levels of data: prescription, patient, prescriber, and pharmacy.
POTENTIAL LAG-TIME	Lag-time is dependent on the PMP reporting system in place in the state. Some PMP offices maintain an on-line, real-time, state-wide electronic reporting system for providers, which should ensure complete data within one week (maximum) of the prescription event, if RxStat negotiates an agreement for direct access to the system. Many PMP offices maintain an internal tracking system, receiving, cleaning, and entering data from providers on a monthly basis, with an allowable lag-time of up to two weeks following the close of the reporting month. For datasets from these states, lag-time for RxStat analysis could extend up to three months, given time for data cleaning and report preparation within the PMP office.
DATA NOTES AND CAVEATS	Some states have not implemented a PMP. For a recent list and map of the status of states' PMP programs, please see: http://www.namsdl.org/library/1E4808C8-1372-636C-DD0293F829471A7E

1. Methods for data cleaning: DATA PREPARATION Location (residence, prescriber location, pharmacy i) location) Use 3 digit zip code to create borough, state, and other. Report borough level information. For patient and prescriber calculate the most frequent location for the person in the period of interest. ii) Patient age Age is at prescription refill. Calculate the average age in the period of interest to obtain patient age in the period of interest. Reassign "oxymorphone" per detail provided in Case iii) Selection Code section below. Apply short-acting and long-acting classifications iv) provided in Case Selection Code section below. Apply "Schedule II" definition, provided in Case v) Selection Code section below. Apply exclusions, provided in Case Selection Code vi) section below. 2. Calculate age-adjusted rates Use population estimates as denominators for the year of interest. Age-adjust to US Standard Census 2000 weights Drug types include: Codeine, Fentanyl, Hydrocodone, ANALYSIS PLAN FOR Hydromorphone, Meperidine, Methadone, Oxycodone, **RXSTAT** Oxymorphone, and Pentazocine. **RxStat indicators:** Number of prescriptions filled overall and by type • Number of patients filling prescriptions by demographics (age, gender, residence) Number of prescribers Number of pharmacies Median day supply of prescriptions Morphine equivalent dose (MED) of prescriptions Number and rate of high dose (morphine equivalent dose ≥ 100) prescriptions filled

Definition: Oxymorphone -

```
if ndc number in ('16590060930,"16590060960,"16590060990,"16590074730,"
16590074756; 16590074760; 16590074790; 16590076730; 16590076756;
16590076760',16590076790',21695094860',21695094960',60760061760',
63481052270',63481052275',63481055370',63481055375',63481057170',
63481057175',63481061270',63481061370',63481061770',63481061775',
63481062410','63481067470','63481067475','63481069370','63481069375','
63481090770',63481090775',63629417301',63629417302',63629417303',
63629417304;63629417401;63629417402;63629417403;63629417701;
63629417702','63629417703') then ndc_acronym='OXYM';
```

Definition: Short-acting and Long-acting drug classifications -

- Merging by NDC number, the NDC file available from CDC Injury Center (see XXX)
- For any prescription with missing short acting or long acting classification, assign according to drug type for drugs that are only short acting in form or long acting in form.
- Apply MED calculations
- Cannot calculate MED with prescriptions missing information on strength, quantity dispensed, day supply, or Morphine Milligram Equivalent conversion factor.
- Check data for any missing information and apply formula to those without missing information.
- Exclude missing day supply, day supply = 999.
- Formula: dailydose = (strength*quantity dispensed)/days supply;
- MED = dailydose*MME CONVERSION FACTOR

Definition: Schedule II controlled substances -

('FENT', 'HYDM', 'MEPE', 'METD', 'MORP', 'OXYC', 'HYDC', 'OXYM')

Exclusions -

- Exclude institutions: dea busncode ne 'B'
- Exclude veterinarians: dea_profcode not in ('74', '75') and lic_specode not='500'
- Exclude missing patient number as these patients cannot be uniquely identified
- Exclude missing prescriber number as these providers cannot be uniquely identified

II. PUBLIC SAFETY ADMINISTRATIVE DATASETS

a. Pharmacy orders for prescription opioid medication stock

NAME	Automation of Reports and Consolidated Orders Systems (ARCOS).
AGENCY OWNER	Drug Enforcement Administration (DEA).
ACCESS	A law enforcement agency must make the request to the DEA for ARCOS data. In NYC, NY/NJ HIDTA obtained approval from DEA headquarters via a request for a data report submitted by the local DEA office (which participates in RxStat).
DRUGS INCLUDED	All Schedules I and II materials and Schedule III narcotic and gamma-hydroxybutyric acid (GHB) materials.
HOW CONTENT IS PRODUCED	Reports are filed to DEA at three levels: (1) by manufacturers at the point of a logged order, (2) by a regional distributor to report what is in inventory and what is being ordered, and (3) by a local pharmacy to report what is in inventory and what is being ordered. Report to ARCOS is generated at the point of transaction, and reflects orders placed and inventory in stock for each drug (by NDC# and dosage units).
DATA REQUEST FOR RXSTAT	RxStat receives data from DEA on a calendar quarterly basis. Data reports orders only from pharmacies in the jurisdiction. RxStat does not receive data from DEA on what stock is in inventory at local pharmacies. Data is provided on all Schedule II and III controlled substances ordered by pharmacies at the zip code level. The variables included are: NDC number, NDC trade name, drug type, package size, total dosage units, and grams of controlled substance.
POTENTIAL LAG-TIME	Minimum one calendar quarter lag, up to two calendar quarters lag.
DATA NOTES AND CAVEATS	 a. Law enforcement may be able to obtain access to examine specific pharmacies with consistent high-volume orders for unexplained suspicious activity. b. RxStat could also request inventory reports alongside order reports, to develop a fuller picture for local availability of controlled substances in pharmacies.

DATA PREPARATION	All data is anonymized, stripped of identifying name or location
	characteristics other than zip code.
	Data is prepared as follows:
	Merge ARCOS file with the NDC product codes, NDC package
	codes, and CDC MME conversion worksheet.
	Identify any NDC codes not in the files above and manually add in
	the missing data.
	Create a master strength field for analysis.
	Create a pill variable to exclude all liquids, powders, suppositories,
	patches, sprays, solutions, etc.
	Using the NDC codes and CDC files, categorize all opioid analgesics
	into specific drug types (morphine, hydrocodone, oxycodone, etc.).
	Calculate the morphine milligram equivalent for each type of
	opioid analgesic.
	Create a borough variable from pharmacy zip code.
ANALYSIS PLAN FOR	Drug types include: All Schedule II and III substances, including:
RXSTAT	Codeine, Fentanyl, Hydrocodone, Hydromorphone, Meperidine,
	Methadone, Oxycodone, Oxymorphone, and Pentazocine.
	RxStat indicators:
	# pills per drug type by borough of pharmacy, per quarter.

b. Drug-related prosecutions

NAME	Drug-related prosecutions.			
AGENCY OWNER	District Attorney's (DA) Office.			
ACCESS	Gained through DA participation.			
DRUGS INCLUDED	All prosecutions for narcotic drugs and controlled substances are included. The data captured is based upon prosecution charge, not arrest charge. Of note, in New York State, marijuana-related arrests are classified under a different statute than controlled substances and narcotic drugs. This marijuana statue is not selected during data compilation, but marijuana is included in the data capture if it is present in a case alongside a controlled substance or narcotic drug.			
HOW CONTENT IS PRODUCED	Information on a DA Office's system serves as the dataset for analysis, and includes both information the DA Office receives from the Police Department and information the DA Office produces. The "complaint language" is written by an Assistant District Attorney assigned to the case in the intake bureau, and is included in a legal document where the ADA sets forth the grounds for the criminal charges. This "complaint language" is used to capture and identify drug type(s) involved in a specific prosecution.			
DATA REQUEST FOR RXSTAT	RxStat receives data from the DA Offices as it is produced and prepared for monthly working group meetings. Data is organized per prosecutions by the DA Office for narcotic drugs and controlled substances (not including marijuana unless it is present in a prosecution involving narcotic drugs and/or controlled substances). Data elements per prosecution include: (1) demographics - defendant's age, gender, race, zip code of residence, residence precinct; (2) location - arresting precinct, address of arrest; (3) charges – top screening drug charge, top screening sale charge, top screening possession charge; (4) drugs involved.			
POTENTIAL LAG-TIME	Up to one month.			

DATA NOTES AND **CAVEATS**

- a. Reflects the practice and approach of prosecutors' offices in New York City, which may differ considerably from other iurisdictions.
- b. Includes only cases arraigned on narcotic drugs and controlled substances charges; does not include arrests where these charges were subsequently dropped.
- c. The data includes number of prosecutions, and number of instances of a drug. Oftentimes cases involve more than one drug, as such the "instances" total for a given time period will far outnumber the "prosecutions".

DATA PREPARATION

SQL code is used to draw information from the DA Office's system. The main functions of the code are to isolate the drug related prosecutions out of total prosecutions (and within a certain time frame), pull relevant information about the case (ie, about the defendant, charges, and location of arrest), and indicate which drug(s) were involved. Drug related prosecutions are isolated by using the specific penal charges for narcotic drugs and controlled substances. To identify which drugs are involved, the complaint language is searched for key drug terms, including common misspellings of these terms.

Records (prosecutions) are then labeled as including or absent the identified drug type(s). Code output is transferred to a relational table (e.g., Excel). Records which have not been classified with a drug type through this process are manually coded by individually looking up the case on the DA Office's system and attempting to ascertain the drugs involved. If new misspellings for a particular narcotic drug or controlled substance are thereby discovered these are recorded and utilized in future searches to reduce the need for hand recoding. The cases are only hand recoded if no drug is classified, so there is a margin of error as in a case where there are controlled substances or narcotic drugs that are misspelled but not with a known misspelling and other controlled substances or narcotic drugs are also present and spelled correctly. In such cases, the DA Office will not know to hand recode those cases and instances of drugs will be missed.

For sending the data out of the DA's office, records are anonymized and de-identified, by removing docket information, screening date and outcome, bureau of case, case status, sentence type, individual identifiers of defendant(e.g., name, arrest ID, date of birth, defendant address), and the text of the complaint language.

ANALYSIS PLAN FOR **RXSTAT**

RxStat indicators:

Narcotic drug and controlled substance prosecutions by drug type, as a proportion of all narcotic drug and controlled substance prosecutions, during the period of interest by borough. If the prosecutions data is displayed visually, one must take caution to specify if the data displayed is by prosecution or by instance. This is due to the fact that many cases involve more than one drug type hence the instances will outnumber the number of prosecutions. Most commonly, RxStat utilizes the graphs or charts that reflect the number of instances of each drug type out of total number of incidences of all drugs.

Additionally, (where relevant) prosecutions by age, neighborhood, felonies versus misdemeanors, location of residence as compared to location of arrest, etc. can be analyzed.

Case selection code varies by prosecutor's office.

c. Pharmacy/clinic/doctor's office burglaries and robberies

NAME	Burglaries and robberies at pharmacies and clinics/doctor's offices where the intent is to obtain controlled prescription drugs.				
AGENCY OWNER	Police department (PD).				
ACCESS	Provided through PD participation in RxStat.				
DRUGS INCLUDED	Any controlled substance reported as stolen or missing as a result of the robbery or burglary. See Data notes below.				
HOW CONTENT IS PRODUCED	Any reported burglary or robbery of a pharmacy or clinic or doctor's office location (as recorded by PD).				
DATA REQUEST FOR RXSTAT	RxStat receives data from PD as it is produced and prepared for monthly work group meetings. Data is organized per event. Data elements per event include: (1) date; (2) type of location – pharmacy or clinic/doctor's office; (3) geographic location; (4) mode of entry; (5) drugs – substances taken (types, strength); # pills taken (if available); (6) arrest made.				
POTENTIAL LAG-TIME	Up to one month.				
DATA NOTES AND CAVEATS	 a. Definitions – "burglary" represents entry to premises when no one is there, and "robbery" represents on-premises demand for medication from an employee. b. Definitions (New York City) – "attempted burglary" represents an attempt to enter premises without success. If a perpetrator successfully enters the premises, even if not successful in obtaining controlled prescription drugs, the event is not indicated as attempted. c. In the events where nothing was stolen, it is presumed that the intent was to access controlled substance medications (and thus included in the counts), unless the intent was clearly to obtain other items such as cash or cigarettes. 				
DATA PREPARATION	Data are quantified and detailed by PD.				
ANALYSIS PLAN FOR RXSTAT	RxStat indicators: Number of burglaries and robberies of pharmacies and clinics/ doctor's offices in each county during the period of interest. Number of pills taken from burglaries and robberies during specific time period and location, reported by drug type (if available).				

d. Loss or theft of controlled substance medications

NAME	DEA-106 loss/theft report.				
AGENCY OWNER	Drug Enforcement Administration (DEA).				
ACCESS	A law enforcement agency must make the request to the DEA for DEA-106 data. In NYC, NY/NJ HIDTA requested the data report from the local DEA office (which participates in RxStat).				
DRUGS INCLUDED	Any prescribed medication defined as a controlled substance.				
HOW CONTENT IS PRODUCED	Report is filed to DEA by any entity with a DEA #, including pharmacy, distributor, and manufacturer, within 24 hours of the time of an event involving the loss or theft of controlled prescription medication.				
DATA REQUEST FOR RXSTAT	RxStat receives data from DEA on a calendar quarterly basis for losses reported by pharmacies, manufacturers, or distributors. Data reports on location of pharmacy, manufacturer, or distributor, drug type, medication dosage, and quantity missing.				
POTENTIAL LAG-TIME	Up to one month.				
DATA NOTES AND CAVEATS	 Reports on losses incurred which are categorized as: armed robbery, customer theft, employee pilferage, lost in transit, night break-in, or other. 				
DATA PREPARATION	N/A				
ANALYSIS PLAN FOR RXSTAT	Drug types are any controlled substance, and include: Codeine, Fentanyl, Hydrocodone, Hydromorphone, Meperidine, Methadone, Oxycodone, Oxymorphone, and Pentazocine.				
	RxStat indicators: Number of incidents by incident type, by county. Number of pills by drug type or incident type, by county.				

e. Medicaid coverage of local residents for prescribed controlled substance medications

NAME	Medicaid-covered prescriptions to residents for controlled substance medications.				
AGENCY OWNER	Local department of social services (DSS) or human services.				
ACCESS	Provided by local DSS office participating in RxStat.				
DRUGS INCLUDED	Any prescribed medication defined as a controlled substance.				
HOW CONTENT IS PRODUCED	Report is produced by DSS, based on prescriptions covered by Medicaid to local residents for controlled substance medications.				
DATA REQUEST FOR RXSTAT	 RxStat receives data produced and prepared by DSS on a quarterly basis. Data is presented at three levels: Recipients – per zip code, NDC # and name, average days duration prescription, average recipient age, county, # transactions, # unique recipients, total dosage units per NDC #, average number of refills. Pharmacy providers – per zip code, NDC # and name, total dosage units, average days supply, average # refills, average recipient age, county, # transactions, # unique pharmacies. Clinician prescribers – per zip code, NDC # and name, total dosage units, average days supply, average # refills, average recipient age, county, # transactions, # unique prescribers. 				
POTENTIAL LAG-TIME	Up to one calendar quarter, based on Medicaid billing cycles and subsequent data cleaning needs.				
DATA NOTES AND CAVEATS	 Captures information on prescriptions filled only. Captures information on prescriptions to Medicaid beneficiaries and which were covered by Medicaid, requiring rate calculations that present this information as a proportion of the total number of Medicaid beneficiaries in that area (eg, per zip code). 				
DATA PREPARATION	Information is initially prepared by DSS in tables for each level of data, as described above. Group NDC # by drug type (eg, oxycodone) and calculate total dosage units, average number of refills, average duration of prescription – per zip code.				
ANALYSIS PLAN FOR RXSTAT	RxStat indicators: Rate of drug type total dosage units per zip code Average # of refills, average duration of prescription, per zip code				

III. SURVEY DATA

a. Youth drug use behaviors

NAME	Youth Risk Behavior Surveillance System (YRBSS).				
AGENCY OWNER	Centers for Disease Control (CDC) via state health department.				
ACCESS	Through CDC online query system, or through specific reports produced by state health department. Information is available at: http://www.cdc.gov/HealthyYouth/yrbs/index.htm?s_cid=tw_cdc16				
DRUGS INCLUDED	Marijuana, cocaine, inhalants, heroin, methamphetamine, ecstasy, prescription pain medications (opioids), other prescription drugs (including benzodiazepines).				
HOW CONTENT IS PRODUCED	Survey is administered to a representative sample of anonymous public high school students in the state, in the classroom, on a biannual basis. Data is compiled and cleaned by state health department, and submitted to the CDC for analysis and reporting.				
DATA REQUEST FOR RXSTAT	Reports on drug type distribution by demographics and geography (where feasible).				
POTENTIAL LAG-TIME	Survey is administered biannually; data is available for analysis and reporting 6 months after the calendar year reporting.				
DATA NOTES AND CAVEATS	a. YRBS is a state-wide survey. As a result, data is not representative for regions of the state, only for the state as a whole.b. NYC is the only local jurisdiction administering its own YRBS; data is available by borough.				
DATA PREPARATION	N/A				
ANALYSIS PLAN FOR RXSTAT	For examples see: http://www.cdc.gov/HealthyYouth/yrbs/index. htm?s_cid=tw_cdc16				

b. Adult drug use behaviors

NAME	National Survey on Drug Use and Health (NSDUH).				
AGENCY OWNER	Substance Abuse and Mental Health Services Administration (SAMHSA).				
ACCESS	Through SAMHSA reports produced for state-level data, or individual queries for analyses of large municipalities. For further information see: http://www.samhsa.gov/data/NSDUH.aspx				
DRUGS INCLUDED	Marijuana, cocaine, heroin, hallucinogens, inhalants, psychotherapeutics (including sub-categories for pain relievers, tranquilizers, stimulants, sedatives).				
HOW CONTENT IS PRODUCED	Survey is administered to a representative sample of adults (age 12 years and older) in the state, in person and anonymously, using computer-assisted survey software to preserve the confidentiality of responses.				
DATA REQUEST FOR RXSTAT	Reports on drug type distribution by demographics.				
POTENTIAL LAG-TIME	Survey is administered annually; data reports are available up to one year after the calendar year reporting.				
DATA NOTES AND CAVEATS	 a. Annual NSDUH data is geographically representative at the state level only. b. For large municipalities, it may be possible to achieve sufficient power in the data at the local level by combining multiple years of data. 				
DATA PREPARATION	N/A				
ANALYSIS PLAN FOR RXSTAT	For examples see: http://www.samhsa.gov/data/NSDUH.aspx				

c. Arrestee drug use detection

NAME	Arrestee Drug Abuse Monitoring (ADAM) program.				
AGENCY OWNER	National Institute of Justice (NIJ).				
ACCESS	Through specific information query to NIJ or from report produced; see: http://www.whitehouse.gov/sites/default/files/ondcp/policy-and-research/adam_ii_2012_annual_rpt_final_final.pdf.				
DRUGS INCLUDED	Marijuana, cocaine, heroin and other opiates, methamphetamine, other drugs.				
HOW CONTENT IS PRODUCED	Survey is administered at selected courts in selected large cities during selected years, to all arrestees who are admitted to that court. Participation is voluntary and involves self-reported drug use data and urinalysis monitoring.				
DATA REQUEST FOR RXSTAT	Reports on drug type distribution by demographics.				
POTENTIAL LAG-TIME	Survey is administered annually; data is available for analysis and reporting 6 months after the calendar year reporting.				
DATA NOTES AND CAVEATS	a. This dataset is not used in RxStatb. In 2012, survey was administered in Atlanta, Chicago, Denver, New York, Sacramento, Washington D.C.				
DATA PREPARATION	N/A				
ANALYSIS PLAN FOR RXSTAT	N/A				

d. Emergency room admissions with drug mentions

NAME	Drug Abuse Warning Network (DAWN)*				
AGENCY OWNER	Substance Abuse and Mental Health Services Administration (SAMHSA).				
ACCESS	Through information queries to SAMHSA, and from reports produced by the program, see: http://www.samhsa.gov/data/DAWN.aspx				
DRUGS INCLUDED	Illicit drugs and prescription drugs.				
HOW CONTENT IS PRODUCED	General, non-federal, short-stay hospitals in 12 metropolitan areas were invited to participate. For those hospitals responding to the invitation, a trained reporter was stationed at the institution to conduct retrospective data collection of all emergency department (ED) medical records and note "drug mentions" related to drug abuse or misuse, via a standard abstraction protocol.				
DATA REQUEST FOR RXSTAT	Reports on drug type distribution by demographics.				
POTENTIAL LAG-TIME	Data abstraction and analysis is conducted annually; data is available for analysis and reporting one year after the calendar year reporting.				
DATA NOTES AND CAVEATS	a. This dataset is not used in RxStatb. *Last year of reporting was 2011. Program has since been discontinued				
DATA PREPARATION	N/A				
ANALYSIS PLAN FOR RXSTAT	N/A				